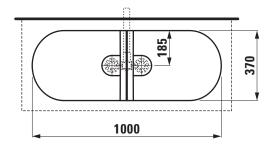
SET SONAR

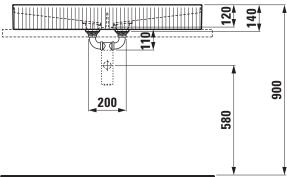
Double washbasin bowl with texture 81234.9

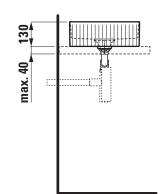


TECHNICAL DA	ATA		
Order no.	81234.9	Mounting acc. excl.	2 brackets for wall mounting, white,
Certified to	EN 31		order no. 89434.0
Dimensions	1000 x 370 mm		Design siphon with siphon cover DN 32
Basin capacity	per basin 4.9 litre		chrome, order no. 37498.0
Specification	with outside texture		Space saving siphon DN 32, order no. 89424.0
	Charge 112 - without tap holes, without overflow	Colours	see colour table
Weight	17,5kg	SPECIFICATION TEXT	
Accessories incl.	2x SaphirKeramik valve cover plate,	Double washbasin bowl with texture Laufen-SONAR, SaphirKeramik	
	order no. 89334.3	EN 31, dimensions 1000 x 370 mm	
Mounting acc. incl.	Charge 112 – 2x valve without overflow always	without tap holes, without overflow, valve without overflow always open,	
	open, order no. 89334.4	SaphirKeramik valve cover plate	
	Waste connection set LAUFEN,	Special feature: with outside texture, possibility of bracket fixation	
	order no. 89434.3	Further options / accessories: Surface refinement LCC (only white),	
	Fastening kit, order no. 89496.1	bathtubs	
		Order no. 81234.9	

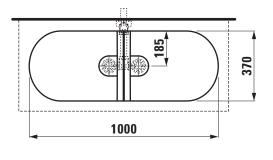
TECHNICAL DRAWINGS / S 1 : 20

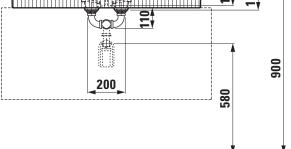


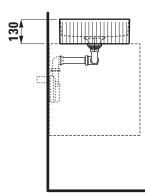




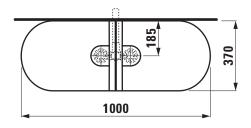
with design siphon DN32 LAUFEN 37498.0







only for space saving siphon DN32 LAUFEN 89424.0 in combination with vanity unit 40905.3



only for wall mounting in combination with brackets 89434.0

