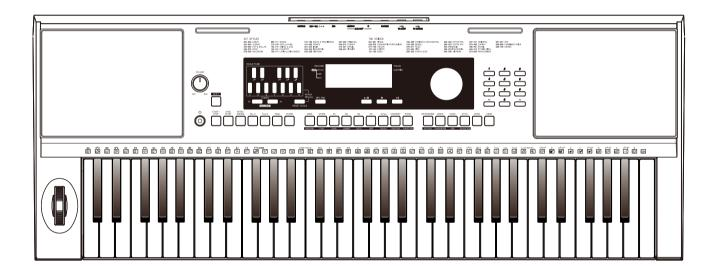


Owner's Manual



Before using this unit, carefully read "USING THE UNIT SAFELY" and "IMPORTANT NOTES" (the leaflet "USING THE UNIT SAFELY"). After reading, keep the document(s) where it will be available for immediate reference.

Copyright © 2017 ROLAND CORPORATION

Intellectual Property Right

- It is forbidden by law to make an audio recording, video recording, copy or revision of a third party's copyrighted work (musical work, video work, broadcast, live performance, or other work), whether in whole or in part, and distribute, sell, lease, perform, or broadcast it without the permission of the copyright owner.
- Do not use this product for purposes that could infringe on a copyright held by a third party. We assume no responsi bility whatsoever with regard to any infringements of third-party copyrights arising through your use of this product.
- The copyright of content in this product (the sound waveform data, style data, accompaniment patterns, phrase data, audio loops and image data) is reserved by Roland Corporation.
- Purchasers of this product are permitted to utilize said content (except song data such as Demo Songs) for the creating, performing, recording and distributing original musical works.
- Purchasers of this product are NOT permitted to extract said content in original or modified form, for the purpose of distributing recorded medium of said content or making them available on a computer network.
- Roland is an either registered trademark or trademark of Roland Corporation in the United States and/or other countries.
- Company names and product names appearing in this document are registered trademarks or trademarks of their respective owners.

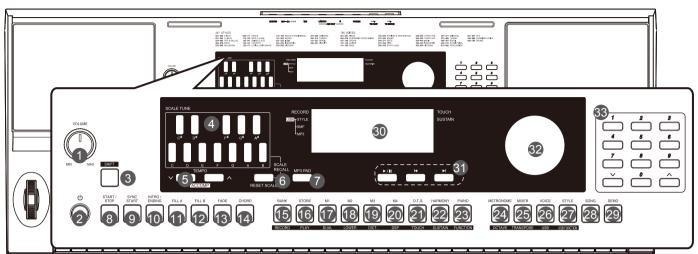
Contents

03

Panel & Display Description		Mixer	23
Front Panel			
Rear Panel	5	Effect Related Settings	
LCD Display	5	Octave	24
		Touch	24
Setup		Metronome	24
Power Supply	6	Sustain	
Setting a Music Rest		Pitch Bend	
		DSP	
Connections			
Connecting USB Flash Drive	7	Transpose	
		Harmony	25
Connecting a Computer			
Connecting a pair of Headphones		Register Memory	
Connecting an Audio Equipment		Registering the Panel Setting	26
Connecting a Microphone		Recalling the Registered Panel Settings	
Connecting a Footswitch	7	Selecting a Registration Bank	26
Power/Master Volume		One Touch Setting	26
Turn the Power On/ Off	8	One rouch setting	20
Adjust the Master Volume	8	Descend	
7.0,000		Record	
Playing Demo Songs	8	Prepare for Recording	27
Playing Voices	Ω	Start Recording	
		Stop Recording	27
Playing Styles		Playback Recording	
Playing Songs		Delete Recording	
Record	10	Delete Recording	20
		Playing the Demo Song	20
Playing Voices		Playing the Demo Song	20
Select a Voice	11		
Playing two voices simultaneously-DUAL	11	Piano Mode	28
Playing Different Voices with Both hands-LOWER			
Traying Director voices with Doth Hands Lovelt		Song	
Auto Accompaniment		Listening to the Songs	29
Auto Accompaniment	4.0	Song Control	
Play Auto Accompaniment (rhythm track only)	12	Gong Control	23
Play Auto Accompaniment(all tracks)		Ob and Distinuous	
Accompaniment Sections		Chord Dictionary	
Playing Different Accompaniment Sections		DICT 1 (Chord Learning Mode)	
Fade		DICT 2 (Chord Testing Mode)	30
Accompaniment Volume Control		Exit Chord Dictionary	30
Chord Fingering		, , , , , , , , , , , , , , , , , , , ,	
		Pedal Function	
Tempo	15	Multi-function Pedal	30
Formation Manne		Multi-fullCtion i Edal	
Function Menu	40	Scale Tune	24
Tune		Scale Tune	31
Tempo Remain			
Octave	17	MP3 PAD	32
Touch Response	17		
Split Point.		Connecting USB Flash Drive	
Beat Type		Playback a song or style from USB Flash Drive	33
Pedal Function		Save a user song to USB Flash Drive	
Sustain Type		Load a user song from USB Flash Drive	
*'			
EQ Type		Save a user style to USB Flash Drive	
Reverb Type		Load a user style from USB Flash Drive	
Reverb Level		Save a user setup to USB Flash Drive	34
R1 Reverb Level	18	Load a user setup from USB Flash Drive	35
R2 Reverb Level	19	Format USB Flash Drive	
L Reverb Level	19		
Chorus Type		MIDI	
Chorus Level		What's MIDI?	25
Harmony Type		The main application of MIDI	36
Fade Time			
Tempo Lock		Troubleshooting	36
Voice Lock		•	
Style Lock		Specifications	37
Transpose Lock	20	-L	
Mic Register		Appendices	
MIDI OUT			
Song Loop		Voice List	
Auto Power Off		Style List	
		Song List	49
Factory Reset	∠1	Demo List	
		MIDI Implementation Chart	
Microphone Effect	22		

Panel & Display Description

Front Panel



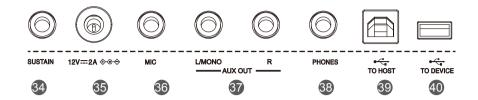
- 1. [VOLUME] knob (P.08)
 Adjust the master volume.
- 2. POWER SWITCH (P.08)
 Turn the Power on or off.
- 3. [SHIFT] button
 Select the secondary functions of other buttons.
- [MP3 PAD] button (P.31)
 Switch between Scale Tune mode and MP3 PAD mode.
- In Scale Tune Mode
- (P.31)Set the Scale parameters.
- 6. [RESET SCALE] button (P.31) Reset the scale.
- In MP3 PAD Mode
- 4. [MP3 PAD] button (P.32) Select an MP3 to play back.
- **8. [START/STOP] button (P.12)** Start or Stop playing the style.
- 9. [SYNC START] button (P.12) Turn the Sync Start on or off.
- **10. [INTRO/ENDING] button (P.13)** Play the Intro or Ending.
- **11. [FILL A] button (P.13)**Play the fill-in pattern A.
- **12. [FILL B] button (P.13)**Play the fill-in pattern B.
- **13. [FADE] button (P.13)**Turn the fade-in or fade-out function on or off.
- **14. [CHORD] button (P.12)** Enter the chord mode.

- When the [SHIFT] button released 5. TEMPO [v]/[^] button (P.15)
 Adjust the current Tempo.
- **15. [BANK] button (P.26)**Select a memory bank.
- **16. [STORE] button (P.26)**Register the panel settings.
- 17~20. [M1]~[M4] button (P.26)
 Recall a registered panel setting.
- 21. [O.T.S.] button (P.26)

 Turn the One Touch Setting function on or off.
- **22. [HARMONY] button (P.25)**Turn the Harmony effect on or off.
- 23. [PIANO] button (P.28) Enter the Piano Mode.
- **24.** [METRONOME] button (P.24) Turn the metronome on or off.
- 25. [MIXER] button (P.23) Enter the Mixer menu.
- **26. [VOICE] button (P.11)** Enter the Voice mode.
- **27. [STYLE] button (P.12)** Enter the Style mode.
- 28. [SONG] button (P.29) Enter the Song mode.
- **29. [DEMO] button (P.28)** Enter the Demo Mode.

- When the [SHIFT] button pressed 5. ACCOMP [v]/[^] button (P.14)
 Adjust the accompaniment volume.
- **15. [RECORD] button (P.27)** Enter the Recording mode.
- **16. [PLAY] button (P.27)**Play back the recording.
- **17. [DUAL] button (P.11)**Turn the Dual function on or off.
- **18. [LOWER] button (P.11)**Turn the Lower function on or off.
- **19. [DICT.] button (P.29)**Enter the Chord Dictionary.
- 20. [DSP] button (P.25)
 Turn the DSP function on or off.
- 21. [TOUCH] button (P.24)
 Enter the Touch setting menu.
- **22. [SUSTAIN] button (P.24)**Turn the Sustain function on or off.
- 23. [FUNCTION] button (P.16) Enter the Function menu.
- **24. [OCTAVE] button (P.24)**Enter the Octave setting menu.
- **25. [TRANSPOSE] button (P.25)** Enter the Transpose setting menu.
- **26. [USB] button (P.33)**Enter USB flash drive play menu.
- 27. [USB FUNCTION] button (P.33) Enter the USB flash drive function menu.
- 30. LCD Display 32. D
 - Display all parameters and values related to the current operation.
- 31. [SONG CONTORL] button (P.29) [-/II] Play or pause playing a song.
 - [| Select the previous song.
 - Select the next song.
- **32. DATA DIAL**Adjust the parameter value.
- [v] / [A] and NUMERIC buttons Set parameters value or select the number.

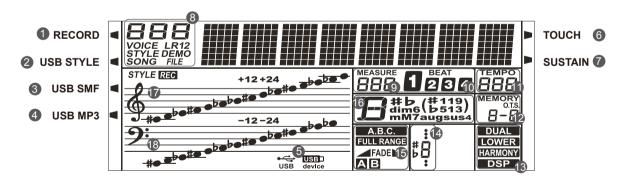
Rear Panel



- 34. SUSTAIN jack (P.18)
 Connect a sustain pedal.
- **35. DC 12V jack**Connect the DC 12 V power adaptor .
- **36. MIC jack**Connect to a microphone.
- **37. AUX OUT jack**Connect external audio equipment.

- **38. PHONES jack**Connect a pair of headphones.
- **39. USB Host jack**Connect to a computer.
- **40. USB Device jack**Connect a USB flash drive.

LCD



- 1. RECORD
- 2. USB STYLE
- 3. USB SMF
- 4. USB MP3
- 5. USB CABLE/USB FLASH DRIVE
- 6. TOUCH
- 7. SUSTAIN
- 8. VOICE/ STYLE/ DEMO/ SONG
- 9. MEASURE
- **10. BEAT**

- **11. TEMPO**
- 12. M1-M4/ONE TOUCH SETTING
- 13. DUAL/ LOWER/ HARMONY/ DSP
- 14. NOTE INDICATION
- 15. A.B.C. / FULL RANGE/ FADE/ ACCOMPANIMENT SECTION
- **16. CHORD**
- 17. TREBLE CLEF
- 18. BASS CLEF

Setup

This section contains information about setting up your instrument and preparing to play. Please go through this section carefully before turning the power on.

Power Supply

You can power the instrument either by batteries or by the included power adaptor.

Before you switch your instrument on, turn down the volume of instrument and the connected audio equipment first.

Using Batteries

The instrument needs 6 AA (NO. 5) or equivalent alkaline batteries for power supply.

- Open the battery compartment cover located on the bottom of the instrument.
- Insert the batteries, carefully follow the polarity markings on the cabinet.
- **3.** Replace the compartment cover, making sure that it locks firmly in place.

Note:

- 1. Do not mix used and new batteries.
- 2. Always use same types of batteries.
- **3.** Always remove the batteries from the instrument when it is not being used for an extended period of time.

Using Power Adaptor

- 1. Connect the adaptor to the DC 12V jack of this instrument.
- 2. Plug the adaptor into an AC outlet.
- **3.** Press the POWER SWITCH, the LCD screen is lit, which indicates the instrument is powered on.
- **4.** If you are ready to turn off the instrument, press the POWER SWITCH again.


Note:

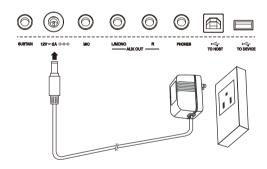
- In standby mode, the instrument will automatically shut down in 30 minutes if it is not used. (Please refer to "Auto Power Off" for details).
- **2.** For your safety, please unplug the instrument when it is not in use or during a thunderstorm.

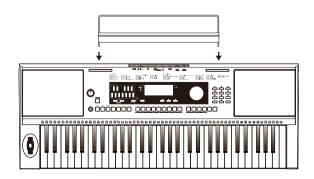
Setting a Music Rest

A music rest is supplied with the instrument. You can easily attach it by inserting it into the slots at the rear of the panel.









Connections

Connect a USB Flash Drive

Connect a USB flash drive to the instrument, you can save the data you've created such as recorded data to USB flash drive, load files from USB flash drive to the instrument, or use the instrument to play back files saved on USB flash drive.

Note:

To avoid errors or damaging the USB flash drive, do not remove it when reading or writing is in progress

Connecting a Computer

The instrument receives and transmits MIDI messages via the USB port. Use a USB cable to connect the instrument to a computer.

Note:

We recommend you to use a USB2.0 interface when connecting the instrument to a computer.

Connecting a pair of Headphones

A standard pair of stereo headphones can be connected to the PHONES jack for private practice or late-night playing. The internal stereo speaker system is automatically shut off when a pair of head phones is plugged into this jack.

Note:

To avoid the risk of hearing loss, do not listen with headphones at high volume level for a long period of time.

Connecting an Audio Equipment

The rear-panel AUX OUT jacks deliver the output of the instrument to an external audio equipment such as a keyboard amplifier, a stereo sound system, a mixing console, or a tape recorder.

Use the R and L/MONO outputs for stereo output or just the L/MONO output for mono output.

Use an audio cable to connect the AUX OUT jack of the instrument to the AUX IN jack of the external audio equipment.

Note:

To avoid damaging the speakers, please set the volume level to minimum before connecting the power and other devices.

Connect a Microphone

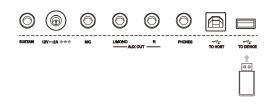
Before connecting or disconnecting a microphone, please set the master volume to minimum level. Plug the microphone into the MIC jack, then adjust the master volume to an appropriate level.

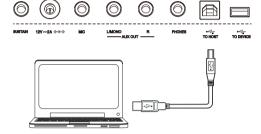
Note:

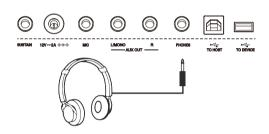
Please unplug the microphone when it is not in use.

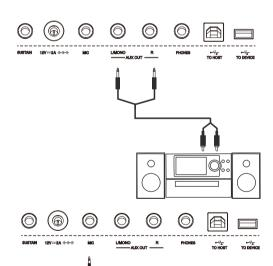
Connecting a Footswitch

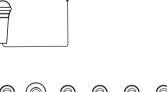
An optional footswitch can be plugged into the sustain jack, and you can assign different functions to the pedal in the Function Menu. If you select the sustain pedal, when you step on the pedal, all notes you play on the keyboard will have a longer sustain. (Refer to the Function Menu for details)

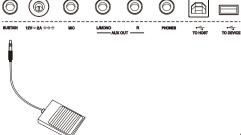












Power/Master Volume

Turn the Power On/Off

- 1. Make sure the instrument is properly connected to power supply.
- 2. Press POWER SWITCH, the LCD screen is lit, indicating the instrument is powered on.

Note:

If the LCD isn't lit after you turn on the instrument, please check the power connection.

Adjust the Master Volume

Rotate the [VOLUME] knob clockwise to increase the master volume or counter-clockwise to decrease it. Adjust to set the desired volume level.

Note:

If the keyboard keeps silent, check if the volume has been set to minimum or if headphones are plugged into the PHONES jack.

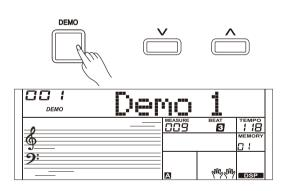




Playing Demo Songs

This instrument features several wonderful demos . (Please refer to Demo List.)

- Press the [DEMO] button, the LCD will display the current demo number and name, meanwhile, all demo songs will play in a loop.
- **2.** Use the data dial or the [v] / [^] button to select a demo song.
- **3.** Press the [DEMO] or [START/STOP] button to stop playing, and exit demo mode.



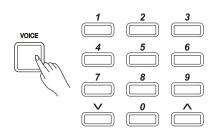


Playing Voices

- Press the [VOICE] button.
 Enter the Voice Mode. The LCD displays the current default voice name and number.
- 2. Select a Voice.
 Use the data dial, the numeric buttons or the [v] / [^] button to select the voice you want to play.
- **3.** Play the Voice. Play the keyboard and enjoy the beautiful voice.

Note:

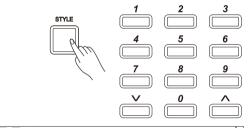
When the upper/lower voice is on, you can use the numeric buttons to select a desired upper/lower voice.





Playing Styles

- Press the [STYLE] button.
 Enter the Style Mode. The LCD displays the current default style name and number.
- 2. Select a Style.
 Use the data dial, the numeric buttons or the [v] / [^] button to select the style you want to play.
- 3. Play the Style. Press the [START/STOP] button to start playing the rhythm. Or you can press the [SYNC START] button, then press a key to start the rhythm.

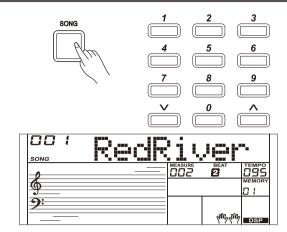




Playing Songs

This instrument has featured a variety of preset songs.

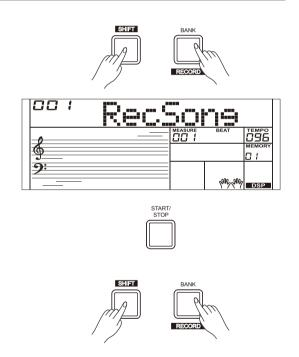
- **1.** Press the [SONG] button. Enter the song mode. It will play all songs circularly.
- 2. Select a song.
 Use the data dial, the numeric buttons or the [v] / [^] button to select the song you want to play.
- 3. Press the [•/"] button.
 It will stop the song playback. Press the button again, it will play the current song repeatedly.
- **4.** When the playback stops, press the [STYLE] or [VOICE] button to exit song mode.

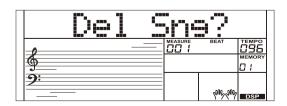


Record

You can record your performance and save it to a user song.

- Press and hold the [SHIFT] button, and then press the [RECORD] button. Enter the user song selection interface, you can use the data dial or the [v] / [^] button to select a user song to which your recording will be saved.
- 2. Press and hold the [SHIFT] button, and then press the [RECORD] button. Enter the record standby mode, and you can select voice, style or other settings for the recording.
- **3.** Press the [START/STOP] button or play a key on the keyboard to start recording.
- **4.** Press and hold the [SHIFT] button, and then press the [RECORD] button to exit the record mode.
- 5. If you want to play back a recorded song, you can press and hold [SHIFT] button, and then press the [PLAY] button to enter the selection interface. Use the data dial or the [v] / [^] button to select the recorded song you want to play back. Press and hold the [SHIFT] button and then press the [PLAY] button to play back recorded songs.
- 6. While playing back recorded songs, you can press and hold the [SHIFT] button and then press the [PLAY] button to exit the playing back.
- 7. In the selection interface of record playing back, press and hold the [SHIFT] button and then press the [RECORD] button, it displays "Del Sng?", press [^] to delete the song, or [v] to cancel and go back to the selection interface.





Playing Voices

The instrument features a variety of build-in voices .Try selecting different voices and play with various preset effects. Please refer to the Voice List.

Selecting a Voice

When power on, the "VOICE R1" icon will light up and the LCD will display the current voice name and number. Use the data dial, the numeric buttons or [v] / [\Lambda] button to select the voice you want to play.

Note:

In voice mode, when Voice R1, R2 and L are in use, you can press the [VOICE] button repeatedly to switch between different voice layers.

Playing two voices simultaneously-DUAL

The dual function allows two different voices to be layered together, creating a much richer sound. Turn the function on, you can select a second voice for the dual voice "VOICE R2."

- 1. In idle mode, press and hold the [SHIFT] button and then press the [DUAL] button to turn dual function on. The LCD displays the current voice name and number, "VOICE R 2" and "DUAL" will light up. You can use the data dial, the numeric buttons or [v] / [^] button to select the dual voice you want to play. The default Voice R2 is: String Ensembles.
- Play the keyboard, and then you will hear two different voices layered together. It seems like two different instruments playing at the same time.
- **3.** When dual function is on, press and hold the [SHIFT] button and then press the [DUAL] button, it will turn dual function off.

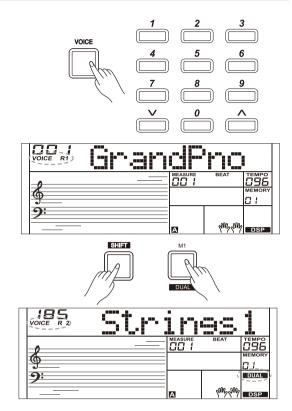
Note:

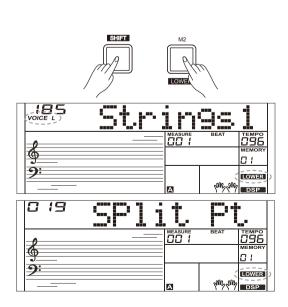
When the keyboard is split, only the right hand area will have the dual voice.

Playing Different Voices with Both hands-LOWER

The lower function splits the keyboard into the left and the right hand areas, each with a different voice. The left hand voice is the lower voice "VOICE L." The default split point is F#3 (19), however, you can set the split point to any key as required. (Refer to Split Point for more details).

- 1. In idle mode, press and hold the [SHIFT] button and then press the [LOWER] button to turn the lower function on. The LCD displays the left hand voice name and number, and the indicate "VOICE L" and "LOWER."
- 2. You can use the data dial, the numeric buttons or the [v] / [^] button to select the lower voice you want to play. The default Voice L is: String Ensembles.
- **3.** Play the keyboard with both hands and you will hear two different voices.
- 4. When lower function is on, press and hold the [SHIFT] button and then press the [LOWER] button, it will turn lower function off.





Auto Accompaniment

The auto accompaniment feature puts a full backing band at your fingertips. To use it, all you have to do is to play the chords with your left hand in the selected accompaniment style, and then the accompaniment will automatically play along, instantly following the chords you play. With auto accompaniment, even a solo performer can enjoy playing with the backing of an entire band or orchestra. This instrument features a variety of styles. Try selecting some of the different styles (refer to Style List) and enjoy the auto accompaniment feature.

Play Auto Accompaniment (rhythm track only)

1. Press [STYLE] button.

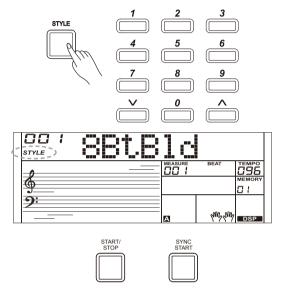
Enter the style mode. The "STYLE" icon on the LCD will light up. The LCD displays the name and number of the current style.

2. Select a style.

Use the data dial, the numeric buttons or the $[\lor]$ / $[\land]$ button to select a style you want to play.

3. Start playing a style.

Press the [START/STOP] button to start the rhythm tracks of the auto accompaniment. Also you can press [SYNC START] and then play any key to start the rhythm tracks of the auto accompaniment.



Play Auto Accompaniment(all tracks)

1. Turn the auto accompaniment on.

In style mode, you can press the [CHORD] button to enter the "auto bass chord" (A.B.C.) mode. The keyboard is split into two sections. Left hand section is the chord section. The "A.B.C." icon will light up.

Press [CHORD] button again to enter "full range" mode.

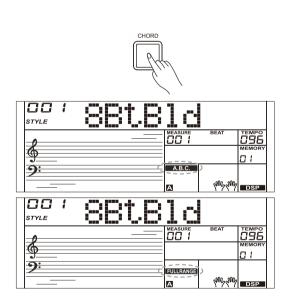
The "FULL RANGE" icon will light up. You can play chords over the entire keyboard in multi-fingering.

2. Start the auto accompaniment.

You can press [SYNC START] button and then play a chord in chord section to start auto accompaniment of all tracks. When you change a chord, the accompaniment automatically changes. You can also press [START/STOP] button to start auto accompaniment of rhythm track, then play a chord in chord section. It will start auto accompaniment of all tracks.

Accompaniment Sections

There are various types of Auto Accompaniment sections that allow you to vary the arrangement of the accompaniment to match the song you are playing. They are: Intro, Main (A, B), Fill (A, B), and Ending. By switching among them during your performance you can easily produce the dynamic elements of a professional sounding arrangement in your performance.



INTRO Section

The intro is an opening section of the song. When the intro pattern is finished, the system will automatically shift to the main section.

MAIN Section

The main is an important section of the song. It will play and repeat infinitely until another section's button is pressed.

FILL-IN Section

Auto fill in function automatically adds a fill to your performance. When the fill-in pattern is finished, accompaniment will shift to the related main section (A,B).

ENDING Section

Ending is used for the ending of the song. When the ending pattern is finished, accompaniment automatically stops.

Note:

- 1. Hold down the [FILL A]/ [FILL B] button when the style is playing, the selected fill-in pattern repeats continuously until button is released.
- 2. When style stops, press the [FILL A]/[FILL B] button to select a MAIN section. "A or B" will highlight on LCD.

Playing Different Accompaniment Sections

- 1. Press the [STYLE] button.
- 2. Use the data dial or [v]/ [^] button to select a style.
- 3. Press [CHORD] button to enter A.B.C. (auto bass chord) mode.
- 4. Press [SYNC START] button.
- 5. Press the [FILL A] button, select the Main A section.
- **6.** Press the [INTRO/ENDING] button. Now the "A" lights up on LCD, and the style is ready to play.
- 7. As soon as you play a chord with your left hand, the auto accompaniment starts. When the playback of the intro is finished, it automatically leads into Main A section.
- Press the [FILL B] button. A fill-in plays, automatically followed by the Main B section.
- **9.** Press the [INTRO/ENDING] button again, and it will enter the Ending Section. When the ending is finished, the auto accompaniment automatically stops.

Fade

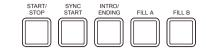
1. Fade In

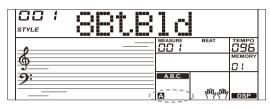
Starting the style with fade in produces a smooth beginning, the volume increases from low to high. Press the [FADE] button when Style playback is stopped. The " FADE" icon will be lighting up, and then flashing with style playing.

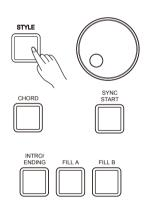
2. Fade Out

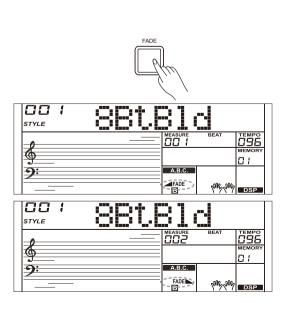
Stopping the style with fade out produces a smooth ending, the volume decreases from high to low. Press the [FADE] button during Style playback. The "FADE ►" icon will be lighting up, and then flashing with style playing.

Fade In/ Out Time The default time is 10 seconds.









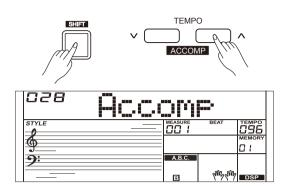
Accompaniment Volume Control

The function will adjust the accompaniment volume, so as to keep an appropriate balance between the accompaniment volume and the voice volume.

- Press and hold the [SHIFT] button, and then use the ACCOMP [v] /
 [^] button to set accompaniment volume, adjustable range:
 0~32, the LCD displays current accompaniment volume level.
- 2. Press and hold the [SHIFT] button and then press the ACCOMP [v] / [^] for a while to quickly adjust the volume value.
- 3. When LCD displays the volume level, pressing [SHIFT] and then pressing the ACCOMP [v] and [^] simultaneously will reset to the default volume. Pressing [SHIFT] and then pressing ACCOMP [v] and [^] simultaneously again will mute the accomp volume. The LCD will display "000". Repeat this operation to unmute the volume.

Note:

It will automatically exit the setting if there is no operation in 3 seconds.



Chord Fingering

How the chords are played or indicated with your left hand (in the auto accompaniment section of the keyboard) is referred to as "fingering." There are 2 types of fingerings as described below.

Chord Basics

A chord, in music, is any harmonic set of three or more notes that is heard as if sounding simultaneously. The most frequently encountered chords are triads. A triad is a set of three notes that can be stacked in thirds. When stacked in thirds, the triad's members, from lowest pitched tone to highest, are called: the Root, the Third, and the Fifth.

Triad Type

There are following basic triad types:

Major Triad	A root with a major third added above and a perfect fifth
	will consist as a "Major Triad."
Minor Triad	A root with a minor third added above and a perfect fifth
	will consist as a "Minor Triad."
Augmented	A root with a major third added above and an
Triad	augmented fifth will consist as an "Augmented Triad."
Diminished	A root with a minor third added above and a diminished
Triad	fifth will consist as a "Diminished Triad."

Chord Inversion


We define this chord its root is not in the bass (i.e. the root is not the lowest note) as an inversion chord. When the root is in the bass, we call the chord: root-position chord. If we put the Third and Fifth in the root position, then it forms "Inversion," we call this chord "Inversion Chord." See the following major triad and its inverted chord.

Chord Name


The chord name contains two parts content: Chord root and Chord type.

Single Finger

Single finger type not only can detect single finger but also can detect multi finger. And the single finger makes it easily to play chords through only one, two or three keys. Including major, minor, seventh, and minor seventh chord. Refer to relevant picture on the right for details.

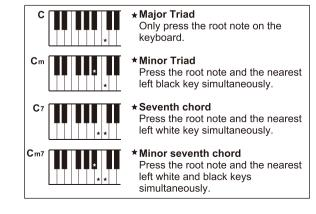


Diminished Triad Augmented Triad



Root Position First Inversion Second Inversion






Multi-finger

Multi-finger allows you to play chords in normal fingering. Try playing the 32 chord types in C scale as listed on the right.

Note:

In full range mode, the entire keyboard will only recognize chords played in normal fingering.



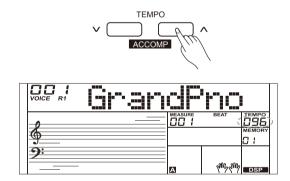
Tempo

Each style of the instrument has been set with a default or standard tempo; however, this can be changed by using the TEMPO [v] / $[\land]$ button.

- Use the TEMPO [v] / [^] button to change the tempo. While the tempo value is flashing, use the data dial to quickly change the tempo.
- **2.** Press the TEMPO [v] and [^] buttons simultaneously to restore the default tempo setting.

Note:

When style stops, changing the style will automatically reset the tempo. However, changing the style during style playback will not result in tempo change.



Function Menu

1. Enter the function menu.

Press and hold the [SHIFT] button and then press the [FUNCTION] button to enter function menu. The LCD displays the current function menu option.





2. Adjust the settings.

Use the data dial to select a parameter. Use the $[v] / [\wedge]$ buttons to change the setting of the selected item. Press $[\wedge]$ and [v] at the same time to restore the default setting.

Note:

It will exit the function menu if there is no operation in 10 seconds.


Detailed parameters and their ranges:

NO.	Content	LCD Display	Range	Default
1	Tune	XXX Tune	-50 ~ +50	0
2	Tempo Remain	XXX TempoRmn	On, OFF	On
3	Octave R1	XXX OctaveR1	-2 ~ +2	0
4	Octave R2	XXX OctaveR2		
5	Octave L	XXX OctaveL	-2 ~ +2	1
6	Touch Response	XXX Touch	OFF,1~3	2
7	Split Point	XXX SplitPt	1~61	19
8	Beat Type	XXX Beat	0, 2~9	4
9	Pedal Function	XXX Ped XXX	Ped Sust, Ped Soft, Ped Mem, Ped St/s	Ped Sust
10	Sustain Type	XXX Ped Rel	On, OFF	On
11	EQ Type	XXX EQ XXX	EQ Piano, EQ Pop, EQ Rock, EQ Class, EQ Jazz, EQ R&B	EQ Piano
12	Reverb Type	XXX RevXXX	RevHall1 RevHall2, RevHall3, RevHall4,	RevStdH
			RevPnoH, RevRoom1, RevRoom2,	
			RevRoom3, RevChrh, RevGrg, RevStdH	
13	Reverb Level	XXX Rev Lev	0~32	28
14	R1 Reverb Level	XXX RevLevR1	0~32	9
15	R2 Reverb Level	XXX RevLevR2	0~32	9
16	L Reverb Level	XXX RevLevL	0~32	9
17	Chorus Type	XXX ChrXXX	ChrChrs1, ChrChrs2, ChrChrs3, ChrChrs4,	
			ChrGMCr1, ChrGMCr2, ChrCel1, ChrCel2,	
			ChrSymp1, ChrSymp2, ChrDoub, ChrStd.	
18	Chorus Level	XXX Chr Lev	0~32	0
19	Harmony Type	XXX HrmXXX	HrmDuet, HrmTrio, HrmOctv, Hrm1+5, HrmCtDut, HrmBlock, Hrm4Cls1, Hrm4Cls2, Hrm4Open	HrmDuet
20	Fade Time	XXX FadeTime	1 ~ 20	10
21	Tempo lock	XXX TempoLck	On,OFF	OFF
22	Voice lock	XXX VoiceLck	On,OFF	OFF
23	Style lock	XXX StyleLck	On,OFF	OFF
24	Transpose lock	XXX TransLck	On,OFF	OFF
25	Mic Register	XXX MRegist	On, OFF	On
26	MIDI Out	XXX MIDIOut	1 ~ 16	1
27	Song Loop	XXX SongLoop	1,ALL,OFF	ALL
28	Auto Power Off	XXX PowerOff	30, 60, OFF	30
29	Factory Reset	Reset	-	-

Tune

This function adjusts the pitch of the entire keyboard in 2-cent increments over a range of ±50 (100 cents).

- 1. In the function menu, use the data dial to select "Tune".
- **2.** Use the [v] / [^] buttons to change the tune value. The setting applies to both accompaniment and the voice.



Tempo Remain

When this function is turned on, when you change styles during style playback, the playback tempo will remain unchanged.

- 1. In the function menu, use the data dial to select "TempoRmn".
- **2.** Use the [\vee] / [\wedge] buttons to turn this function on or off.

Note:

Tempo remain will work only when you change styles during the playback.

STYLE MEASURE BEAT TEMPO OF THE STYLE OF THE

Octave

This function will shift the pitch of the specified voice layer up or down by one octave.

- In the function menu, use the data dial to select "OctaveR1"/ "OctaveR2" / "OctaveL".
- 2. Use the [v] / [^] buttons to change the octave value.

Note:

The default octave setting of each preset voice may differ.

Touch Response

The touch response feature allows you to expressively control the voice level based on your playing dynamics, just as on an acoustic instrument.

- 1. In the function menu, use the data dial to select "Touch".
- 2. Use the [v] / [^] buttons to change the setting.

Note:

Your setting will be automatically saved when you press [POWER] to turn off the instrument.

Split Point

This function sets the point which separates the entire keyboard to two sections. The left hand section controls the auto bass chord accompaniment when the A.B.C. function is on, or it plays the lower voices when the A.B.C. function is off.

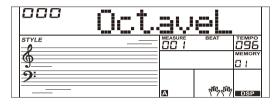
- 1. In the function menu, use the data dial to select "Split Pt".
- **2.** Use the [v] / [^] buttons or press any key on the keyboard to assign the split point.

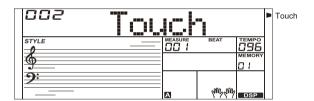
Note:

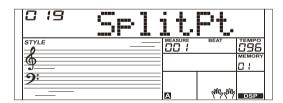
The Split Point belongs to the left hand area.

Beat Type

- 1. In the function menu, use the data dial to select "Beat".
- 2. Use the [V] / [A] buttons to change the Beat.





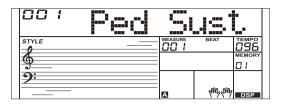


004			
STYLE	MEASUI	RE BEAT	TEMP8
6			MEMORY
9:			
	A	lun lun	DSP

Pedal Function

- 1. In the function menu, use the data dial to select "Ped Sust".
- 2. Use the [v] / [^] buttons to select a pedal function. Refer to P.30-31.

No.	LCD	Pedal Function
1	Ped Sust	Sustain Pedal
2	Ped Soft	Soft Pedal
3	Ped Mem	Memory Switch Pedal
4	Ped St/s	Start/Stop Pedal



Sustain Type


You can set the sustain pedal so that it will produce a different sustain effect.

- 1. In the function menu, use the data dial to select "Ped Rel".
- **2.** Use the $[V] / [\Lambda]$ buttons to select a pedal type.

EQ Type

An EQ controls the gain value of different frequency bands. Different gain settings will produce different sound effects.

- 1. In the function menu, use the data dial to select "EQ Piano".
- 2. Use the [v] / [^] buttons to change the setting.



005		Pi.	and	_
STYLE	_	MEASURE CONTROL	BEAT	TEMPO
2				MEMORY
9				<i>0 1</i>
9:				
		A	lus lud	DSP

Reverb Type

- 1. In the function menu, use the data dial to select "RevXXX".
- 2. Use the [v] / [^] buttons to change the setting.

No.	LCD	Reverb Type
1	RevHall1	Hall 1
2	RevHall2	Hall 2
3	RevHall3	Hall 3
4	RevHall4	Hall 4
5	RevPnoH	Piano Hall
6	RevRoom1	Room 1
7	RevRoom2	Room 2
8	RevRoom3	Room 3
9	RevChrh	Church
10	RevGrg	Garage
11	RevStdH	Standard Hall

STYLE BEAT TEMPO DS 1 MEASURE DEAT TEMPO DS 1 MEMORY DS 1

Reverb Level

- 1. In the function menu, use the data dial to select "Rev Lev".
- 2. Use the [v] / [^] buttons to adjust the value, from 0 to 32.

STYLE MEASURE DEAT CHAPORY OF LONG A WINGONG DEPARTMENT OF LONG A WINGONG


R1 Reverb Level

- 1. In the function menu, use the data dial to select "RevLevR1".
- **2.** Use the [v] / [^] buttons to adjust the value, from 0 to 32.

009	Re	ŲL:	ĐΨ	R1	
STYLE			MEASURE	BEAT	TEMPO COS
1			00 .		MEMORY
9					0 I
9:					
			A	bus bus	DSP


R2 Reverb Level

- 1. In the function menu, use the data dial to select "RevLevR2".
- 2. Use the [v] / [^] buttons to adjust the value, from 0 to 32.



L Reverb Level

- 1. In the function menu, use the data dial to select "RevLevL".
- **2.** Use the [v] / [^] buttons to adjust the value, from 0 to 32.



Chorus Type

- 1. In the function menu, use the data dial to select "ChrXXX".
- 2. Use the [v] / [^] buttons to change the setting.

No.	LCD Display	Chorus Type
1	ChrChrs1	Chorus 1
2	ChrChrs2	Chorus 2
3	ChrChrs3	Chorus 3
4	ChrChrs4	Chorus 4
5	ChrGMCr1	GM Chorus1
6	ChrGMCr2	GM Chorus2
7	ChrCel1	Celeste 1
8	ChrCel2	Celeste 2
9	ChrSymp1	Sympho 1
10	ChrSymp2	Sympho 2
11	ChrDoub	Doubler
12	ChrStd.	Standard Chorus

0 12	l ibara'	5t.		
STYLE		MEASURE I	BEAT	TEMPO CSS MEMORY
9				<i>a</i> :
9 :		A	an an	DSP

Chorus Level

- 1. In the function menu, use the data dial to select "Chr Lev".
- 2. Use the [v] / [^] buttons to adjust the value, from 0 to 32.

000	Chr	Le	44,3	
STYLE		MEASURE	BEAT	TEMPO
0				220
6				MEMORY
3				<i>a</i> :
9:				
		Α	bur bur	DSP

Harmony Type

- 1. In the function menu, use the data dial to select "HrmDuet".
- **2.** Use the [v] / [^] buttons to select a harmony type.

Detailed harmony types:

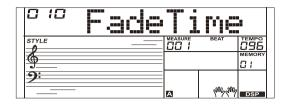
No.	LCD Display	Harmony Type
1	HrmDuet	Duet
2	HrmTrio	Trio
3	HrmOctv	Octave
4	Hrm1+5	1+5
5	HrmCtDut	Country Duet
6	HrmBlock	Block
7	Hrm4Cls1	4 Close 1
8	Hrm4Cls2	4 Close 2
9	Hrm4Open	4 Open

00 1	Hrm		et.	
STYLE		MEASURE 00 1	BEAT	096
6				MEMORY
3.		_	1	ii i
) .				
_=		A	hus hus	DSP

Fade Time

Set the time length (in seconds) for Fade In/Out.

- 1. In the function menu, use the data dial to select "FadeTime".
- 2. Use the [v] / [^] buttons to change the time setting.




Tempo Lock

You can lock the tempo in the following ways:

- 1. In the function menu, use the data dial to select "TempoLck".
- 2. Use the [v] / [^] buttons to change the setting.

Note: Lock will work when switching Register Memory.



Voice Lock

You can lock the tone in the following ways:

- 1. In the function menu, use the data dial to select "VoiceLck".
- 2. Use the [v] / [^] buttons to change the setting.

Note: Lock will work when switching Register Memory.



Style Lock

You can lock the style in the following ways:

- 1. In the function menu, use the data dial to select "StyleLck".
- 2. Use the [v] / [^] buttons to change the setting.

Note: Lock will work when switching Register Memory.



Transpose Lock

You can lock the transpose in the following ways:

- 1. In the function menu, use the data dial to select "TransLck".
- 2. Use the [v] / [^] buttons to change the setting.

Note: Lock will work when switching Register Memory.

OFF	Trar		.ck	
STYLE	_=	MEASURE	BEAT	TEMPO 1196
6		= -		MEMORY
3				<i>a</i> 1
9:				
		Α	burs burs	DSP

Mic Register

You can lock the Mic effect parameters in the following ways:

- 1. In the function menu, use the data dial to select "MRegist".
- 2. Use the [v] / [^] buttons to change the setting.

Note: Lock will work when switching Register Memory.

G-			
STYLE	 MEASURE	BEAT	095
9			MEMORY []
9 :			
	Α	Lun Lun	DSP

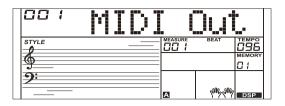
MIDI Out

Set the MIDI OUT channel for Voice R1.

- 1. In the function menu, use the data dial to select "MIDI Out".
- 2. Use the [v] / [^] buttons to change the MIDI Out channel.

Note

Your setting will be automatically saved when you press [POWER] to turn off the instrument.




Song Loop

You can play back songs in the following ways: looping all songs, looping a single song, or no looping (looping off).

- 1. In the function menu, use the data dial to select "SongLoop".
- 2. Use the [v] / [^] buttons to change the setting.

Note:

Your setting will be automatically saved when you press [POWER] to turn off the instrument.



Auto Power Off

- 1. In the function menu, use the data dial to select "PowerOff".
- 2. Use the [v] / [^] buttons to change the time setting.

Note:

Your setting will be automatically saved when you press [POWER] to turn off the instrument.

Factory Reset

- 1. In the function menu, use the data dial to select "Reset".
- 2. Press [^]. The LCD will show "Reset?"
- 3. Press [^] to confirm.

Note: The operation will delete all user setting.

- 4. The LCD will show "DelUsng?"
- 5. Press [^] to confirm.

Note: The operation will delete all user songs.

- 6. The LCD will show "DelUSty?"
- 7. Press [^] to confirm.


Note: The operation will delete all user styles.

8. The reset procedure may take several minutes to complete.

Note:

Do not turn off the power when factory reset is in progress, otherwise it may corrupt the internal data and cause malfunction.

030	Powe	r·C	 	•
STYLE		MEASURE	BEAT	098
6				MEMORY
9 :		A	an an	DSP

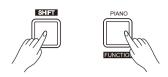



Microphone Effect

- **1.** Press and hold the [SHIFT] button and then long press the [FUNCTION] button to enter microphone menu. The LCD displays the current mic effect option.
- 2. Use the data dial to select a mic effect.
- **3.** Use the $[v] / [\Lambda]$ buttons to change the effect value. Press $[\Lambda]$ and [v] at the same time to restore the default setting.

Note:

It will exit the microphone menu if there is no operation in 10 seconds.





Detailed mic effects and their ranges:

No.	Content	LCD Display	Range	Default
1	Mic EQ Low Gain	XXX LowGain	-10~+10	0
2	Mic EQ Mid Gain	XXX MidGain	-10~+10	0
3	Mic EQ High Gain	XXX HighGain	-10~+10	0
4	Mic Reverb Type	XXX MRevXXX	MRevHal1, MRevHal2, MRevHal3, MRevHal4,	MRevStdH
			MRevPnoH, MRevRom1, MRevRom2,	
			MRevRom3, MRevChrh, MRevGrg, MRevStdH	
5	Mic Reverb Level	XXX MRevLev	0~32	15
6	Mic Chorus Type	XXX MChrXXX	MChrChr1, MChrChr2, MChrChr3, MChrChr4,	MChrStd.
			MChrGMC1, MChrGMC2, MChrCel1, MChrCel2,	
			MChrSym1, MChrSym2, MChrDoub, MChrStd.	
7	Mic Chorus Level	XXX MChLevel	0~32	0
8	Mic Delay Type	XXX MXXX	MDelay, MPanDly	MDelay
9	Mic Delay Time	XXX MDIyTime	0~32	10
10	Mic Delay Feedback	XXX MDlyFb	0~32	14
11	Mic Delay Level	XXX MDlyLev	0~32	8

The Mixer function allows you to separately adjust the volume of each track, so as to keep an appropriate volume balance.

- Press the [MIXER] button to enter the mixer function menu, the LCD displays "025 MusicVol" for the initial time when powered on. Next time when you enter the menu, it will show the same option of your last operation.
- **2.** Select a parameter.
 Use the data dial to select a parameter.
- 3. Adjust the volume level.

 Use the [v] / [^] buttons to adjust the volume of the current item.

 Press [^] and [v] at the same time to switch between the default volume and muting the volume.


Detailed parameters and their volume ranges:

Parameter	LCD Display	Range
Music volume	XXX MusicVol	0–32
Voice R1 volume	XXX Upper1	0–32
Voice R2 volume	XXX Upper2	0–32
Voice L volume	XXX Lower	0–32
Metronome volume	XXX MetroVol	0-32
Mic volume	XXX MIC Vol	0–32
Percusion volume	XXX Perc	0–32
Drum volume	XXX Drum	0–32
Bass volume	XXX Bass	0–32
Accomp1 volume	XXX Accomp1	0-32
Accomp2 volume	XXX Accomp2	0–32
Accomp3 volume	XXX Accomp3	0–32
Accomp4 volume	XXX Accomp4	0–32
Accomp5 volume	XXX Accomp5	0–32

Note:

It will exit the mixer menu if there is no operation in 5 seconds.





Effect Related Settings

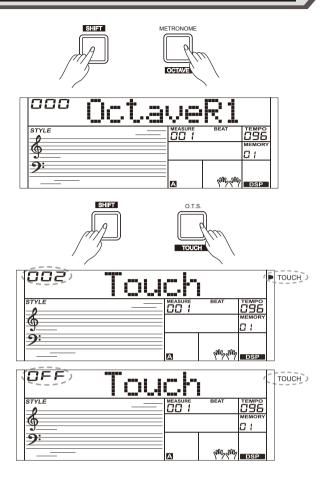
Octave

- Press and hold the [SHIFT] button and then press the [OCTAVE] button to edit the octave setting. The LCD displays "xxx Octave R1/R2/L". Use [v] / [^] button to change the setting.
- Press the [v] and [^] buttons simultaneously to restore default setting: 0.

Touch

The touch function lets you dynamically and expressively controls the level of the voice with your playing strength – just as on an acoustic instrument.

- **1.** Press and hold the [SHIFT] button and then press the [TOUCH] button to enter touch menu. The LCD displays "xxx Touch."
- **2.** Use [v] / [^] button to change touch response level. Default level of touch response is 2.
- **3.** If the value is set to OFF, there will be no touch response to keyboard.



Metronome

The metronome provides a steady beat to help you practise at a preset tempo. Press [METRONOME] button to start the metronome. To stop the metronome, press the [METRONOME] button again. (The metronome beat type can be set in the function menu.)

Note:

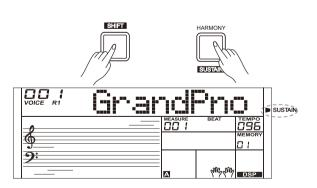
The metronome will respond in the next beat if it is turned on during style playback.

Sustain

- Press and hold the [SHIFT] button and then press the [SUSTAIN] button to start sustain function.
 All notes will sustain even after releasing the keys.
- **2.** To stop the sustain function, press and hold the [SHIFT] button and then press the [SUSTAIN] button again.

Note:

To have a better sustain effect, please use a sustain pedal. (Refer to pedal function for more details.)



METRONOME

Pitch Bend

Use the pitch bend wheel to bend notes up (roll the wheel away from you) or down (roll the wheel toward you) while playing the keyboard. The pitch bend wheel is self-centering and will automatically return to normal pitch when released.

With the pitch bend wheel, you can easily imitate the pitch bend effect of the guitar, violin, saxophone or other instruments, making your performance more vivid.

DSP

The DSP simulates sounds in the real environment. With the DSP effect, you can add ambiance and depth to your performance in a variety of ways.

- Press and hold the [SHIFT] button and then press the [DSP] button to set the DSP effect on. The DSP indicator lights up on LCD. The DSP effect is automatically activated when turning on the instrument.
- 2. Press and hold the [SHIFT] button and then press the [DSP] button again to turn DSP effect off.

Transpose

- Press and hold the [SHIFT] button and then press the [TRANSPOSE] button to enter the transpose menu. The LCD displays "xxx Transpos."
- **2.** Use [v] / [^] button or data dial to change transpose value, adjustable range:-12—+12, the default value is: 0.

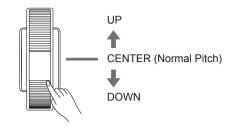
Harmony

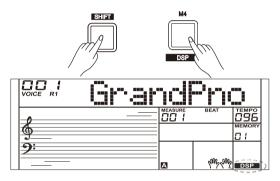
The harmony function will automatically add harmony effect to the notes you play in the right-hand section, which gives you a rich and harmonic expression.

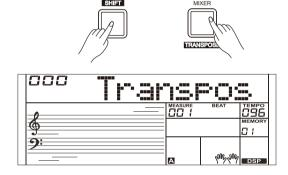
- 1. Press the [CHORD] button to turn on the A.B.C. function.
- 2. Press the [HARMONY] button to turn the harmony effect on.
- **3.** Play a chord in the left hand section.
- **4.** As soon as you play in the right hand section, it will automatically add harmony effect to the notes you play.

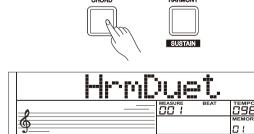
Note:

Harmony cannot be turned on when the Full Range fingering mode is selected.









Register Memory

The Registration Memory feature can make your performance more easy and efficient. It allows you to save virtually all panel settings to a Registration Memory setting, and you can instantly recall them by pressing a single button.

Registering the Panel Setting

- 1. There are 8 memory banks, and each bank has 4 memories (M1–M4).
- **2.** Holding down the [STORE] button, then press one of the memory buttons [M1]–[M4]. Note that new settings will replace the previous memory data.
- Parameters that can be saved to the registration memory:
 Voice: main voice, dual, lower, DSP, mixer.
 Accompaniment: style, tempo, accompaniment on/off.
 Function: touch, some parameters in the function menu.

Recalling the Registered Panel Settings

Press one of the memory buttons: [M1]–[M4]. For example, press [M2], and the panel settings stored in the memory 2 of bank 1 are recalled.

Note:

Registration data cannot be recalled when the One Touch Setting function is on.

Selecting a Registration Bank

Press the [BANK] button repeatedly to select a bank number from 1 to 8, and the LCD will flash the bank number for 3 seconds.



One Touch Setting


When One Touch Setting is switched on, you can instantly recall all auto accompaniment related settings including voices selection and digital effects simply with a single touch of a button.

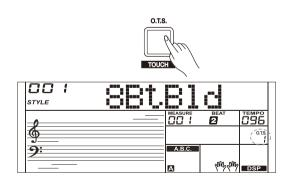
- 1. Press the [O.T.S.] button to turns on the One Touch Setting for current style. The LCD displays "O.T.S.". Press one of the One Touch Setting buttons [M1]–[M4]. Various panel settings (such as voice, effect, etc.) that match the selected style can be instantly recalled. Auto accompaniment is automatically turned on during O.T.S. mode and the lower and dual functions are disengaged.
- Press the [O.T.S.] button again to turn off the One Touch Setting. It will automatically switch to register memory. The LCD displays "MEMORY."
- One Touch Setting parameter list: Voice (Volume, Pan, Octave) Dual (Volume, Pan, Octave) Left Hand (Volume, Pan, Octave)

Note:

The O.T.S. is automatically turned off when you enter the song mode.







Use the powerful record function; you can record your own keyboard performance in real time and save it as a user song, just like using recording equipment, and you can play back the recording.

Prepare for Recording

- Before you start recording, you need to select a user song to which your recording will be saved.
- 2. Press and hold the [SHIFT] button and then press the [RECORD] button to select a user song, the "REC" icon lights up. The LCD displays "XXX No File!", if you have selected a user song with no record data or the LCD displays "XXX RecSong", if you have selected a user song with record data.

 You can use [v] / [^] button or data dial to select a user song you want.
- **3.** Press and hold the [SHIFT] button and then press the [RECORD] button to enter the recording standby mode, the REC icon starts flashing. Now you can set the desired voice, style etc. for the recording.
- **4.** In the recording standby mode, press and hold the [SHIFT] button and then press the [RECORD] button to exit the record mode.

Note:

The new recording will overwrite the previous data in the user song you have selected.

Start Recording

- 1. In the recording standby mode, press the [START/STOP] button to start recording. The four beats and measures start counting. You can stop style playback by pressing the [START/STOP] button.
- Or you can play the keyboard to start recording. When the A.B.C. is ON, play any key in left hand section to start the accompaniment. When the A.B.C is OFF, press the [START/STOP] button to start accompaniment.

Stop Recording

Manually Stop Recording

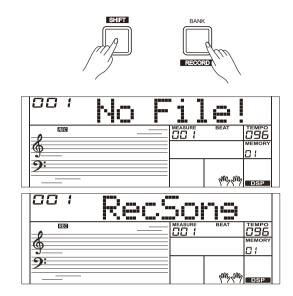
Press and hold the [SHIFT] button and then press the [RECORD] button to stop recording. The "REC" icon, beat count and record icon will light off.

Automatically Stop Recording

- When recording is in process, if the memory is full, the recording will stop and save automatically.
- **2.** If you are recording the accompaniment, the recording will stop automatically when the ending of the rhythm finishes.

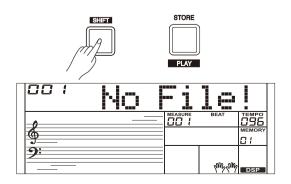
Playback Recording

- 1. In idle mode, holding down [SHIFT] button and then press the [PLAY] button to enter the selection interface. The LCD displays "XXX No File!", if you have selected a user song with no record data; or the LCD displays "XXX PlaySong", if you have selected a user song with record data, for example, "001 PlaySong". You can use [v] / [A] button or data dial to select a user song you want to playback.
- Press and hold the [SHIFT] button and then press the [PLAY] button to play back the user song.
- **3.** To stop the play back, press and hold the [SHIFT] button and then press the [PLAY] button.







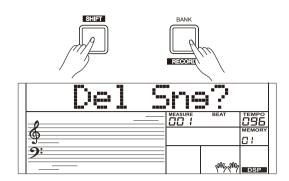


Delete Recording

1. In the recording playback status, holding down [SHIFT] button and then press the [RECORD] button, the LCD will display "Del Sng?", press [^] button to delete user song, press the [v] button to cancel.

Note:

The saved user songs will not be lost after power off.




Playing the Demo Song

This instrument features several wonderful demos. Please refer to Demo List.

- **1.** Press the [DEMO] button, the DEMO icon is lit, all demo songs will play in circle.
- 2. Use [V] / [^] button or data dial to select different demo song. Press the [DEMO] or [START/STOP] button to stop playing and exit the demo mode.

Note:

In the demo status, all buttons and keys are unavailable except [DEMO], [START/STOP], [v], [\wedge] button, TEMPO [v] / [\wedge], data dial, [VOLUME] knob and POWER SWITCH.



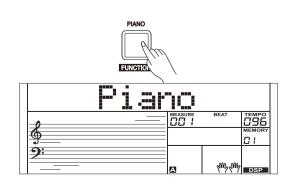
Piano Mode

This function is to set the voice of the whole keyboard to piano instantly.

- 1. Press the [PIANO] button to enter or exit piano mode.
- **2.** In piano mode, the accompaniment control is the same as in other mode. The accompaniment only plays the rhythm part.

Note:

In piano mode, you can enter the mixer menu and the function menu. In piano mode, the A.B.C. is automatically turned off.



The instrument has a variety of songs.

Listen to the songs

- 1. Press the [SONG] button to enter the song mode.
- 2. Use the [v] / [^] button to select a song.
- **3.** During song playback, press [►/||] to pause the playback. When song playback is paused, press the [►/||] button again, it will continue the playback.
- 4. When the song stops, press the [STYLE] button to exit the song mode.





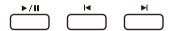
Song Control

During song playback, you can use these buttons to control the playback:

Press the [►/||] button to pause the song.

Press the [| ◀] button to go back the beginning of the song or select a previous song.

Press the [▶|] button to select the next song.



Chord Dictionary

If you know the name of a chord but don't know how to play it, you can use the Chord Dictionary function.

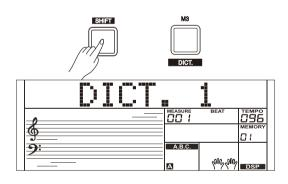
DICT. 1 (Chord Learning Mode)

Press and hold the [SHIFT] button and then press the [DICT.] button to enter the DICT. 1 mode.

The LCD display "DICT. 1", and the A.B.C. is automatically set to on. In DICT. 1 mode, the keys C4–B5 are used to assign the Chord Type, the keys C6–B6 are used to assign the Chord Root. When the Chord Type and Chord Root are confirmed, the chord notes will be shown on display. You will hear the sound if you correctly play the note in the left hand section.

24 Chord Types in the chord dictionary are as follows:

Note	Root Type	Note	Chord Type	Note	Chord Type
C6	С	C4	M	C5	7(b9)
C#6	C#/Db	C#4	M(9)	C#5	7(9)
D6	D	D4	6	D5	7(#9)
Eb6	D#/Eb	Eb4	mM7	Eb5	7(b13)
E6	E	E4	M7	E5	7(13)
F6	F	F4	m	F5	7(#11)
F#6	F#/Gb	F#4	m(9)	F#5	dim7
G6	G	G4	m6	G5	dim
Ab6	G#/Ab	Ab4	m7(9)	Ab5	7aug
A6	Α	A4	m7	A5	aug
Bb6	A#/Bb	Bb4	m7b5	Bb5	7sus4
B6	В	B4	7	B5	sus4





Chord Dictionary

DICT. 2 (Chord Testing Mode)

In DICT. 1 mode, press and hold the [SHIFT] button and then press the [DICT.] button to enter the DICT. 2 mode.

In DICT. 2 mode, you can have a chord test. LCD will display a chord name in random order. If the chord fails to be played in 3 seconds, its notes will appear on LCD. Once the chord is played correctly, a new chord name will appear after a few seconds.

MEASURE BEAT TEMPS OF TOTAL ABSC. MEASURE BEAT TEMPS OF TOTAL ABSC. MEMORY OF TOTAL ABSC. MICHAEL ABSC. DESTRUCTION OF THE ABSC. DESTRUCTION

Exit Chord Dictionary

In DICT. 2 mode, press and hold the [SHIFT] button and then press the [DICT.] button again to turn off chord dictionary.

Pedal Function

The pedal function will make your performance more natural and with greater expressiveness.

Multi-function Pedal

You can refer to Pedal Type chapter for details.

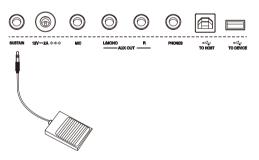
1. Sustain Pedal

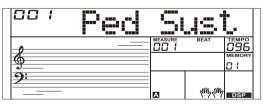
This pedal function performs the same function as the damper pedal on an acoustic piano, letting you sustain the sound of voices even after releasing the keys.

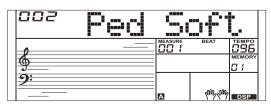
Step and press on the pedal to turn the sustain effect on. Release the pedal to turn the sustain effect off.

2. Soft Pedal

When the soft pedal is selected, pressing this pedal will make the notes you play sound softer.







3. Memory Pedal

When the memory pedal is selected, press this pedal at the first time to call up register memory: 01-1, and then you can call up register memory 01-2, 01-3, 01-4, 02-1, 02-2...by pressing this pedal step by step.

Note:

If the current memory recalled contains pedal settings, these pedal settings will be neglected.

4. Style Start/Stop Pedal

When the style start/stop pedal is selected, press this pedal to start/stop accompaniment.

003	Ped	M	₽M	
6		MEASURE [BEAT	MEMORY
9 :		A	lun lun	DSP

004	Ped			>
0		MEASURE 1	BEAT	096
6				MEMORY
9:				
		A	bus bush	DSP

Scale Tune

Scale Tune mode

The [MP3 PAD] button is used for turning on the MP3 PAD mode. The MP3 PAD On/Off status can be memorized when power is turned off, and be recalled when power is turned on again.

The factory default status is "OFF"; scale tune is available.

1. Scale Tune buttons

[C], [C#], [D], [D#], [E], [F], [F#], [G], [G#], [A], [A#], [B] In Scale Tune mode, press one of the Scale Tune buttons [C]-[B] to turn the selected scale on or off. When a scale is in use, the corresponding pitch will decrease 1/2 semitone, and the related LED will be lit. When switched off, the related pitch will return to normal and the corresponding LED will be turned off.

2. Reset the scale

Press the [SHIFT]+ [RESET SCALE] button, all Scale Tune buttons will be turned off.

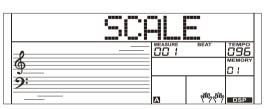
3. Scale fine tune

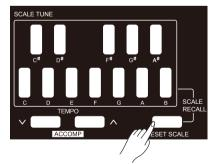
Press and hold one of the Scale Tune buttons to enter edit mode, then use the data dial or [V] / $[\Lambda]$ button to edit the selected scale. For example, press and hold [C#], the LCD will show "-50 SCALE: C#". Use the data dial to adjust the value, from -50 to 50.

4. Recall / Store a scale

Press and hold [RESET SCALE], then press one of the Scale Tune buttons to recall the scale settings saved in that button. Press and hold [STORE], then press one of the Scale Tune buttons to save the scale settings to that button.









MP3 PAD

Press the [MP3 PAD] button to switch to MP3 PAD mode. The LCD will temporarily show "MP3 PAD".

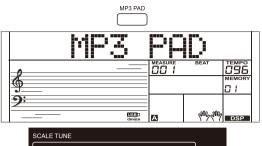
1. MP3 PAD control buttons

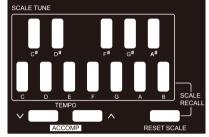
[C], [C#], [D], [D#], [E], [F], [F#], [G], [G#], [A], [A#], [B] In MP3 PAD mode, press one of the Scale Tune buttons [C]-[B] to play back the corresponding MP3 from USB flash drive. During playback, the corresponding button LED will blink.

2. MP3 PAD file names

MP3 PAD files on USB flash drive should be named as below: "File Name 1" to "File Name 4" can be recognized, but "File Name 1" has priority. When the corresponding audio file is recognized, the related button LED will be lit.

Button	File Name 1	File Name 2	File Name 3	File Name 4
[C]	PAD_C.wav	PAD_1.wav	PAD_C.mp3	PAD_1.mp3
[C#]	PAD_C#.wav	PAD_2.wav	PAD_C#.mp3	PAD_2.mp3
[D]	PAD_D.wav	PAD_3.wav	PAD_D.mp3	PAD_3.mp3
[D#]	PAD_D#.wav	PAD_4.wav	PAD_D#.m03	PAD_4.mp3
[E]	PAD_E.wav	PAD_5.wav	PAD_E.mp3	PAD_5.mp3
[F]	PAD_F.wav	PAD_6.wav	PAD_F.mp3	PAD_6.mp3
[F#]	PAD_F#.wav	PAD_7.wav	PAD_F#.mp3	PAD_7.mp3
[G]	PAD_G.wav	PAD_8.wav	PAD_G.mp3	PAD_8.mp3
[G#]	PAD_G#.wav	PAD_9.wav	PAD_G#.mp3	PAD_9.mp3
[A]	PAD_A.wav	PAD_10.wav	PAD_A.mp3	PAD_10.mp3
[A#]	PAD_A#.wav	PAD_11.wav	PAD_A#.m03	PAD_11.mp3
[B]	PAD_B.wav	PAD_12.wav	PAD_B.mp3	PAD_12.mp3





3. MP3 PAD mode

Press and hold one of the MP3 PAD control buttons to enter the corresponding edit mode. Then use the data dial or $[V]/[\Lambda]$ buttons to select "One Shot" mode or "Loop" mode.

Audio files that can be played:

MP3	
Format	MPEG-1 audio layer 3
Sampling Frequency	44.1kHz
Bit Rate	32, 40, 48, 56, 64, 80, 96, 112, 128, 160, 192,
	224, 256, 320 kbps, VBR (Variable Bit Rate)
WAV	
Sampling Frequency	22KHz, 44.1KHz,48KHz
Bit	16bit



Notes:

- 1. Two or more audio files cannot be played at the same time.
- 2. The tempo of an audio file cannot be changed.

Connecting USB Flash Drive

The instrument recognizes USB flash drives (32M to 128G) in FAT32 format. It does not support multi-partitioned USB flash drives. We recommend formatting the USB flash drive on the instrument before using.

Note:

A USB flash drive in FAT32 format supports up to 512 files under its root directory. Exceeding this limit will make it unable to save or record to the USB flash drive.

Playback a song or style from USB Flash Drive

- When in style mode, press the [STYLE] button or press and hold [SHIFT], then press the [USB] button to enter USB Style menu. The LCD shows all styles, and the USB STYLE indicator will be lit.
- 2. When in song mode, press the [SONG] button or press and hold [SHIFT], then press the [USB] button to enter USB Song menu. The LCD shows all MIDI songs and MP3 songs, and the USB SMF or USB MP3 indicator will be lit.
- **3.** Use the data dial or [v] / [^] button to select a song or style.
- **4.** Press the [►/||] button to start playback. You can set to loop play a single song or all songs. Please refer to the Function Menu for details.
- **5.** Press the [►/||] button again to stop playback.

Save a user song to USB Flash Drive

- **1.** Press and hold [SHIFT], then press the [USB FUNCTION] button to enter USB menu. Use the data dial to select "Save MID".
- **2.** Press [^] to save user songs to the root directory of the USB flash drive. The files will be named as "RecSng XX NUB.MIDI".
- **3.** After saving, the LCD will prompt "Save OK!", then return to USB menu.

File Name Description:

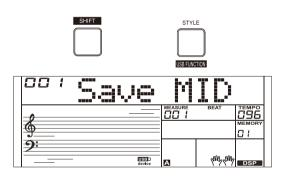
"RecSng_XX" is the user song name and number (corresponding to the user songs on the instrument).

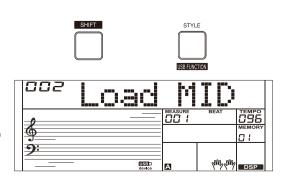
"NUB" is the number of the saved song (01~512).

Load a user song from USB Flash Drive

- **1.** Press and hold [SHIFT], then press the [USB FUNCTION] button to enter USB menu. Use the data dial to select "Load MID".
- 2. Press [^]. The LCD will show all MIDI files (*.mid) under the root directory. Use the data dial to select one.
- 3. Press [^] button. The LCD will show the user songs on the instrument. Use the data dial to select a user song. If the selected user song has data, the LCD will prompt "00X RecSong"; or the LCD will will prompt "No File!" if the user song is blank.







Connecting USB Flash Drive

- 4. Press [^] button. The LCD will prompt "Load OK!". If the selected user song has data, the LCD will prompt "Cover?" Press [^] to confirm loading or press [v] to cancel.
- 5. After loading, the LCD will return to USB menu.

Note:

This operation will overwrite the previous user song on the instrument.

Save a user style to USB Flash Drive

- **1.** Press and hold [SHIFT], then press the [USB FUNCTION] button to enter USB menu. Use the data dial to select "Save STY".
- 2. Press [^] to save user styles to the root directory of the USB flash drive. It will use the same file name when saving to USB flash drive. If the user style is empty, the LCD will prompt "No File!".
- After saving, the LCD will prompt "Save OK!", then return to USB menu.

File Name Description:

If the user styles are using the same file name, when saving to USB flash drive, it will automatically add a numeral at the end of the file name. For example, FILE, FILE 2, FILE 3 etc.

SHIFT STYLE USBRINGTON WEASURE BEAT TEMPO OF SHE MEMORY OF STATE OF STATE OF STATE OF SHE MEMORY OF STATE OF SHE MEMORY O

Load a user style from USB Flash Drive

- Press and hold [SHIFT], then press the [USB FUNCTION] button to enter USB menu. Use the data dial to select "Load STY".
- Press [^]. The LCD will show all style files (*.sty) under the root directory. Use the data dial to select one.
- 3. Press [^] button. The LCD will show the user styles on the instrument. Use the data dial to select a user style. If the selected user style has data, the LCD will show the file name. Or the LCD will prompt "No File!" if the user style is blank.
- 4. Press [^] button. The LCD will prompt "Load OK!". If the selected user style has data, the LCD will prompt "Cover?" Press [^] to confirm loading or press [v] to cancel.
- 5. After loading, the LCD will return to USB menu.

Note:

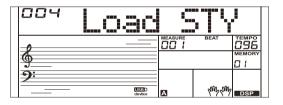
This operation will overwrite the previous user style on the instrument.


Save a user setup to USB Flash Drive

A user setup that can be saved to USB flash drive include: MP3 PAD loop mode, Scale Tune, Octave, Transpose, DSP on/off, Voice R1 number, Voice R2 number, Voice L number, parameters in function menu (except Factory Reset), parameters in mixer menu (except "Perc" to "Accomp5" volumes), and register memory.

While exporting a user setup, the instrument will also export user songs and user styles to the USB flash drive.

- Press and hold [SHIFT], then press the [USB FUNCTION] button to enter USB menu. Use the data dial to select "SaveUset".
- 2. Press [^] to save the current user setup to the root directory of the USB flash drive. The files will be named as "UserSetupX.usp" ("X" indicates the number of the saved user setup).
- After saving, the LCD will prompt "Save OK!", and then return to USB menu.





Load a user setup from USB Flash Drive

- Press and hold [SHIFT], then press the [USB FUNCTION] button to enter USB menu. Use the data dial to select "LoadUset".
- Press [^]. The LCD will show all user setups (*.usp) under the root directory. Use the data dial to select one.
- 3. Press [^] button. The LCD will show "Sure?"
- 4. Press [^] button. The selected user setup will be loaded to the instrument. The user songs and user styles related to this user setup will also be loaded to the instrument.
- After loading, the LCD will prompt "Load OK!", and then return to USB menu.


006	Load		5 ⊜'	.
\$		MEASURE CC 1	BEAT	MEMORY
9:	US3D device	A	an an	DSP

Format USB Flash Drive

- Press and hold [SHIFT], then press the [USB FUNCTION] button to enter USB menu. Use the data dial to select "Format".
- 2. Press [^]. The LCD will prompt "Format?".
- **3.** Press [^] to format the flash drive or press [V] to cancel.
- 4. After formatting, it will return to USB menu.

Notes:

- 1. Formatting will delete all data on the USB flash drive!
- It may take several minutes to format a USB flash drive of large capacity.



MID

With the MIDI functions you can expand your musical possibilities. This section will let you know what MIDI is, and what it can do, as well as how you can use MIDI on your instrument.

What's MIDI?

- 1. MIDI (short for Musical Instrument Digital Interface) allows a wide variety of electronic musical instruments, computers and other related devices to connect and communicate with one another. MIDI carries event messages that specify notation, pitch and velocity, control signals for parameters such as volume, vibrato, audio panning, and program change information to change the voice selections.
- 2. The instrument can output the real-time playback information via MIDI messages and control external MIDI devices. The instrument can also accept incoming MIDI messages and generate sound accordingly.

Note:

This instrument has a USB(DEVICE) terminal, which can be connected to a PC as an MIDI input or MIDI output. This can not be connected with another instrument, unless the instrument has a USB host terminal.

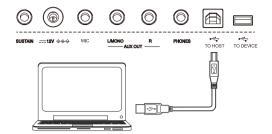
The main application of MIDI

1. Used as a tone generator

This instrument can receive MIDI data from computer, and execute MIDI controls to change channels, change voices, add effect and make sound and so on. Refer to MIDI Implementation Chart for more MIDI controls.

2. Used as a MIDI Keyboard

When you play the keyboard, change the voices or turn the DSP on/off, the instrument will send MIDI data to the computer, which will be saved as records.(It only records your keyboard performance when playing along with accompaniment.) You can edit the records on the computer, such as changing the channels or voices, adding DSP effects. Then play back the records with the instrument or other sound source (such as a sound card). You can play the keyboard along with the playback. Refer to MIDI Implementation Chart for more MIDI controls.



Troubleshooting

Problem	Possible Cause and Solution
The speakers produce a pop sound whenever the power is turned ON or OFF.	This is normal and is no cause for alarm.
No sound when the keyboard is played.	Make sure the master volume is set to an appropriate level. Check if headphones are plugged into the PHONES jack. The R1/R2/L voice volume (Mixer) settings could be set too low. Make sure the voice volumes are set at appropriate levels.
When using a mobile phone, noise is produced.	Using a mobile phone in close proximity to the instrument may produce interference. To prevent this, turn off the mobile phone or use it further away from the instrument.
The auto accompaniment does not play back even Sync is in standby condition and a key is pressed.	You may be trying to start accompaniment by playing a key in the righthand range of the keyboard. To start the accompaniment with Sync Start, make sure to play a key in the left-hand range of the keyboard.
Certain notes sound at wrong pitch.	Make sure that the tuning value is set to 0. Press and hold the [^] and [v] buttons at the same time, then turning the power on will set INSTRUMENT to default.
The Harmony function does not operate.	Please make sure the Harmony function is on. And Harmony cannot be turned on when a drum kit is selected for the voice R1.

Notice:

If you notice any abnormality that cannot be handled, please connect the provider or specified repair agent, and have the instrument inspected by qualified service personnel.

Specifications

Keys

61 Keys with Touch Response, 3 Touch Levels

LCD Display

Multi-functional LCD

Polyphony

256

Voices

706

Styles

347

Demos

0

Songs

160

Tempo 30–280

Panel Memory

32

DSP

Use this feature, you will produce a broader and fuller playing effect

Chord mode

Single-finger, Multi-finger

Chord dictionary

Convenient for users to learn chords

Scale Tune

±50 cents

MP3 PAD

12

Accompaniment/Song Control

Start/Stop, Sync Start, Intro/Ending, Fill A, Fill B,

Record

10 user song, support playback

Control button

Power Switch, Volume Knob, Shift, C, C#, D, D#, E, F, F#, G, G#, A, A#, B, Tempo [v]/[^], (Accomp [v]/[^]), Reset Scale, Mp3 Pad, ▶/||, |◀, ▶|, Metronome (Octave), Mixer (Transpose), Harmony (Sustain), Start/Stop, Sync Start, Intro/Ending, Fill A, Fill B, Chord, Fade, Bank (Record), Store (Play), M1(Dual), M2 (Lower), M3 (Dict.), M4 (DSP), O.T.S. (Touch), Voice (USB), Style (USB Function), Song, Piano (Function), Demo, [v], [^], Data Dial

Connectors

SUSTAIN, DC IN, MIC, AUX OUT (L/MONO, R) PHONES, TO HOST, TO DEVICE

Power Supply

DC 12 V / 2000 mA

6 "AA" size or equivalent alkaline batteries

Speaker

[10cm + 2.5cm] x 2

Amplifier

10W x 2

Dimensions

956 (W) x 360 (D) x 133 (H) mm

Weight

6.2 kg

For the latest information, refer to the Roland website.

^{*} This document explains the specifications of the product at the time that the document was issued.

Voice List

	English Name	LCD Name
PIA		
1	Grand Piano	GrandPno
2	Ballad Piano	BalladP
3	Mellow Piano	MellowP
4	Bright Piano	BrightP
5	Acoustic Piano	AcPiano
6	Acoustic Piano (wide)	AcPianoW
7	Acoustic Piano (dark)	AcPianoD
8	Octave Grand Piano 1	OctPno1
9	Octave Grand Piano 2	OctPno2
10	Piano & Strings	Pno&Str
11	Piano & Pad	Pno&Pad
12	Piano & Choir	Pno&Cho
13	Piano & EP	Pno&EP
14	Piano & Vibraphone	Pno&Vib
15	Harpsichord 1	Harpsi1
16	Harpsichord 2	Harpsi2
17	Harpsichord (octave mix)	HarpsiO
18	Harpsichord (wide)	HarpsiW
19	Harpsichord (with key off)	HarpsiOf
20	Honky Tonk Piano 1	HnyTonk1
21	Honky Tonk Piano 2	HnyTonk2
22	Honky Tonk Piano (wide)	HnyTonkW
23	Honky Tonk Piano (dark)	HnyTonkD
24	Electric Grand Piano 1	E.Grand1
25	Electric Grand Piano 2	E.Grand2
26	Electric Grand Piano (wide)	E.GrandW
27	Electric Grand Piano (dark)	E.GrandD
28	Detuned Electric Piano 1	DetunEP1
29	Detuned Electric Piano 2	DetunEP2
30	Electric Piano 1	E.Piano1
31	Electric Piano 2	E.Piano2
32	Electric Piano 3	E.Piano3
33	Electric Piano 4	E.Piano4
34	Electric Piano 1 (velocity mix)	E.PnoV1
35	Electric Piano 2 (velocity mix)	E.PnoV2
36	60's Electric Piano	60'sEP
37	EP Legend	EPLegend
38	Phase EP	PhaseEP
39	Clavi 1	Clavi1
40	Clavi 2	Clavi2
41	Phase Clavi	PhaseClv
42	Wah Clavi	WahClv
43	Pulse Clavi	PluseClv
44	Dream EP	DreamEP
45	Tremolo EP	TremoEP
46	Funk EP	FunkEP
47	Warm EP	WarmEP
48	Choir EP	ChoirEP
49	Wah EP	WahEP
50	Modern EP	ModernEP
51	EP Pad	EPPad
	ROMATIC PERCUSSION	Liiau
52	Celesta 1	Celesta1
53	Celesta 2	Celesta 2
00	001001U L	COICGIUL

54	Celesta 3	Celesta3		
55	Glockenspiel 1	Glocken1		
56	Glockenspiel 2	Glocken2		
57	Glockenspiel 3	Glocken3		
58	Music Box 1	MuscBox1		
59	Music Box 2	MuscBox2		
60	Music Box 3	MuscBox3		
61	Vibraphone 1	Vibra1		
62	Vibraphone 2	Vibra2		
63	Vibraphone (wide)	VibraW		
64	Marimba 1	Marimba1		
65	Marimba 2	Marimba2		
66	Marimba (wide)	MarimbaW		
67	Xylophone 1	Xylopho1		
68	Xylophone 2	Xylopho2		
69	Xylophone 3	Xylopho3		
70	Tubular Bells 1	TubulBe1		
71	Tubular Bells 2	TubulBe2		
72	Church Bell	ChurBell		
73	Carillon	Carillon		
74	Dulcimer 1	Dulcime1		
75	Dulcimer 2	Dulcime2		
76	Santur	Santur		
ORG	I .	Santui		
77	Italian 60's Organ	60'sOran		
78	Drawbar Organ 1	60'sOrgn DrawOrg1		
79	-			
	Drawbar Organ 2	DrawOrg2		
80	Drawbar Organ 3	DrawOrg3		
81	Detuned Drawbar Organ	DeDraOrg		
82	Detuned Percussive Organ	DePerOrg		
83	Percussive Organ 1	PercOrg1		
84	Percussive Organ 2	PercOrg2		
85	Percussive Organ 3	PercOrg3		
86	70's Percussive Organ	70'sPcOr		
87	Rock Organ 1	RockOrg1		
88	Rock Organ 2	RockOrg2		
89	Rock Organ 3	RockOrg3		
90	Church Organ 1	ChurOrg1		
91	Church Organ 2	ChurOrg2		
92	Church Organ 3	ChurOrg3		
93	Church Organ (octave mix)	ChurOrgO		
94	Detuned Church Organ	DeChuOrg		
95	Reed Organ 1	ReedOrg1		
96	Reed Organ 2	ReedOrg2		
97	Rotary Organ	RotyOrgn		
98	Puff Organ	PuffOrgn		
99	Accordion 1	Acordin1		
100	Accordion 2	Acordin2		
101	Accordion 3	Acordin3		
102	Harmonica 1	Harmnic1		
103	Harmonica 2	Harmnic2		
104	Harmonica 3	Harmnic3		
105	Tango Accordion 1	TangAcd1		
106	Tango Accordion 2	TangAcd2		
	GUITAR			
107	Acoustic Guitar (nylon) 1	NylonGt1		
	(,,,,,,,	1 7		

108	Acoustic Guitar (nylon) 2	NylonGt2
109	Acoustic Guitar (nylon) 3	NylonGt3
110	Acoustic Guitar (nylon + key off)	NylGtrOf
111	Ukulele	Ukulele
112	Acoustic Guitar (steel) 1	SteelGt1
113	Acoustic Guitar (steel) 2	SteelGt2
114	12-Strings Guitar	12StrGtr
115	Mandolin 1	Mandoli1
116	Mandolin 2	Mandoli2
117	Steel Guitar with Body Sound	SteelBdy
118	Electric Guitar (jazz) 1	JazzGtr1
119	Electric Guitar (jazz) 2	JazzGtr2
120	Electric Guitar (pedal steel)	PedalGtr
121	Electric Guitar (clean) 1	CleanGt1
122	Electric Guitar (clean) 2	CleanGt2
123	Electric Guitar (detuned clean)	DetClnGt
124	Mid Tone Guitar	MidTonGt
125	Electric Guitar (muted) 1	MutedGt1
126	Electric Guitar (muted) 2	MutedGt2
127	Electric Guitar (funky cutting)	FunkGt
128	Electric Guitar (muted velo-sw)	MutVelGt
129	Jazz Man	
		JazzMan Overdriv4
130	Overdriven Guitar 1	Ovrdriv1
131	Overdriven Guitar 2	Ovrdriv2
132	Guitar Pinch	GtPinch
133	Distortion Guitar 1	DistGtr1
134	Distortion Guitar 2	DistGtr2
135	Distortion Guitar (with feedback)	FeedbkGt
136	Guitar Feedback	GtrFedbk
137	Distorted Rhythm Guitar	DistRyth
138	Guitar Harmonics 1	GtrHarm1
139	Guitar Harmonics 2	GtHarmo2
140	Velocity Nylon Guitar	NylnGtVe
BAS		
141	Acoustic Bass 1	AcoBass1
142	Acoustic Bass 2	AcoBass2
143	Wah Bass	WahBass
144	Electric Bass (finger)	FngrBass
145	Finger Slap Bass	FngrSlap
146	Electric Bass (pick) 1	PickBas1
147	Electric Bass (pick) 2	PickBas2
148	Fretless Bass 1	Fretles1
149	Fretless Bass 2	Fretles2
150	Slap Bass 1	SlapBas1
151	Slap Bass 2	SlapBas2
152	Slap Bass 3	SlapBas3
153	Slap Bass 4	SlapBas4
154	Synth Bass 1	SynBass1
155	Synth Bass 2	SynBass2
156	Synth Bass 3	SynBass3
157	Synth Bass 4	SynBass4
158	Warm Synth Bass	WarmBass
159	Rsonance SynBass	ResoBass
160	Clavi Bass	ClavBass
161	Hammer	Hammer
	I.	1

162	Attack Pass	AtackPas
163	Attack Bass	AtackBas PubbBas1
164	Synth Bass (rubber) 1	RubbBas1
165	Synth Bass (rubber) 2	RubbBas2
	Attack Pulse NGS & ORCHESTRAL	AtackPls
166		Minlind
167	Violin 1	Violin1
	Violin 2	Violin2
168 169	Violin (slow attack)	SIViolin
170	Viola 1	Viola1
171	Viola 2	Viola2
172	Cello 1	Cello1
173	Cello 2	Cello2
174	Contrabass 1	Contrbs1
175	Contrabass 2	Contrbs2
176	Tremolo Strings 1	TremStr1
177	Tremolo Strings 2	TremStr2
178	Tremolo Strings 3	TremStr3
179	Pizzicato Strings 1	PizzStr1
180	Pizzicato Strings 2	PizzStr2
181	Orchestral Harp 1	Harp1
182	Orchestral Harp 2	Harp2
183	Yang Chin Timpani 1	YangChin
184	<u>'</u>	Timpani1 Timpani2
185	Timpani 2	'
186	String Ensembles 1	Strings1
187	String Ensembles 2	Strings2
188	String Ensembles 3	Strings3
189	String Ensembles 4	Strings4
190	Strings & Brass	Str&Bras 60'sStr
191	60's Strings Synth Strings 1	SynStrs1
192	Synth Strings 2	SynStrs2
193	Synth Strings 3	SynStrs3
194	Synth Strings 4	SynStrs4
195	Synth Strings 5	SynStrs5
196	Choir Aahs 1	ChorAah1
197	Choir Aahs 2	ChorAah2
198	Choir Aahs 3	ChorAah3
199	Voice Oohs 1	VoicOoh1
200	Voice Oohs 2	VoicOoh2
201	Humming	Humming
202	Analog Voice	AnaVoice
203	Synth Voice 1	SynVoic1
204	Synth Voice 2	SynVoic2
205	Orchestra Hit 1	OrchHit1
206	Orchestra Hit 2	OrchHit2
207	Bass Hit Plus	BassHit
208	6th Hit	6thHit
209	Euro Hit	EuroHit
BRA		
210	Trumpet 1	Trumpet1
211	Trumpet 2	Trumpet2
212	Dark Trumpet	DarkTrp
213	Trombone 1	Trmbone1
214	Trombone 2	Trmbone2
L	<u>'</u>	1

Voice List

215 Trombone 3 Trmbone3 216 Bright Trombone BritBone 217 Tuba 1 Tuba1 218 Tuba 2 Tuba2 219 Muted Trumpet 1 MuteTrp1 220 Muted Trumpet 2 MuteTrp3 221 Muted Trumpet 3 MuteTrp3 222 French Horn 1 FrHom1 223 French Horn 2 FrHom2 24 French Horn 3 FrHom3 25 Brass Section 1 Brass 1 226 Brass Section 2 Brass 3 228 Brass Section 3 Brass 3 229 Synth Brass 1 SynBras1 229 Synth Brass 2 SynBras2 230 Synth Brass 3 SynBras3 231 Synth Brass 4 SynBras3 232 Synth Brass 5 SynBras4 233 Synth Brass 6 SynBras5 233 Synth Brass 7 SynBras6 234 Synth Brass 8 SynBras7 235 <th></th> <th></th> <th></th>			
217 Tuba 1 Tuba2 218 Tuba 2 Tuba2 219 Muted Trumpet 1 MuteTrp1 220 Muted Trumpet 2 MuteTrp2 221 Muted Trumpet 3 MuteTrp3 222 French Horn 1 FrHorn1 223 French Horn 2 FrHorn2 224 French Horn 3 FrHorn3 225 Brass Section 1 Brass 1 226 Brass Section 2 Brass 2 227 Brass Section 3 Brass 3 228 Synth Brass 1 SynBras1 229 Synth Brass 1 SynBras1 229 Synth Brass 2 SynBras2 230 Synth Brass 3 SynBras3 231 Synth Brass 4 SynBras4 232 Synth Brass 5 SynBras5 233 Synth Brass 6 SynBras6 234 Synth Brass 7 SynBras8 235 Synth Brass 8 SynBras8 236 Analog Synth Brass 1 AnaBras1	-		
218 Tuba 2 Tuba2 219 Muted Trumpet 1 MuteTrp1 220 Muted Trumpet 2 MuteTrp2 221 Muted Trumpet 3 MuteTrp3 222 French Horn 1 FrHorn1 223 French Horn 2 FrHorn3 224 French Horn 3 FrHorn3 225 Brass Section 1 Brass1 226 Brass Section 2 Brass2 227 Brass Section 3 Brass3 228 Synth Brass 1 SynBras1 229 Synth Brass 2 SynBras2 230 Synth Brass 3 SynBras2 230 Synth Brass 4 SynBras3 231 Synth Brass 5 SynBras4 232 Synth Brass 6 SynBras6 234 Synth Brass 7 SynBras7 235 Synth Brass 8 SynBras8 236 Analog Synth Brass 1 AnaBras1 237 Analog Synth Brass 2 AnaBras2 238 Analog Synth Brass 3 AnaBras2		-	BritBone
219 Muted Trumpet 1 MuteTrp1 220 Muted Trumpet 2 MuteTrp2 221 Muted Trumpet 3 MuteTrp3 222 French Horn 1 FrHorn1 223 French Horn 2 FrHorn2 224 French Horn 3 FrHorn3 225 Brass Section 1 Brass1 226 Brass Section 2 Brass2 227 Brass Section 3 Brass3 228 Synth Brass 1 SynBras1 229 Synth Brass 2 SynBras2 230 Synth Brass 3 SynBras2 230 Synth Brass 4 SynBras3 231 Synth Brass 5 SynBras4 232 Synth Brass 6 SynBras6 234 Synth Brass 7 SynBras8 235 Synth Brass 8 SynBras8 236 Analog Synth Brass 1 AnaBras3 237 Analog Synth Brass 2 AnaBras3 238 Analog Synth Brass 3 AnaBras3 239 Rock Brass 1 RockBrs1	17 1	Tuba 1	Tuba1
220 Muted Trumpet 3 MuteTrp3 221 Muted Trumpet 3 MuteTrp3 222 French Horn 1 FrHorn1 223 French Horn 2 FrHorn2 224 French Horn 3 FrHorn3 225 Brass Section 1 Brass1 226 Brass Section 2 Brass2 227 Brass Section 3 Brass3 228 Synth Brass 1 SynBras3 229 Synth Brass 2 SynBras2 230 Synth Brass 3 SynBras2 230 Synth Brass 4 SynBras3 231 Synth Brass 5 SynBras4 232 Synth Brass 6 SynBras5 233 Synth Brass 6 SynBras6 234 Synth Brass 8 SynBras7 235 Synth Brass 8 SynBras7 236 Analog Synth Brass 1 AnaBras3 237 Analog Synth Brass 2 AnaBras2 238 Analog Synth Brass 3 AnaBras3 239 Rock Brass 2 RockBrs1 </td <td>18 1</td> <td>Tuba 2</td> <td>Tuba2</td>	18 1	Tuba 2	Tuba2
221 Muted Trumpet 3 MuteTrp3 222 French Horn 1 FrHorn1 223 French Horn 2 FrHorn2 224 French Horn 3 FrHorn3 225 Brass Section 1 Brass1 226 Brass Section 2 Brass2 227 Brass Section 3 Brass3 228 Synth Brass 1 SynBras1 229 Synth Brass 2 SynBras2 230 Synth Brass 3 SynBras2 230 Synth Brass 3 SynBras3 231 Synth Brass 4 SynBras4 232 Synth Brass 6 SynBras5 233 Synth Brass 6 SynBras6 234 Synth Brass 7 SynBras7 235 Synth Brass 8 SynBras8 236 Analog Synth Brass 1 AnaBras2 238 Analog Synth Brass 2 AnaBras2 238 Analog Synth Brass 3 AnaBras3 239 Rock Brass 1 RockBrs1 240 Rock Brass 2 RockBrs2	19 N	Muted Trumpet 1	MuteTrp1
222 French Horn 1 FrHom1 223 French Horn 2 FrHorn2 224 French Horn 3 FrHorn3 225 Brass Section 1 Brass1 226 Brass Section 2 Brass2 227 Brass Section 3 Brass3 228 Synth Brass 1 SynBras1 229 Synth Brass 2 SynBras2 230 Synth Brass 3 SynBras2 230 Synth Brass 4 SynBras3 231 Synth Brass 5 SynBras6 232 Synth Brass 6 SynBras6 233 Synth Brass 7 SynBras6 234 Synth Brass 8 SynBras7 235 Synth Brass 8 SynBras8 236 Analog Synth Brass 1 AnaBras3 237 Analog Synth Brass 2 AnaBras3 238 Analog Synth Brass 3 AnaBras3 239 Rock Brass 1 RockBrs1 240 Rock Brass 2 RockBrs2 241 Funny 1 Funny 1	20 N	Muted Trumpet 2	MuteTrp2
223 French Horn 3 FrHorn3 224 French Horn 3 FrHorn3 225 Brass Section 1 Brass1 226 Brass Section 2 Brass2 227 Brass Section 3 Brass3 228 Synth Brass 1 SynBras1 229 Synth Brass 2 SynBras2 230 Synth Brass 3 SynBras2 230 Synth Brass 3 SynBras3 231 Synth Brass 4 SynBras4 232 Synth Brass 5 SynBras5 233 Synth Brass 6 SynBras6 234 Synth Brass 7 SynBras6 234 Synth Brass 8 SynBras8 235 Synth Brass 8 SynBras8 236 Analog Synth Brass 1 AnaBras1 237 Analog Synth Brass 2 AnaBras2 238 Analog Synth Brass 3 AnaBras2 238 Analog Synth Brass 3 AnaBras2 239 Rock Brass 1 RockBrs1 240 Rock Brass 2 RockBrs	21 N	Muted Trumpet 3	MuteTrp3
224 French Horn 3 FrHorn3 225 Brass Section 1 Brass1 226 Brass Section 2 Brass2 227 Brass Section 3 Brass3 228 Synth Brass 1 SynBras1 229 Synth Brass 2 SynBras2 230 Synth Brass 3 SynBras3 231 Synth Brass 4 SynBras3 232 Synth Brass 5 SynBras4 232 Synth Brass 5 SynBras5 233 Synth Brass 6 SynBras6 234 Synth Brass 7 SynBras8 236 Analog Synth Brass 1 AnaBras1 237 Analog Synth Brass 2 AnaBras2 238 Analog Synth Brass 3 AnaBras2 238 Analog Synth Brass 3 AnaBras2 239 Rock Brass 1 RockBrs1 240 Rock Brass 2 RockBrs1 241 Funny 1 Funny 2 242 Funny 2 Funny 2 243 French Horn FrHorn	22 F	French Horn 1	FrHorn1
225 Brass Section 1 Brass2 226 Brass Section 2 Brass2 227 Brass Section 3 Brass3 228 Synth Brass 1 SynBras1 229 Synth Brass 2 SynBras2 230 Synth Brass 3 SynBras3 231 Synth Brass 4 SynBras3 232 Synth Brass 5 SynBras4 232 Synth Brass 6 SynBras5 233 Synth Brass 6 SynBras6 234 Synth Brass 7 SynBras6 234 Synth Brass 8 SynBras8 236 Analog Synth Brass 1 AnaBras1 237 Analog Synth Brass 2 AnaBras2 238 Analog Synth Brass 3 AnaBras3 239 Rock Brass 1 RockBrs1 240 Rock Brass 2 RockBrs1 241 Funny 1 Funny1 242 Funny 2 Funny2 243 French Horn FrHorn REED SprnSax1 SprnSax2	23 F	French Horn 2	FrHorn2
226 Brass Section 2 Brass 3 227 Brass Section 3 Brass 3 228 Synth Brass 1 SynBras1 229 Synth Brass 2 SynBras2 230 Synth Brass 3 SynBras3 231 Synth Brass 4 SynBras4 232 Synth Brass 5 SynBras5 233 Synth Brass 6 SynBras6 234 Synth Brass 7 SynBras7 235 Synth Brass 8 SynBras8 236 Analog Synth Brass 1 AnaBras1 237 Analog Synth Brass 2 AnaBras2 238 Analog Synth Brass 3 AnaBras2 238 Analog Synth Brass 3 AnaBras2 238 Analog Synth Brass 2 AnaBras2 238 Analog Synth Brass 3 AnaBras2 239 Rock Brass 1 RockBrs1 240 Rock Brass 2 RockBrs2 241 Funny 1 Funny1 242 Funny 2 Funny2 243 French Horn FrHorn<	24 F	French Horn 3	FrHorn3
227 Brass Section 3 Brass 3 228 Synth Brass 1 SynBras1 229 Synth Brass 2 SynBras2 230 Synth Brass 3 SynBras3 231 Synth Brass 4 SynBras4 232 Synth Brass 5 SynBras5 233 Synth Brass 6 SynBras6 234 Synth Brass 7 SynBras7 235 Synth Brass 8 SynBras8 236 Analog Synth Brass 1 AnaBras1 237 Analog Synth Brass 2 AnaBras2 238 Analog Synth Brass 3 AnaBras3 239 Rock Brass 1 RockBrs1 240 Rock Brass 1 RockBrs1 240 Rock Brass 2 RockBrs2 241 Funny 1 Funny 2 242 Funny 2 Funny 2 243 French Horn FrHorn REED 244 Soprano Sax 1 SprnSax1 245 Soprano Sax 2 SprnSax3 247 Alto Sax 3 AltoSax1 248 Alto Sax 3 AltoSax2 </td <td>25 E</td> <td>Brass Section 1</td> <td>Brass1</td>	25 E	Brass Section 1	Brass1
228 Synth Brass 1 SynBras2 229 Synth Brass 2 SynBras2 230 Synth Brass 3 SynBras3 231 Synth Brass 4 SynBras4 232 Synth Brass 5 SynBras5 233 Synth Brass 6 SynBras6 234 Synth Brass 7 SynBras6 235 Synth Brass 8 SynBras8 236 Analog Synth Brass 1 AnaBras1 237 Analog Synth Brass 2 AnaBras2 238 Analog Synth Brass 3 AnaBras3 239 Rock Brass 1 RockBrs1 240 Rock Brass 2 RockBrs1 240 Rock Brass 2 RockBrs2 241 Funny 1 Funny1 242 Funny 2 Funny2 243 French Horn FrHorn REED SprnSax1 244 Soprano Sax 1 SprnSax3 247 Alto Sax 2 SprnSax3 247 Alto Sax 3 Alto Sax 2 248 A	26 E	Brass Section 2	Brass2
229 Synth Brass 2 SynBras2 230 Synth Brass 3 SynBras3 231 Synth Brass 4 SynBras4 232 Synth Brass 5 SynBras5 233 Synth Brass 6 SynBras6 234 Synth Brass 7 SynBras6 235 Synth Brass 8 SynBras8 236 Analog Synth Brass 1 AnaBras1 237 Analog Synth Brass 2 AnaBras2 238 Analog Synth Brass 3 AnaBras3 239 Rock Brass 1 RockBrs1 240 Rock Brass 2 RockBrs2 241 Funny 1 Funny1 242 Funny 2 Funny2 243 French Horn FrHorn REED SprnSax1 244 Soprano Sax 1 SprnSax2 245 Soprano Sax 3 SprnSax3 247 Alto Sax 1 AltoSax1 248 Alto Sax 2 AltoSax2 249 Alto Sax 3 TenoSax1 251 Tenor	27 E	Brass Section 3	Brass3
230 Synth Brass 3 SynBras3 231 Synth Brass 4 SynBras4 232 Synth Brass 5 SynBras5 233 Synth Brass 6 SynBras6 234 Synth Brass 7 SynBras7 235 Synth Brass 8 SynBras8 236 Analog Synth Brass 1 AnaBras1 237 Analog Synth Brass 2 AnaBras2 238 Analog Synth Brass 3 AnaBras2 239 Rock Brass 1 RockBrs1 240 Rock Brass 2 RockBrs1 240 Rock Brass 2 RockBrs2 241 Funny 1 Funny1 242 Funny 2 Funny2 243 French Horn FrHorn REED Presch SprnSax1 244 Soprano Sax 1 SprnSax2 245 Soprano Sax 2 SprnSax3 247 Alto Sax 1 AltoSax1 248 Alto Sax 2 AltoSax2 249 Alto Sax 3 TenoSax1 251 Tenor Sax 2 TenoSax2 252 Tenor Sax 3 </td <td>28 8</td> <td>Synth Brass 1</td> <td>SynBras1</td>	28 8	Synth Brass 1	SynBras1
231 Synth Brass 4 SynBras5 232 Synth Brass 5 SynBras5 233 Synth Brass 6 SynBras6 234 Synth Brass 7 SynBras8 235 Synth Brass 8 SynBras8 236 Analog Synth Brass 1 AnaBras1 237 Analog Synth Brass 2 AnaBras2 238 Analog Synth Brass 3 AnaBras2 238 Analog Synth Brass 2 AnaBras2 238 Analog Synth Brass 3 AnaBras2 239 Rock Brass 1 RockBrs1 240 Rock Brass 2 RockBrs1 241 Funny 1 Funny 1 242 Funny 2 Funny 2 243 French Horn FrHorn REED Press SprnSax1 244 Soprano Sax 1 SprnSax2 245 Soprano Sax 3 Sp	29 8	Synth Brass 2	SynBras2
232 Synth Brass 5 SynBras5 233 Synth Brass 6 SynBras6 234 Synth Brass 7 SynBras7 235 Synth Brass 8 SynBras8 236 Analog Synth Brass 1 AnaBras1 237 Analog Synth Brass 2 AnaBras2 238 Analog Synth Brass 3 AnaBras3 239 Rock Brass 1 RockBrs1 240 Rock Brass 2 RockBrs1 240 Rock Brass 2 RockBrs2 241 Funny 1 Funny1 242 Funny 2 Funny2 243 French Horn FrHorn REED French Horn FrHorn REED SprnSax1 SprnSax2 244 Soprano Sax 1 SprnSax3 247 Alto Sax 2 SprnSax3 247 Alto Sax 3 AltoSax4 248 Alto Sax 3 AltoSax3 250 Tenor Sax 1 TenoSax1 251 Tenor Sax 2 TenoSax3 253	30 8	Synth Brass 3	SynBras3
233 Synth Brass 6 SynBras6 234 Synth Brass 7 SynBras7 235 Synth Brass 8 SynBras8 236 Analog Synth Brass 1 AnaBras1 237 Analog Synth Brass 2 AnaBras2 238 Analog Synth Brass 3 AnaBras3 239 Rock Brass 1 RockBrs1 240 Rock Brass 2 RockBrs2 241 Funny 1 Funny1 242 Funny 2 Funny2 243 French Horn FrHorn REED SprnSax1 SprnSax1 244 Soprano Sax 2 SprnSax2 245 Soprano Sax 3 SprnSax3 247 Alto Sax 1 AltoSax1 248 Alto Sax 2 AltoSax2 249 Alto Sax 3 AltoSax3 250 Tenor Sax 1 TenoSax1 251 Tenor Sax 2 TenoSax2 252 Tenor Sax 3 TenoSax2 253 Baritone Sax 1 BariSax3 254 </td <td>31 8</td> <td>Synth Brass 4</td> <td>SynBras4</td>	31 8	Synth Brass 4	SynBras4
233 Synth Brass 6 SynBras6 234 Synth Brass 7 SynBras7 235 Synth Brass 8 SynBras8 236 Analog Synth Brass 1 AnaBras1 237 Analog Synth Brass 2 AnaBras2 238 Analog Synth Brass 3 AnaBras3 239 Rock Brass 1 RockBrs1 240 Rock Brass 2 RockBrs2 241 Funny 1 Funny1 242 Funny 2 Funny2 243 French Horn FrHorn REED SprnSax1 SprnSax1 244 Soprano Sax 2 SprnSax2 245 Soprano Sax 3 SprnSax3 247 Alto Sax 1 AltoSax1 248 Alto Sax 2 AltoSax2 249 Alto Sax 3 AltoSax3 250 Tenor Sax 1 TenoSax1 251 Tenor Sax 2 TenoSax2 252 Tenor Sax 3 TenoSax2 253 Baritone Sax 1 BariSax3 254 </td <td>32 5</td> <td>Synth Brass 5</td> <td>SynBras5</td>	32 5	Synth Brass 5	SynBras5
234 Synth Brass 7 SynBras7 235 Synth Brass 8 SynBras8 236 Analog Synth Brass 1 AnaBras1 237 Analog Synth Brass 2 AnaBras2 238 Analog Synth Brass 3 AnaBras3 239 Rock Brass 1 RockBrs1 240 Rock Brass 2 RockBrs2 241 Funny 1 Funny1 242 Funny 2 Funny2 243 French Horn FrHorn REED 244 Soprano Sax 1 SprnSax1 245 Soprano Sax 2 SprnSax2 246 Soprano Sax 3 SprnSax3 247 Alto Sax 1 AltoSax1 248 Alto Sax 2 AltoSax2 249 Alto Sax 3 AltoSax3 250 Tenor Sax 1 TenoSax1 251 Tenor Sax 2 TenoSax2 252 Tenor Sax 3 TenoSax3 253 Baritone Sax 1 BariSax3 256 Oboe 1	_	•	
235 Synth Brass 8 SynBras8 236 Analog Synth Brass 1 AnaBras1 237 Analog Synth Brass 2 AnaBras2 238 Analog Synth Brass 3 AnaBras3 239 Rock Brass 1 RockBrs1 240 Rock Brass 2 RockBrs2 241 Funny 1 Funny1 242 Funny 2 Funny2 243 French Horn FrHorn REED SprnSax1 SprnSax1 244 Soprano Sax 2 SprnSax2 245 Soprano Sax 3 SprnSax3 247 Alto Sax 1 AltoSax1 248 Alto Sax 2 AltoSax2 249 Alto Sax 3 AltoSax3 250 Tenor Sax 1 TenoSax1 251 Tenor Sax 2 TenoSax2 252 Tenor Sax 3 TenoSax3 253 Baritone Sax 1 BariSax1 254 Baritone Sax 3 BariSax3 255 Baritone Sax 3 BariSax3 256	_	,	_ ·
236 Analog Synth Brass 1 AnaBras1 237 Analog Synth Brass 2 AnaBras2 238 Analog Synth Brass 3 AnaBras3 239 Rock Brass 1 RockBrs1 240 Rock Brass 2 RockBrs2 241 Funny 1 Funny1 242 Funny 2 Funny2 243 French Horn FrHorn REED SprnSax1 SprnSax1 244 Soprano Sax 1 SprnSax2 245 Soprano Sax 2 SprnSax3 247 Alto Sax 1 AltoSax1 248 Alto Sax 2 AltoSax3 250 Tenor Sax 1 TenoSax1 251 Tenor Sax 2 TenoSax2 252 Tenor Sax 3 TenoSax3 253 Baritone Sax 1 BariSax1 254 Baritone Sax 2 BariSax3 255 Baritone Sax 3 BariSax3 256 Oboe 1 Oboe1 257 Oboe 2 Oboe2 258 <td< td=""><td>_</td><td>•</td><td></td></td<>	_	•	
237 Analog Synth Brass 2 AnaBras2 238 Analog Synth Brass 3 AnaBras3 239 Rock Brass 1 RockBrs1 240 Rock Brass 2 RockBrs2 241 Funny 1 Funny1 242 Funny 2 Funny2 243 French Horn FrHorn REED 244 Soprano Sax 1 SprnSax1 245 Soprano Sax 2 SprnSax2 246 Soprano Sax 3 SprnSax3 247 Alto Sax 1 AltoSax1 248 Alto Sax 2 AltoSax2 249 Alto Sax 3 AltoSax3 250 Tenor Sax 1 TenoSax1 251 Tenor Sax 2 TenoSax2 252 Tenor Sax 3 TenoSax3 253 Baritone Sax 1 BariSax1 254 Baritone Sax 2 BariSax3 255 Baritone Sax 3 BariSax3 256 Oboe 1 Oboe2 258 Oboe 3 Oboe3 259 2 Oboes 2 Oboes 260	-	,	_ ·
238 Analog Synth Brass 3 AnaBras3 239 Rock Brass 1 RockBrs1 240 Rock Brass 2 RockBrs2 241 Funny 1 Funny1 242 Funny 2 Funny2 243 French Horn FrHorn REED 244 Soprano Sax 1 SprnSax1 245 Soprano Sax 2 SprnSax2 246 Soprano Sax 3 SprnSax3 247 Alto Sax 1 AltoSax1 248 Alto Sax 2 AltoSax2 249 Alto Sax 3 AltoSax3 250 Tenor Sax 1 TenoSax1 251 Tenor Sax 2 TenoSax2 252 Tenor Sax 3 TenoSax3 253 Baritone Sax 1 BariSax1 254 Baritone Sax 2 BariSax2 255 Baritone Sax 3 BariSax3 256 Oboe 1 Oboe1 257 Oboe 2 Oboe2 258 Oboe 3 Oboe3 259 2 Oboes 2 Oboes 260 English	_		
239 Rock Brass 1 RockBrs1 240 Rock Brass 2 RockBrs2 241 Funny 1 Funny1 242 Funny 2 Funny2 243 French Horn FrHorn REED 244 Soprano Sax 1 SprnSax1 245 Soprano Sax 2 SprnSax2 246 Soprano Sax 3 SprnSax3 247 Alto Sax 1 AltoSax1 248 Alto Sax 2 AltoSax2 249 Alto Sax 3 AltoSax3 250 Tenor Sax 1 TenoSax1 251 Tenor Sax 2 TenoSax2 252 Tenor Sax 3 TenoSax3 253 Baritone Sax 1 BariSax1 254 Baritone Sax 2 BariSax2 255 Baritone Sax 3 BariSax3 256 Oboe 1 Oboe1 257 Oboe 2 Oboe2 258 Oboe 3 Oboe3 259 2 Oboes 2 Oboes 260<			
240 Rock Brass 2 RockBrs2 241 Funny 1 Funny1 242 Funny 2 Funny2 243 French Horn FrHorn REED 244 Soprano Sax 1 SprnSax1 245 Soprano Sax 2 SprnSax2 246 Soprano Sax 3 SprnSax3 247 Alto Sax 1 AltoSax1 248 Alto Sax 2 AltoSax2 249 Alto Sax 3 AltoSax3 250 Tenor Sax 1 TenoSax1 251 Tenor Sax 2 TenoSax2 252 Tenor Sax 3 TenoSax3 253 Baritone Sax 1 BariSax1 254 Baritone Sax 2 BariSax2 255 Baritone Sax 3 BariSax3 256 Oboe 1 Oboe1 257 Oboe 2 Oboe2 258 Oboe 3 Oboe3 259 2 Oboes 2 Oboes 260 English Horn 1 EngHorn1			
241 Funny 1 Funny2 242 Funny 2 Funny2 243 French Horn FrHorn REED French Horn FrHorn 244 Soprano Sax 1 SprnSax1 245 Soprano Sax 2 SprnSax2 246 Soprano Sax 3 SprnSax3 247 Alto Sax 1 AltoSax1 248 Alto Sax 2 AltoSax2 249 Alto Sax 3 AltoSax3 250 Tenor Sax 1 TenoSax1 251 Tenor Sax 2 TenoSax2 252 Tenor Sax 3 TenoSax3 253 Baritone Sax 1 BariSax1 254 Baritone Sax 2 BariSax2 255 Baritone Sax 3 BariSax3 256 Oboe 1 Oboe1 257 Oboe 2 Oboe2 258 Oboe 3 Oboe3 259 2 Oboes 2 Oboes 260 English Horn 1 EngHorn1	_		
242 Funny 2 Funny2 243 French Horn FrHorn REED SprnSax1 SprnSax1 244 Soprano Sax 2 SprnSax2 245 Soprano Sax 3 SprnSax3 246 Soprano Sax 3 SprnSax3 247 Alto Sax 1 AltoSax1 248 Alto Sax 2 AltoSax2 249 Alto Sax 3 AltoSax3 250 Tenor Sax 1 TenoSax1 251 Tenor Sax 2 TenoSax2 252 Tenor Sax 3 TenoSax3 253 Baritone Sax 1 BariSax1 254 Baritone Sax 2 BariSax2 255 Baritone Sax 3 BariSax3 256 Oboe 1 Oboe1 257 Oboe 2 Oboe2 258 Oboe 3 Oboe3 259 2 Oboes 2 Oboes 260 English Horn 1 EngHorn1	-		
243 French Horn FrHorn REED 244 Soprano Sax 1 SprnSax1 245 Soprano Sax 2 SprnSax2 246 Soprano Sax 3 SprnSax3 247 Alto Sax 1 AltoSax1 248 Alto Sax 2 AltoSax2 249 Alto Sax 3 AltoSax3 250 Tenor Sax 1 TenoSax1 251 Tenor Sax 2 TenoSax2 252 Tenor Sax 3 TenoSax3 253 Baritone Sax 1 BariSax1 254 Baritone Sax 2 BariSax2 255 Baritone Sax 3 BariSax3 256 Oboe 1 Oboe1 257 Oboe 2 Oboe2 258 Oboe 3 Oboe3 259 2 Oboes 2 Oboes 260 English Horn 1 EngHorn1		•	
REED 244 Soprano Sax 1 SprnSax1 245 Soprano Sax 2 SprnSax2 246 Soprano Sax 3 SprnSax3 247 Alto Sax 1 AltoSax1 248 Alto Sax 2 AltoSax2 249 Alto Sax 3 AltoSax3 250 Tenor Sax 1 TenoSax1 251 Tenor Sax 2 TenoSax2 252 Tenor Sax 3 TenoSax3 253 Baritone Sax 1 BariSax1 254 Baritone Sax 2 BariSax2 255 Baritone Sax 3 BariSax3 256 Oboe 1 Oboe1 257 Oboe 2 Oboe2 258 Oboe 3 Oboe3 259 2 Oboes 2 Oboes 260 English Horn 1 EngHorn1	-	· · · · · · · · · · · · · · · · · · ·	
244 Soprano Sax 1 SprnSax1 245 Soprano Sax 2 SprnSax2 246 Soprano Sax 3 SprnSax3 247 Alto Sax 1 AltoSax1 248 Alto Sax 2 AltoSax2 249 Alto Sax 3 AltoSax3 250 Tenor Sax 1 TenoSax1 251 Tenor Sax 2 TenoSax2 252 Tenor Sax 3 TenoSax3 253 Baritone Sax 1 BariSax1 254 Baritone Sax 2 BariSax2 255 Baritone Sax 3 BariSax3 256 Oboe 1 Oboe1 257 Oboe 2 Oboe2 258 Oboe 3 Oboe3 259 2 Oboes 2 Oboes 260 English Horn 1 EngHorn1	-		11110111
245 Soprano Sax 2 SprnSax2 246 Soprano Sax 3 SprnSax3 247 Alto Sax 1 AltoSax1 248 Alto Sax 2 AltoSax2 249 Alto Sax 3 AltoSax3 250 Tenor Sax 1 TenoSax1 251 Tenor Sax 2 TenoSax2 252 Tenor Sax 3 TenoSax3 253 Baritone Sax 1 BariSax1 254 Baritone Sax 2 BariSax2 255 Baritone Sax 3 BariSax3 256 Oboe 1 Oboe1 257 Oboe 2 Oboe2 258 Oboe 3 Oboe3 259 2 Oboes 2 Oboes 260 English Horn 1 EngHorn1			CnrnCov1
246 Soprano Sax 3 SprnSax3 247 Alto Sax 1 AltoSax1 248 Alto Sax 2 AltoSax2 249 Alto Sax 3 AltoSax3 250 Tenor Sax 1 TenoSax1 251 Tenor Sax 2 TenoSax2 252 Tenor Sax 3 TenoSax3 253 Baritone Sax 1 BariSax1 254 Baritone Sax 2 BariSax2 255 Baritone Sax 3 BariSax3 256 Oboe 1 Oboe1 257 Oboe 2 Oboe2 258 Oboe 3 Oboe3 259 2 Oboes 2 Oboes 260 English Horn 1 EngHorn1		-	· · · · · · · · · · · · · · · · · · ·
247 Alto Sax 1 AltoSax1 248 Alto Sax 2 AltoSax2 249 Alto Sax 3 AltoSax3 250 Tenor Sax 1 TenoSax1 251 Tenor Sax 2 TenoSax2 252 Tenor Sax 3 TenoSax3 253 Baritone Sax 1 BariSax1 254 Baritone Sax 2 BariSax2 255 Baritone Sax 3 BariSax3 256 Oboe 1 Oboe1 257 Oboe 2 Oboe2 258 Oboe 3 Oboe3 259 2 Oboes 2 Oboes 260 English Horn 1 EngHorn1		•	
248 Alto Sax 2 AltoSax2 249 Alto Sax 3 AltoSax3 250 Tenor Sax 1 TenoSax1 251 Tenor Sax 2 TenoSax2 252 Tenor Sax 3 TenoSax3 253 Baritone Sax 1 BariSax1 254 Baritone Sax 2 BariSax2 255 Baritone Sax 3 BariSax3 256 Oboe 1 Oboe1 257 Oboe 2 Oboe2 258 Oboe 3 Oboe3 259 2 Oboes 2 Oboes 260 English Horn 1 EngHorn1	-	· · · · · · · · · · · · · · · · · · ·	<u> </u>
249 Alto Sax 3 AltoSax3 250 Tenor Sax 1 TenoSax1 251 Tenor Sax 2 TenoSax2 252 Tenor Sax 3 TenoSax3 253 Baritone Sax 1 BariSax1 254 Baritone Sax 2 BariSax2 255 Baritone Sax 3 BariSax3 256 Oboe 1 Oboe1 257 Oboe 2 Oboe2 258 Oboe 3 Oboe3 259 2 Oboes 2 Oboes 260 English Horn 1 EngHorn1	_		
250 Tenor Sax 1 TenoSax1 251 Tenor Sax 2 TenoSax2 252 Tenor Sax 3 TenoSax3 253 Baritone Sax 1 BariSax1 254 Baritone Sax 2 BariSax2 255 Baritone Sax 3 BariSax3 256 Oboe 1 Oboe1 257 Oboe 2 Oboe2 258 Oboe 3 Oboe3 259 2 Oboes 2Oboes 260 English Horn 1 EngHorn1	_		
251 Tenor Sax 2 TenoSax2 252 Tenor Sax 3 TenoSax3 253 Baritone Sax 1 BariSax1 254 Baritone Sax 2 BariSax2 255 Baritone Sax 3 BariSax3 256 Oboe 1 Oboe1 257 Oboe 2 Oboe2 258 Oboe 3 Oboe3 259 2 Oboes 2Oboes 260 English Horn 1 EngHorn1	-		
252 Tenor Sax 3 TenoSax3 253 Baritone Sax 1 BariSax1 254 Baritone Sax 2 BariSax2 255 Baritone Sax 3 BariSax3 256 Oboe 1 Oboe1 257 Oboe 2 Oboe2 258 Oboe 3 Oboe3 259 2 Oboes 2 Oboes 260 English Horn 1 EngHorn1	_		
253 Baritone Sax 1 BariSax1 254 Baritone Sax 2 BariSax2 255 Baritone Sax 3 BariSax3 256 Oboe 1 Oboe1 257 Oboe 2 Oboe2 258 Oboe 3 Oboe3 259 2 Oboes 2Oboes 260 English Horn 1 EngHorn1	_		
254 Baritone Sax 2 BariSax2 255 Baritone Sax 3 BariSax3 256 Oboe 1 Oboe1 257 Oboe 2 Oboe2 258 Oboe 3 Oboe3 259 2 Oboes 20boes 260 English Horn 1 EngHorn1			
255 Baritone Sax 3 BariSax3 256 Oboe 1 Oboe1 257 Oboe 2 Oboe2 258 Oboe 3 Oboe3 259 2 Oboes 20boes 260 English Horn 1 EngHorn1	_		
256 Oboe 1 Oboe 1 257 Oboe 2 Oboe 2 258 Oboe 3 Oboe 3 259 2 Oboes 2 Oboe s 260 English Horn 1 EngHorn 1	_		
257 Oboe 2 Oboe2 258 Oboe 3 Oboe3 259 2 Oboes 2Oboes 260 English Horn 1 EngHorn1			
258 Oboe 3 Oboe3 259 2 Oboes 2Oboes 260 English Horn 1 EngHorn1			
259 2 Oboes 20boes 260 English Horn 1 EngHorn1	_		
260 English Horn 1 EngHorn1	-		
		English Horn 1	EngHorn1
261 English Horn 2 EngHorn2	61 E	English Horn 2	EngHorn2
262 English Horn 3 EngHorn3	-	English Horn 3	EngHorn3
263 2 English Horns 2EngHons	_	2 English Horns	2EngHons
264 Bassoon 1 Bassoon1	64 E	Bassoon 1	Bassoon1
265 Bassoon 2 Bassoon2	65 E	Bassoon 2	Bassoon2
266 Bassoon 3 Bassoon3	66 E	Bassoon 3	Bassoon3
267 2 Bassoons 2Basoons	67 2	2 Bassoons	2Basoons
268 Clarinet 1 Clarine1	68 (Clarinet 1	Clarine1
255 Statistics			J.dillio1

200	Claria et 2	Clarine		
269	Clarinet 2	Clarine2		
270	Clarinet 3	Clarine3		
271 DIDE	271 2 Clarinets 2 Clarins PIPE			
272	T	Discolat		
273	Piccolo 1 Piccolo 2	Piccolo1 Piccolo2		
274	Piccolo 3	Piccolo3		
275	2 Piccolos	2Picolos		
276	Sweet Flute	SweeFlut		
277	Flute 1	Flute1		
278	Flute 2	Flute2		
279	Flute 3	Flute3		
280	2 Flutes	2Flutes		
281	Recorder 1	Recorde1		
282	Recorder 2	Recorde2		
283	2 Recorders	2Records		
284	Pan Flute 1	PanFlut1		
285	Pan Flute 2	PanFlut2		
286	Sweet Pan Flute	SwPanFlu		
287	Blown Bottle 1	Bottle1		
288	Blown Bottle 2	Bottle2		
289	Shakuhachi 1	Shakhch1		
290	Shakuhachi 2	Shakhch2		
291	Whistle 1	Whistle1		
292	Whistle 2	Whistle2		
293	Ocarina 1	Ocarina1		
294	Ocarina 2	Ocarina2		
SYN	TH LEAD			
295	Lead 1 (square) 1	SquarLd1		
296	Lead 1 (square) 2	SquarLd2		
297	Lead 1 (square) 3	SquarLd3		
298	Lead 1b (sine)	SineLead		
299	Lead 2 (sawtooth) 1	SawLead1		
300	Lead 2 (sawtooth) 2	SawLead2		
301	Lead 2 (sawtooth) 3	SawLead3		
302	Lead 2b (saw + pulse)	SawPlsLd		
303	Lead 2c (double sawtooth)	DubSawLd		
304	Lead 2d (sequenced analog) 1	SqAnaLd1		
305	Lead 2d (sequenced analog) 2	SqAnaLd2		
306	Wavy Sawtooth 1	WavySaw1		
307	Bauble Lead	BaubleLd		
308	Super Analog	SuperAna		
309	Lead 3 (calliope) 1	CalipLd1		
310	Lead 3 (calliope) 2	CalipLd2		
311	Lead 4 (chiff) 1	ChiffLd1		
312	Lead 4 (chiff) 2	ChiffLd2		
313	Lead 4 (chiff) 3	ChiffLd3		
314	Lead 4 (chiff) 4	ChiffLd4		
315	Lead 5 (charang) 1	CharaLd1		
316	Lead 5 (charang) 2	CharaLd2		
317	Lead 5 (charang) 3	CharaLd3		
318	Lead 5 (charang) 4	CharaLd4		
319	Lead 5a (wire lead) 1	WireLd1		
320	Lead 5a (wire lead) 2	WireLd2		
321	Lead 6 (voice) 1	VoiceLd1		
322	Lead 6 (voice) 2	VoiceLd2		

Lead 7 (fifths) 1			
325 Lead 8 (bass + lead) 1 BasLead2 326 Lead 8 (bass + lead) 2 BasLead2 327 Lead 8 (bass + lead) 3 BasLead3 328 Lead 8 (soft wri) SffWritLd 329 Massiness Massin 330 Square Square 331 Slow Square Lead SlwSquLd 332 Sine Solo SineSolo 332 Sine Solo SineSolo 333 Lead 1 (square) 4 Squart.d4 334 Thick Square ThickSqu 335 Zoscillators Lead 20sct.d 336 Wavy Sawtooth 2 WavySaw2 337 Analog Lead Anal.ead 338 Big Lead BigLead 339 Fat Lead FatLead 40 PWM 4th Rezz4th 341 Delayed Lead 2 DlyLead2 343 Fifth Lead Fift.ead 344 Corrie Corrie 345 Quint Quint			

	T	
377	Dipolar Pad	DipolPad
378	PWM Pad	PWMPad
379	Warmly Pad	WarmlyPd
380	Horn Pad	HornPad
381	Click Pad	ClickPad
382	Analog Pad	AnalogPd
383	80's Poly Pad	80'sPoly
384	PWM 4th Soft	PWM4thSf
385	Synth Calliope Soft	SynCalSf
386	Soft Vox	SoftVox
387	5th SawWave	5thSaw
388	5th Lead Soft	5thLdSf
389	Slow Square	SISquare
390	New Year Pad	NewYear
391	Space Voice	SpcVoice
392	Rising	Rising
393	Congregate	Congrega
	TH SFX	1 2 2 1 9 2 9 2
394	FX 1 (rain) 1	FXRain1
395	FX 1 (rain) 2	FXRain2
396	FX 2 (soundtrack) 1	Sondtrk1
397	FX 2 (soundtrack) 2	Sondtrk2
398	Prelude	Prelude
399	FX 3 (crystal) 1	Crystal1
400		
400	FX 3 (crystal) 2	Crystal2
	FX 3 (crystal) 3	Crystal3
402	FX 3a (synth mallet)	SynMalet
403	FX 4 (atmosphere) 1	Atmosph1
404	FX 4 (atmosphere) 2	Atmosph2
405	Warm Air	WarmAir
406	FX 5 (brightness) 1	Bright1
407	FX 5 (brightness) 2	Bright2
408	Smog	Smog
409	FX 6 (goblins) 1	Goblins1
410	FX 6 (goblins) 2	Goblins2
411	FX 6 (goblins) 3	Goblins3
412	Choir Bell 1	ChorBel1
413	Choir Bell 2	ChorBel2
414	FX 7 (echoes) 1	Echoes1
415	FX 7 (echoes) 2	Echoes2
416	FX 7 (echoes) 3	Echoes3
417	FX 7b (echo pan)	EchoPan
418	FX 7a (echo bell) 1	EchoBel1
419	FX 7a (echo bell) 2	EchoBel2
420	FX 7a (echo bell) 3	EchoBel3
421	FX 8 (sci-fi) 1	Sci-Fi1
422	FX 8 (sci-fi) 2	Sci-Fi2
423	FX 8 (sci-fi) 3	Sci-Fi3
INDI	A	
424	Harmonium 1	Hrmnium1
425	Harmonium 2	Hrmnium2
426	Harmonium 3	Hrmnium3
427	Sitar 1	Sitar1
428	Sitar Drone	SitarDrn
429	Classic Sitar	ClsSitar
430	Sitar 2	Sitar2
	1	

431 Sitar 3 Sitar 3 432 Detuned Sitar DtnSitar 433 Sitar Glissand GlsSitar 434 Tanpura Tanpura 435 Tanpura Low Tanpura	
433Sitar GlissandGISSitar434TanpuraTanpura435Tanpura LowTanpura	
434TanpuraTanpura435Tanpura LowTanpura	
435 Tanpura Low Tanpura	
436 Tappura Mid	L
436 Tanpura Mid Tanpura	M
437 Sarod Sarod	
438 Santur Ex SanturE	x
439 Santur 1 Santur1	
440 Santur 2 Santur2	
441 Santur 3 Santur3	
442 Mountain Dulcimer MtDulcm	nr
443 India Stroke IndStrok	
444 TablaTarang IndTarng	9
445 Indian Flute 1 IndFlut1	
446 Indian Flute 2 IndFlut2	
447 Sitar 4 Sitar4	
448 Sitar 5 Sitar5	
449 Sitar 6 Sitar6	
INDONESIA	
450 Talempong Talempn	ng
451 Suling HI SulingHI	
452 Suling Hs SulingHs	 S
453 Suling Lv Suling Lv	
VIETNAM	
454 Taj Mahal TajMaha	 il
455 QuDi Vib QuDiVib	
456 Twin Sine TwinSine	e
ORIENTAL	-
457 Accordion c1 Acord.c	1
458 Accordion 4L Acord.4l	L
459 Oud Sad Verd OudSdV	′rd
460 Divan Orn 1 DivanOr	'n
461 NAY 1 NAY1	
462 Kanoun 3 Trm Kanun3	Tr
463 Mizmar Trm V MizmrTr	V
464 Strings Stage StrStage	9
465 Aks-Baglama AksBagl	
466 Ney Ney	
	₹
467 Zurna TR ZurnaTF	
467 Zurna TR Zurna TF 468 Pick Bs Line PickBsL 469 Violin Mono VInMono	
468 Pick Bs Line PickBsL 469 Violin Mono VInMono	
468 Pick Bs Line PickBsL 469 Violin Mono VInMono 470 Truba Truba	SI .
468 Pick Bs Line PickBsL 469 Violin Mono VInMono 470 Truba Truba 471 Bouzuki /Gld Bozuk/G	SI .
468 Pick Bs Line PickBsL 469 Violin Mono VInMono 470 Truba Truba 471 Bouzuki /Gld Bozuk/G TURKEY	
468 Pick Bs Line PickBsL 469 Violin Mono VInMono 470 Truba Truba 471 Bouzuki /Gld Bozuk/G TURKEY 472 Aks-Baglama AksBagl	m
468 Pick Bs Line PickBsL 469 Violin Mono VInMono 470 Truba Truba 471 Bouzuki /Gld Bozuk/G TURKEY 472 Aks-Baglama AksBagl 473 Elk-Baglama ElkBaglr	m n
468 Pick Bs Line PickBsL 469 Violin Mono VInMono 470 Truba Truba 471 Bouzuki /Gld Bozuk/G TURKEY 472 Aks-Baglama AksBagl 473 Elk-Baglama ElkBaglr 474 4st-Elk Bagla 4ElkBglr	m n
468 Pick Bs Line PickBsL 469 Violin Mono VInMono 470 Truba Truba 471 Bouzuki /Gld Bozuk/G TURKEY 472 Aks-Baglama AksBagl 473 Elk-Baglama ElkBaglr 474 4st-Elk Bagla 4ElkBglr 475 Kanun Kanun	m n
468 Pick Bs Line PickBsL 469 Violin Mono VInMono 470 Truba Truba 471 Bouzuki /Gld Bozuk/G TURKEY 472 Aks-Baglama AksBagl 473 Elk-Baglama ElkBaglr 474 4st-Elk Bagla 4ElkBglr 475 Kanun Kanun 476 TR-Klarnet TR-Klrnt	m m m
468 Pick Bs Line PickBsL 469 Violin Mono VInMono 470 Truba Truba 471 Bouzuki /Gld Bozuk/G TURKEY 472 Aks-Baglama AksBagl 473 Elk-Baglama ElkBaglr 474 4st-Elk Bagla 4ElkBglr 475 Kanun Kanun 476 TR-Klarnet TR-Yayli TR-Yayli	m m m
468 Pick Bs Line PickBsL 469 Violin Mono VInMono 470 Truba Truba 471 Bouzuki /Gld Bozuk/G TURKEY 472 Aks-Baglama AksBagl 473 Elk-Baglama ElkBaglr 474 4st-Elk Bagla 4ElkBglr 475 Kanun Kanun 476 TR-Klarnet TR-Klrnt 477 TR-Yayli 478 TR-Keman TR-Kem	m m m
468 Pick Bs Line PickBsL 469 Violin Mono VInMono 470 Truba Truba 471 Bouzuki /Gld Bozuk/G TURKEY 472 Aks-Baglama AksBagl 473 Elk-Baglama ElkBaglr 474 4st-Elk Bagla 4ElkBglr 475 Kanun Kanun 476 TR-Klarnet TR-Klmt 477 TR-Yayli 478 TR-Keman TR-Kem	m m m
468 Pick Bs Line PickBsL 469 Violin Mono VInMono 470 Truba Truba 471 Bouzuki /Gld Bozuk/G TURKEY VINMONO VINMONO 472 Aks-Baglama AksBagl 473 Elk-Baglama ElkBaglr 474 4st-Elk Bagla 4ElkBglr 475 Kanun Kanun 476 TR-Klarnet TR-Klrnt 477 TR-Yayli TR-Yayli 478 TR-Keman TR-Kem 479 UD UD 480 Ney Ney	m m m
468 Pick Bs Line PickBsL 469 Violin Mono VInMono 470 Truba Truba 471 Bouzuki /Gld Bozuk/G TURKEY 472 Aks-Baglama AksBagl 473 Elk-Baglama ElkBaglr 474 4st-Elk Bagla 4ElkBglr 475 Kanun Kanun 476 TR-Klarnet TR-Klernt 477 TR-Yayli 478 TR-Keman TR-Kem	m m m

483	Vib-Zurna-A	VibZrnA	
484	Vib-Zurna-D	VibZrnD	
485	Vib-Zurna-E	VibZrnE	
BRAZIL			
486	Acc. Master	AcMaster	
487	Acc. Classic	AcClasic	
488	Cavaquinho	Cavaqnho	
489	Warm JP STR	WmJP-STR	
490	Blow Alto Vib	BlwAltVb	
491	2600 Sine	2600Sine	
ETH	NIC MISC.		
492	Banjo 1	Banjo1	
493	Banjo 2	Banjo2	
494	Banjo 3	Banjo3	
495	Shamisen 1	Shamise1	
496	Shamisen 2	Shamise2	
497	Shamisen 3	Shamise3	
498	Koto 1	Koto1	
499	Koto 2	Koto2	
500	Taisho Koto	TaishoKt	
501	Kalimba 1	Kalimba1	
502	Kalimba 2	Kalimba2	
503	Kalimba 3	Kalimba3	
504	Bag Pipe 1	BagPipe1	
505	Bag Pipe 2	BagPipe2	
506	Bag Pipe 3	BagPipe3	
507	Fiddle 1	Fiddle1	
508	Fiddle 2	Fiddle2	
509	Fiddle 3	Fiddle3	
510	Shanai 1	Shanai1	
511	Shanai 2	Shanai2	
512	Shanai 3	Shanai3	
PER	CUSSION		
513	Tinkle Bell 1	TnklBel1	
514	Tinkle Bell 2	TnklBel2	
515	Tinkle Bell 3	TnklBel3	
516	Agogo 1	Agogo1	
517	Agogo 2	Agogo2	
518	Agogo 3	Agogo3	
519	Steel Drums 1	StelDrm1	
520	Steel Drums 2	StelDrm2	
521	Steel Drums 3	StelDrm3	
522	Woodblock 1	WodBlok1	
523	Woodblock 2	WodBlok2	
524	Woodblock 3	WodBlok3	
525	Castanets 1	Castant1	
526	Castanets 2	Castant2	
527	Taiko Drum 1	TaikDrm1	
528	Taiko Drum 2	TaikDrm2	
529	Taiko Drum 3	TaikDrm3	
530	Concert Bass Drum 1	ConBsDm1	
531	Concert Bass Drum 2	ConBsDm2	
532	Acoustic Bass Drum	BassDrum	
533	Room Kick	RoomKick	
534	Power Kick	PowrKick	
535	Electric Bass Drum	ElBsDrum	

536	Analog Bass Drum	AnBsDrum
537	Jazz Kick	JazzKick
538	Side Stick	SidStick
539	Analog Rim Shot	AnRiShot
540	Acoustic Snare	A.Snare
541	Room Snare	RomSnare
542	Power Snare	PowSnare
543	Electric Snare	E.Snare
544	Analog Snare	AnaSnare
545	Jazz Snare	JazSnare
546	Brush Tap	BrushTap
547	Concert SD	ConcetSD
548	Hand Clap	HandClap
549	Tom	Tom
550	Room Tom	RoomTom
551	Power Tom	PowerTom
552	Electric Tom	ElecTom
553	Analog Tom	AnaTom
554	Brush Tom	BrushTom
555	Closed Hi-hat	ClosedHH
556	Analog Closed Hi-hat	AnCloHH
557	Pedal Hi-hat	PedalHH
558	Open Hi-hat	OpenHH
559	Crash Cymbal	CrashCym
560	Analog Cymbal	AnaCym
561	Ride Cymbal	RideCym
562	China Cymbal	ChinaCym
563	Ride Bell	RideBell
564	Tambourine	Tambouri
565	Splash Cymbal	SplashCy
566	Cowbell	Cowbell
567	Analog Cowbell	AnaCowbl
568	High Bongo	HiBongo
569	Low Bongo	
570	Mute Hi Conga	LoBongo MuHiCnga
571	•	
	Open Hi Conga	OpHiCnga
572	Low Conga	LowConga
573	Analog Hid Conga	AnHiCnga
574	Analog Mid Conga	AnMiCnga
575	Analog Low Conga	AnLoCnga
576	High Timbale	HiTimbal
577	Low Timbale	LoTimbal
578	Cabasa	Cabasa
579	Maracas	Maracas
580	Analog Maracas	AnMaraca
581	Short Guiro	ShGuiro
582	Long Guiro	LoGuiro
583	Claves	Claves
584	Mute Cuica	MuCuica
585	Open Cuica	OpCuica
586	Mute Triangle	MuTrgle
587	Open Triangle	OpTrgle
588	Shaker	Shaker
589	Mute Surdo	MuSurdo
590	Open Surdo	OpSurdo
591	Melodic Tom 1	MeloTom1

592 Melodic Tom 2 MeloTom2 593 Melodic Tom 3 MeloTom3 594 Synth Drum 1 SynDrum1 595 Synth Drum 2 SynDrum2 596 Rhythm Box Tom RhythBox 597 Electric Drum 1 EleDrum1 598 Electric Drum 2 EleDrum2 599 Reverse Cymbal 1 RevCymb1 600 Reverse Cymbal 2 RevCymb2 597 Reverse Cymbal 1 RevCymb1 600 Reverse Cymbal 2 RevCymb2 598 Reverse Cymbal 2 RevCymb2 599 Reverse Cymbal 2 RevCymb2 600 Reverse Cymbal 2 RevCymb2 600 Reverse Cymbal 2 RevCymb2 600 Reverse Cymbal 2 RevCymb2 601 Guitar Fret Noise 1 FreNoi22 603 Guitar Cutting Noise 2 GICtNo22 603 Guitar Cutting Noise 2 GICtNo22 604 Guitar Cutting Noise 2 GICtNo22 605 <td< th=""><th></th><th></th><th></th></td<>				
594 Synth Drum 1 SynDrum2 596 Synth Drum 2 SynDrum2 596 Rhythm Box Tom Rhythsbox 597 Electric Drum 1 EleDrum2 598 Electric Drum 2 EleDrum2 599 Reverse Cymbal 1 RevCymb1 600 Reverse Cymbal 2 RevCymb2 SFX Total RevCymb2 601 Guitar Fret Noise 1 FreNoiz1 602 Guitar Fret Noise 2 FreNoiz2 603 Guitar Cutting Noise 1 GtCtNoz1 604 Guitar Cutting Noise 2 GtCtNoz2 605 Acoustic Bass String Slap 1 BsStSlp1 606 Acoustic Bass String Slap 2 BsStSlp1 607 Breath Noise 2 BrthNoz2 607 Breath Noise 2 BrthNoz2 607 Breath Noise 2 BrthNoz2 609 Flute Key Click 1 FlKeyCk1 610 Flute Key Click 2 FlKeyCk2 611 Seashore 1 Seashore 1 612	592	Melodic Tom 2	MeloTom2	
595 Synth Drum 2 SynDrum2 596 Rhythm Box Tom RhythBox 597 Electric Drum 1 EleDrum1 598 Electric Drum 2 EleDrum2 599 Reverse Cymbal 1 RevCymb1 600 Reverse Cymbal 2 RevCymb2 SFX FreNoiz1 FreNoiz1 601 Guitar Fret Noise 1 GrCNoz1 602 Guitar Fret Noise 2 FreNoiz2 603 Goustic Bass String Slap 1 BsStSlp1 604 Guitar Cutting Noise 2 GtCtNoz2 605 Acoustic Bass String Slap 2 BsStSlp1 606 Acoustic Bass String Slap 2 BsStSlp2 607 Breath Noise 1 BrthNoz1 608 Flue Key Click 1 FilkeyCk2 609 Flue Key Click 1 FilkeyCk2 611 Seashore 1 Seashor 1 629 Flue Key Click 2 FilkeyCk2 611 Seashore 2 Seashor 2 612 Seashore 2 Seashor 2 613	593	Melodic Tom 3	MeloTom3	
596 Rhythm Box Tom RhythBox 597 Electric Drum 1 EleDrum1 598 Electric Drum 2 EleDrum2 599 Reverse Cymbal 1 RevCymb1 600 Reverse Cymbal 2 RevCymb2 SFX FreNoiz1 RevCymb2 601 Guitar Fret Noise 1 FreNoiz2 602 Guitar Fret Noise 2 FreNoiz2 603 Guitar Cutting Noise 2 GtCtNoz1 604 Acoustic Bass String Slap 1 BsStSlp1 606 Acoustic Bass String Slap 2 BsStSlp2 607 Breath Noise 1 BrthNoz1 608 Breath Noise 2 BrthNoz2 609 Flue Key Click 1 FlKeyCk1 610 Flue Key Click 2 FlKeyCk2 611 Seashore 2 Seashor1 612 Seashore 2 Seashor2 613 Rain Rain 614 Thunder Thunder 615 Wind Wind 616 Stream Stream	594	Synth Drum 1	SynDrum1	
597 Electric Drum 1 EleDrum1 598 Electric Drum 2 EleDrum2 599 Reverse Cymbal 1 RevCymb1 600 Reverse Cymbal 2 RevCymb2 SFX 601 Guitar Fret Noise 1 FreNoiz1 602 Guitar Cutting Noise 2 FreNoiz2 603 Guitar Cutting Noise 1 GtCtNoz2 604 Guitar Cutting Noise 2 GtCtNoz2 605 Acoustic Bass String Slap 1 BsStSlp1 606 Acoustic Bass String Slap 2 BsStSlp2 607 Breath Noise 2 BrthNoz1 608 Breath Noise 2 BrthNoz2 609 Flute Key Click 1 FlKeyCk1 610 Flute Key Click 2 FlKeyCk2 611 Seashore 1 Seashor1 612 Seashore 2 Seashor2 613 Rain Rain 614 Thunder Thunder 615 Wind Wind 616 Bubble Bubble <t< td=""><td>595</td><td>Synth Drum 2</td><td>SynDrum2</td></t<>	595	Synth Drum 2	SynDrum2	
598 Electric Drum 2 EleDrum2 599 Reverse Cymbal 1 RevCymb1 600 Reverse Cymbal 2 RevCymb1 807 Reverse Cymbal 2 RevCymb2 SFX FreNoiz1 FreNoiz1 601 Guitar Fret Noise 1 GtCtNoz1 602 Guitar Cutting Noise 1 GtCtNoz2 605 Acoustic Bass String Slap 1 BsStSlp1 606 Acoustic Bass String Slap 2 BsStSlp2 607 Breath Noise 1 BrthNoz1 608 Breath Noise 2 BrthNoz1 609 Flue Key Click 1 FlKeyCk2 610 Flue Key Click 2 FlKeyCk2 611 Seashore 1 Seashor1 612 Seashore 2 Seashor2 613 Rain Rain 614 Thunder Thunder 615 Wind Wind 616 Stream Stream 617 Bubble Bubble 618 Bird Tweet 1 Tweet2	596	Rhythm Box Tom	RhythBox	
599 Reverse Cymbal 1 RevCymb1 600 Reverse Cymbal 2 RevCymb2 SFX 601 Guitar Fret Noise 1 FreNoiz1 602 Guitar Fret Noise 2 FreNoiz2 603 Guitar Cutting Noise 2 GtCtNoz1 604 Acoustic Bass String Slap 1 BsStSlp1 606 Acoustic Bass String Slap 2 BsStSlp12 607 Breath Noise 1 BrthNoz1 608 Breath Noise 2 BrthNoz2 609 Flute Key Click 1 FlKeyCk1 610 Flute Key Click 2 FlkeyCk2 611 Seashore 1 Seashor1 612 Seashore 2 Seashor2 613 Rain Rain 614 Thunder Thunder 615 Wind Wind 616 Stream Stream 617 Bubble Bubble 618 Bird Tweet 1 Tweet1 619 Bird Tweet 1 Tweet2 620 Dog <t< td=""><td>597</td><td>Electric Drum 1</td><td>EleDrum1</td></t<>	597	Electric Drum 1	EleDrum1	
600 Reverse Cymbal 2 RevCymb2 SFX 601 Guitar Fret Noise 1 FreNoiz1 602 Guitar Fret Noise 2 FreNoiz2 603 Guitar Cutting Noise 1 GtCtNoz1 604 Guitar Cutting Noise 2 GtCtNoz2 605 Acoustic Bass String Slap 1 BsStSlp1 606 Acoustic Bass String Slap 2 BsStSlp1 607 Breath Noise 2 BrthNoz1 608 Breath Noise 2 BrthNoz1 609 Flute Key Click 1 FlKeyCk1 610 Flute Key Click 2 FlKeyCk2 611 Seashore 1 Seashor2 612 Seashore 1 Seashor2 613 Rain Rain 614 Thunder Thunder 615 Wind Wind 616 Stream Stream 617 Bubble Bubble Bubble 618 Bird Tweet 1 Tweet1 Tweet2 620 Dog Dog <th< td=""><td>598</td><td>Electric Drum 2</td><td>EleDrum2</td></th<>	598	Electric Drum 2	EleDrum2	
SFX 601 Guitar Fret Noise 1 FreNoiz1 602 Guitar Fret Noise 2 FreNoiz2 603 Guitar Cutting Noise 1 GtCtNoz1 604 Guitar Cutting Noise 2 GtCtNoz2 605 Acoustic Bass String Slap 1 BsStSlp1 606 Acoustic Bass String Slap 2 BsStSlp2 607 Breath Noise 1 BrthNoz1 608 Breath Noise 2 BrthNoz2 609 Flute Key Click 1 FlKeyCk1 610 Flute Key Click 2 FlKeyCk2 611 Seashore 1 Seashor 2 612 Seashore 2 Seashor 2 613 Rain Rain 614 Thunder Thunder 615 Wind Wind 616 Stream Stream 617 Bubble Bubble Bubble 618 Bird Tweet 1 Tweet1 619 Bird Tweet 2 Tweet2 620 Dog Dog 621 Horse	599	Reverse Cymbal 1	RevCymb1	
601 Guitar Fret Noise 1 FreNoiz1 602 Guitar Fret Noise 2 FreNoiz2 603 Guitar Cutting Noise 1 GtCtNoz1 604 Guitar Cutting Noise 2 GtCtNoz2 605 Acoustic Bass String Slap 1 BsStSlp1 606 Acoustic Bass String Slap 2 BsStSlp2 607 Breath Noise 1 BrthNoz1 608 Flute Key Click 1 FlKeyCk1 610 Flute Key Click 2 FlKeyCk2 611 Seashore 1 Seashor1 612 Seashore 2 Seashor2 613 Rain Rain 614 Thunder Thunder 615 Wind Wind 616 Stream Stream 617 Bubble Bubble 618 Bird Tweet 1 Tweet1 619 Bird Tweet 1 Tweet2 620 Dog Dog 621 Horse Gallop HorseGlp 622 Telephone Ring 1 Telphon1	600	Reverse Cymbal 2	RevCymb2	
6002 Guitar Fret Noise 2 FreNoiz2 603 Guitar Cutting Noise 1 GtCtNoz1 604 Guitar Cutting Noise 2 GtCtNoz2 605 Acoustic Bass String Slap 1 BsStSlp1 606 Acoustic Bass String Slap 2 BsStSlp2 607 Breath Noise 1 BrthNoz1 608 Breath Noise 2 BrthNoz2 609 Flute Key Click 1 FlKeyCk2 610 Flute Key Click 2 FlKeyCk2 611 Seashore 1 Seashor1 612 Seashore 2 Seashor2 613 Rain Rain 614 Thunder Thunder 615 Stream Stream 616 Stream Stream 617 Bubble Bubble 618 Bird Tweet 1 Tweet1 619 Bird Tweet 2 Tweet2 620 Dog Dog 621 Horse Gallop HorseGlp 622 Telephone Ring 1 Telphon1	SFX			
603 Guitar Cutting Noise 1 GtCtNoz1 604 Guitar Cutting Noise 2 GtCtNoz2 605 Acoustic Bass String Slap 1 BsStSlp1 606 Acoustic Bass String Slap 2 BsStSlp2 607 Breath Noise 1 BrthNoz1 608 Breath Noise 2 BrthNoz2 609 Flute Key Click 1 FlKeyCk1 610 Flute Key Click 2 FlKeyCk2 611 Seashore 1 Seashor1 612 Seashore 2 Seashor2 613 Rain Rain 614 Thunder Thunder 615 Wind Wind 616 Stream Stream 617 Bubble Bubble 618 Bird Tweet 1 Tweet1 619 Bird Tweet 2 Tweet2 620 Dog Dog 621 Horse Gallop HorseGlp 622 Telephone Ring 1 Telphon1 623 Telephone Ring 2 Telphon2 624	601		FreNoiz1	
604 Guitar Cutting Noise 2 GtCtNoz2 605 Acoustic Bass String Slap 1 BsStSlp1 606 Acoustic Bass String Slap 2 BsStSlp2 607 Breath Noise 1 BrthNoz1 608 Breath Noise 2 BrthNoz2 609 Flute Key Click 1 FlKeyCk2 610 Flute Key Click 2 FlKeyCk2 611 Seashore 1 Seashor1 612 Seashore 2 Seashor2 613 Rain Rain 614 Thunder Thunder 615 Wind Wind 616 Stream Stream 617 Bubble Bubble 618 Bird Tweet 1 Tweet1 619 Bird Tweet 1 Tweet1 619 Bird Tweet 2 Tweet2 620 Dog Dog 621 Horse Gallop HorseGlp 622 Telephone Ring 1 Telphon1 623 Telephone Ring 2 Telphon2 624			FreNoiz2	
605 Acoustic Bass String Slap 2 BsStSlp2 606 Acoustic Bass String Slap 2 BsStSlp2 607 Breath Noise 1 BrthNo21 608 Breath Noise 2 BrthNo22 609 Flute Key Click 1 FlKeyCk1 610 Flute Key Click 2 FlKeyCk2 611 Seashore 1 Seashor 1 612 Seashore 2 Seashor 2 613 Rain Rain 614 Thunder Thunder 615 Wind Wind 616 Stream Stream 617 Bubble Bubble 618 Bird Tweet 1 Tweet1 619 Bird Tweet 2 Tweet2 620 Dog Dog 621 Horse Gallop HorseGlp 622 Telephone Ring 1 Telphon1 623 Telephone Ring 2 Telphon2 624 Door Creaking DoorCrek 625 Door Door 626 Scratch <td>603</td> <td>·</td> <td>GtCtNoz1</td>	603	·	GtCtNoz1	
606 Acoustic Bass String Slap 2 BstNnoz1 607 Breath Noise 1 BrthNoz1 608 Breath Noise 2 BrthNoz2 609 Flute Key Click 1 FlKeyCk1 610 Flute Key Click 2 FlKeyCk2 611 Seashore 1 Seashor2 611 Seashore 2 Seashor2 613 Rain Rain 614 Thunder Thunder 615 Wind Wind 616 Stream Stream 617 Bubble Bubble 618 Bird Tweet 1 Tweet1 619 Bird Tweet 2 Tweet2 620 Dog Dog 621 Horse Gallop HorseGlp 622 Telephone Ring 1 Telphon1 623 Telephone Ring 2 Telphon2 624 Door Creaking DoorCrek 625 Door Door 626 Scratch Scratch 627 Wind Chime WindCh		_		
607 Breath Noise 1 BrthNoz1 608 Breath Noise 2 BrthNoz2 609 Flute Key Click 1 FlKeyCk1 610 Flute Key Click 2 FlKeyCk2 611 Seashore 1 Seashor1 612 Seashore 2 Seashor2 613 Rain Rain 614 Thunder Thunder 615 Wind Wind 616 Stream Stream 617 Bubble Bubble 618 Bird Tweet 1 Tweet1 619 Bird Tweet 2 Tweet2 620 Dog Dog 621 Horse Gallop HorseGlp 622 Telephone Ring 1 Telphon1 623 Telephone Ring 2 Telphon2 624 Door Creaking DoorCrek 625 Door Door 626 Scratch Scratch 627 Wind Chime WindChim 628 Helicopter Helicptr			· · · · · · · · · · · · · · · · · · ·	
608 Breath Noise 2 BrthNoz2 609 Flute Key Click 1 FlKeyCk1 610 Flute Key Click 2 FlKeyCk2 611 Seashore 1 Seashor1 612 Seashore 2 Seashor2 613 Rain Rain 614 Thunder Thunder 615 Wind Wind 616 Stream Stream 617 Bubble Bubble 618 Bird Tweet 1 Tweet1 619 Bird Tweet 2 Tweet2 620 Dog Dog 621 Horse Gallop Horse Gip 622 Telephone Ring 1 Telphon1 623 Telephone Ring 2 Telphon2 624 Door Creaking DoorCrek 625 Door Door 626 Scratch Scratch 627 Wind Chime WindChim 628 Helicopter Helicptr 629 Car Engine CarEngin		• •	· · · · · · · · · · · · · · · · · · ·	
609 Flute Key Click 1 FlKeyCk1 610 Flute Key Click 2 FlKeyCk2 611 Seashore 1 Seashor1 612 Seashore 2 Seashor2 613 Rain Rain 614 Thunder Thunder 615 Wind Wind 616 Stream Stream 617 Bubble Bubble 618 Bird Tweet 1 Tweet1 619 Bird Tweet 2 Tweet2 620 Dog Dog 621 Horse Gallop HorseGlp 622 Telephone Ring 1 Telphon1 623 Telephone Ring 2 Telphon2 624 Door Creaking DoorCrek 625 Door Door 626 Scratch Scratch 627 Wind Chime WindChim 628 Helicopter Helicopt 629 Car Engine CarEngin 630 Car Stop CarStop 631 Car Pass CarPass 632 Car Crash CarCrash 633 Siren Siren 634 Train Train 635 Jetplane Jetplane				
610 Flute Key Click 2 FlKeyCk2 611 Seashore 1 Seashor1 612 Seashore 2 Seashor2 613 Rain Rain 614 Thunder Thunder 615 Wind Wind 616 Stream Stream 617 Bubble Bubble 618 Bird Tweet 1 Tweet1 619 Bird Tweet 2 Tweet2 620 Dog Dog 621 Horse Gallop HorseGlp 622 Dog Dog 621 Horse Gallop HorseGlp 622 Telephone Ring 1 Telphon1 623 Telephone Ring 2 Telphon2 624 Door Creaking DoorCrek 625 Door Door 626 Scratch Scratch 627 Wind Chime WindChim 628 Helicopter Helicptr 629 Car Engine CarEngin 630				
611 Seashore 1 Seashor2 612 Seashore 2 Seashor2 613 Rain Rain 614 Thunder Thunder 615 Wind Wind 616 Stream Stream 617 Bubble Bubble 618 Bird Tweet 1 Tweet1 619 Bird Tweet 2 Tweet2 620 Dog Dog 621 Horse Gallop HorseGlp 622 Telephone Ring 1 Telphon1 623 Telephone Ring 2 Telphon2 624 Door Creaking DoorCrek 625 Door Door 626 Scratch Scratch 627 Wind Chime WindChim 628 Helicopter Heliciptr 629 Car Engine CarEngin 630 Car Stop CarStop 631 Car Pass CarPass 632 Car Crash CarCrash 633 <td></td> <td>-</td> <td></td>		-		
612 Seashore 2 Seashor2 613 Rain Rain 614 Thunder Thunder 615 Wind Wind 616 Stream Stream 617 Bubble Bubble 618 Bird Tweet 1 Tweet1 619 Bird Tweet 2 Tweet2 620 Dog Dog 621 Horse Gallop HorseGlp 622 Telephone Ring 1 Telphon1 623 Telephone Ring 2 Telphon2 624 Door Creaking DoorCrek 625 Door Door 626 Scratch Scratch 627 Wind Chime WindChim 628 Helicopter Helicptr 629 Car Engine CarEngin 630 Car Stop CarStop 631 Car Pass CarCrash 632 Car Crash CarCrash 633 Siren Siren 634		·		
613 Rain Rain 614 Thunder Thunder 615 Wind Wind 616 Stream Stream 617 Bubble Bubble 618 Bird Tweet 1 Tweet1 619 Bird Tweet 2 Tweet2 620 Dog Dog 621 Horse Gallop HorseGlp 622 Telephone Ring 1 Telphon1 623 Telephone Ring 2 Telphon2 624 Door Creaking DoorCrek 625 Door Door 626 Scratch Scratch 627 Wind Chime WindChim 628 Helicopter Helicptr 629 Car Engine CarEngin 630 Car Stop CarStop 631 Car Pass CarPass 632 Car Crash CarCrash 633 Siren Siren 634 Train Train Train				
614 Thunder Thunder 615 Wind Wind 616 Stream Stream 617 Bubble Bubble 618 Bird Tweet 1 Tweet1 619 Bird Tweet 2 Tweet2 620 Dog Dog 621 Horse Gallop HorseGlp 622 Telephone Ring 1 Telphon1 623 Telephone Ring 2 Telphon2 624 Door Creaking DoorCrek 625 Door Door 626 Scratch Scratch 627 Wind Chime WindChim 628 Helicopter Heliciptr 629 Car Engine CarEngin 630 Car Stop CarStop 631 Car Pass CarPass 632 Car Crash CarCrash 633 Siren Siren 634 Train Train 635 Jetplane Jetplane 636	_			
615 Wind Wind 616 Stream Stream 617 Bubble Bubble 618 Bird Tweet 1 Tweet1 619 Bird Tweet 2 Tweet2 620 Dog Dog 621 Horse Gallop HorseGlp 622 Telephone Ring 1 Telphon1 623 Telephone Ring 2 Telphon2 624 Door Creaking DoorCrek 625 Door Door 626 Scratch Scratch 627 Wind Chime WindChim 628 Helicopter Helicptr 629 Car Engine CarEngin 630 Car Stop CarStop 631 Car Pass CarPass 632 Car Crash CarCrash 633 Siren Siren 634 Train Train 635 Jetplane Jetplane 636 Starship Starship 637				
616 Stream Stream 617 Bubble Bubble 618 Bird Tweet 1 Tweet1 619 Bird Tweet 2 Tweet2 620 Dog Dog 621 Horse Gallop HorseGlp 622 Telephone Ring 1 Telphon1 623 Telephone Ring 2 Telphon2 624 Door Creaking DoorCrek 625 Door Door 626 Scratch Scratch 627 Wind Chime WindChim 628 Helicopter Helicptr 629 Car Engine CarEngin 630 Car Stop CarStop 631 Car Pass CarPass 632 Car Crash CarCrash 633 Siren Siren 634 Train Train 635 Jetplane Jetplane 636 Starship Starship 637 Burst Noise BurtNois 63				
617 Bubble Bubble 618 Bird Tweet 1 Tweet1 619 Bird Tweet 2 Tweet2 620 Dog Dog 621 Horse Gallop HorseGlp 622 Telephone Ring 1 Telphon1 623 Telephone Ring 2 Telphon2 624 Door Creaking DoorCrek 625 Door Door 626 Scratch Scratch 627 Wind Chime WindChim 628 Helicopter Helicptr 629 Car Engine CarEngin 630 Car Stop CarStop 631 Car Pass CarCrash 632 Car Crash CarCrash 633 Siren Siren 634 Train Train 635 Jetplane Jetplane 636 Starship Starship 637 Burst Noise BurtNois 638 Applause 639 Laughing Laughing 640 Screaming 641 Punch Punch 642 Heart Beat HeartBet 643 Footsteps 644 Gunshot Gunshot 645 Machine Gun Explosio 648 Stereo Piano & Strings Pad 649 Stereo Piano & Synth Strings 650 Stereo Piano & Synth Strings 650 Stereo Piano & Synth Strings 650 Stereo Piano & Synth Strings		-		
618 Bird Tweet 1 Tweet1 619 Bird Tweet 2 Tweet2 620 Dog Dog 621 Horse Gallop HorseGlp 622 Telephone Ring 1 Telphon1 623 Telephone Ring 2 Telphon2 624 Door Creaking Door Crek 625 Door Door 626 Scratch Scratch 627 Wind Chime WindChim 628 Helicopter Helicptr 629 Car Engine CarEngin 630 Car Stop CarStop 631 Car Pass CarPass 632 Car Crash CarCrash 633 Siren Siren 634 Train Train 635 Jetplane Jetplane 636 Starship Starship 637 Burst Noise BurtNois 638 Applause Applause 639 Laughing Laughing				
619 Bird Tweet 2 Tweet2 620 Dog Dog 621 Horse Gallop HorseGlp 622 Telephone Ring 1 Telphon1 623 Telephone Ring 2 Telphon2 624 Door Creaking Door Crek 625 Door Door 626 Scratch Scratch 627 Wind Chime WindChim 628 Helicopter Helicptr 629 Car Engine CarEngin 630 Car Stop CarStop 631 Car Pass CarPass 632 Car Crash CarCrash 633 Siren Siren 634 Train Train 635 Jetplane Jetplane 636 Starship Starship 637 Burst Noise BurtNois 638 Applause Applause 639 Laughing Laughing 640 Screaming Scream				
620DogDog621Horse GallopHorseGlp622Telephone Ring 1Telphon1623Telephone Ring 2Telphon2624Door CreakingDoorCrek625DoorDoor626ScratchScratch627Wind ChimeWindChim628HelicopterHelicoptr629Car EngineCarEngin630Car StopCarStop631Car PassCarPass632Car CrashCarCrash633SirenSiren634TrainTrain635JetplaneJetplane636StarshipStarship637Burst NoiseBurtNois638ApplauseApplause639LaughingLaughing640ScreamingScream641PunchPunch642Heart BeatHeartBet643FootstepsFootstep644GunshotGunshot645Machine GunMachnGun646LasergunLasergun647ExplosionExplosioCOMBINED VOICE648Stereo Piano & Strings PadPn&StrPd649Stereo Piano & Synth StringsPn&SyStr				
621Horse GallopHorseGlp622Telephone Ring 1Telphon1623Telephone Ring 2Telphon2624Door CreakingDoorCrek625DoorDoor626ScratchScratch627Wind ChimeWindChim628HelicopterHelicptr629Car EngineCarEngin630Car StopCarStop631Car PassCarPass632Car CrashCarCrash633SirenSiren634TrainTrain635JetplaneJetplane636StarshipStarship637Burst NoiseBurtNois638ApplauseApplause639LaughingLaughing640ScreamingScream641PunchPunch642Heart BeatHeartBet643FootstepsFootstep644GunshotGunshot645Machine GunMachnGun646LasergunLasergun647ExplosionExplosioCOMBINED VOICEExplosioPn&StrPd649Stereo Piano & Synth StringsPn&StrPd650Stereo Piano & Synth StringsPn&SyStr				
622Telephone Ring 1Telphon1623Telephone Ring 2Telphon2624Door CreakingDoorCrek625DoorDoor626ScratchScratch627Wind ChimeWindChim628HelicopterHelicptr629Car EngineCarEngin630Car StopCarStop631Car PassCarPass632Car CrashCarCrash633SirenSiren634TrainTrain635JetplaneJetplane636StarshipStarship637Burst NoiseBurtNois638ApplauseApplause639LaughingLaughing640ScreamingScream641PunchPunch642Heart BeatHeartBet643FootstepsFootstep644GunshotGunshot645Machine GunMachnGun646LasergunLasergun647ExplosionExplosioCOMBINED VOICE648Stereo Piano & Strings PadPn&StrPd649Stereo Piano & Synth StringsPn&StyStr				
623Telephone Ring 2Telphon2624Door CreakingDoorCrek625DoorDoor626ScratchScratch627Wind ChimeWindChim628HelicopterHelicptr629Car EngineCarEngin630Car StopCarStop631Car PassCarPass632Car CrashCarCrash633SirenSiren634TrainTrain635JetplaneJetplane636StarshipStarship637Burst NoiseBurtNois638ApplauseApplause639LaughingLaughing640ScreamingScream641PunchPunch642Heart BeatHeartBet643FootstepsFootstep644GunshotGunshot645Machine GunMachnGun646LasergunLasergun647ExplosionExplosioCOMBINED VOICE648Stereo Piano & Strings PadPn&StrPd649Stereo Piano & Synth StringsPn&StyStr		·	· · · · · · · · · · · · · · · · · · ·	
624Door CreakingDoorCrek625DoorDoor626ScratchScratch627Wind ChimeWindChim628HelicopterHelicptr629Car EngineCarEngin630Car StopCarStop631Car PassCarPass632Car CrashCarCrash633SirenSiren634TrainTrain635JetplaneJetplane636StarshipStarship637Burst NoiseBurtNois638ApplauseApplause639LaughingLaughing640ScreamingScream641PunchPunch642Heart BeatHeartBet643FootstepsFootstep644GunshotGunshot645Machine GunMachnGun646LasergunLasergun647ExplosionExplosioCOMBINED VOICE648Stereo Piano & Strings PadPn&StrPd649Stereo Piano & Synth StringsPn&StyStr	_			
625 Door Door 626 Scratch Scratch 627 Wind Chime WindChim 628 Helicopter Helicptr 629 Car Engine CarEngin 630 Car Stop CarStop 631 Car Pass CarPass 632 Car Crash CarCrash 633 Siren Siren 634 Train Train 635 Jetplane Jetplane 636 Starship Starship 637 Burst Noise BurtNois 638 Applause Applause 639 Laughing Laughing 640 Screaming Scream 641 Punch Punch 642 Heart Beat HeartBet 643 Footsteps Footstep 644 Gunshot Gunshot 645 Machine Gun MachnGun 646 Lasergun Lasergun 647			<u> </u>	
626 Scratch Scratch 627 Wind Chime WindChim 628 Helicopter Helicptr 629 Car Engine CarStop 630 Car Stop CarStop 631 Car Pass CarPass 632 Car Crash CarCrash 633 Siren Siren 634 Train Train 635 Jetplane Jetplane 636 Starship Starship 637 Burst Noise BurtNois 638 Applause Applause 639 Laughing Laughing 640 Screaming Scream 641 Punch Punch 642 Heart Beat HeartBet 643 Footsteps Footstep 644 Gunshot Gunshot 645 Machine Gun MachnGun 646 Lasergun Explosio COMBINED VOICE 648 Stereo Piano & Strings Pad <td></td> <td>-</td> <td></td>		-		
627 Wind Chime WindChim 628 Helicopter Helicptr 629 Car Engine CarStop 630 Car Stop CarStop 631 Car Pass CarPass 632 Car Crash CarCrash 633 Siren Siren 634 Train Train 635 Jetplane Jetplane 636 Starship Starship 637 Burst Noise BurtNois 638 Applause Applause 639 Laughing Laughing 640 Screaming Scream 641 Punch Punch 642 Heart Beat HeartBet 643 Footsteps Footstep 644 Gunshot Gunshot 645 Machine Gun MachnGun 646 Lasergun Lasergun 647 Explosion Explosio COMBINED VOICE 648 Stereo Piano & Strings Pad				
628 Helicopter 629 Car Engine 630 Car Stop 631 Car Pass 632 Car Crash 633 Siren 634 Train 635 Jetplane 636 Starship 637 Burst Noise 638 Applause 639 Laughing 640 Screaming 641 Punch 642 Heart Beat HeartBet 643 Footsteps Footstep 644 Gunshot Gunshot 645 Machine Gun MachnGun 646 Lasergun Lasergun 647 Explosion Explosio COMBINED VOICE 648 Stereo Piano & Strings Pad Pn&StrPd 649 Stereo Piano & Synth Strings Pn&SyStr				
629 Car Engine CarEngin 630 Car Stop CarStop 631 Car Pass CarPass 632 Car Crash CarCrash 633 Siren Siren 634 Train Train 635 Jetplane Jetplane 636 Starship Starship 637 Burst Noise BurtNois 638 Applause Applause 639 Laughing Laughing 640 Screaming Scream 641 Punch Punch 642 Heart Beat HeartBet 643 Footsteps Footstep 644 Gunshot Gunshot 645 Machine Gun MachnGun 646 Lasergun Lasergun 647 Explosion Explosio COMBINED VOICE Explosio 648 Stereo Piano & Strings Pad Pn&StrPd 649 Stereo Piano & Synth Strings Pn&SyStr <td>_</td> <td></td> <td></td>	_			
630 Car Stop CarStop 631 Car Pass CarPass 632 Car Crash CarCrash 633 Siren Siren 634 Train Train 635 Jetplane Jetplane 636 Starship Starship 637 Burst Noise BurtNois 638 Applause Applause 639 Laughing Laughing 640 Screaming Scream 641 Punch Punch 642 Heart Beat HeartBet 643 Footsteps Footstep 644 Gunshot Gunshot 645 Machine Gun MachnGun 646 Lasergun Lasergun 647 Explosion Explosio COMBINED VOICE Explosio 648 Stereo Piano & Strings Pad Pn&StrPd 649 Stereo Piano & Synth Strings Pn&SyStr				
631 Car Pass CarCrash 632 Car Crash CarCrash 633 Siren Siren 634 Train Train 635 Jetplane Jetplane 636 Starship Starship 637 Burst Noise BurtNois 638 Applause Applause 639 Laughing Laughing 640 Screaming Scream 641 Punch Punch 642 Heart Beat HeartBet 643 Footsteps Footstep 644 Gunshot Gunshot 645 Machine Gun MachnGun 646 Lasergun Lasergun 647 Explosion Explosio COMBINED VOICE Explosio 648 Stereo Piano & Strings Pad Pn&StrPd 649 Stereo Piano & Synth Strings Pn&SyStr				
632 Car Crash CarCrash 633 Siren Siren 634 Train Train 635 Jetplane Jetplane 636 Starship Starship 637 Burst Noise BurtNois 638 Applause Applause 639 Laughing Laughing 640 Screaming Scream 641 Punch Punch 642 Heart Beat HeartBet 643 Footsteps Footstep 644 Gunshot Gunshot 645 Machine Gun MachnGun 646 Lasergun Lasergun 647 Explosion Explosio COMBINED VOICE Combine Orange Pn&StrPd 649 Stereo Piano & Strings Pad Pn&Choir 650 Stereo Piano & Synth Strings Pn&SyStr			CarPass	
633 Siren Siren 634 Train Train 635 Jetplane Jetplane 636 Starship Starship 637 Burst Noise BurtNois 638 Applause Applause 639 Laughing Laughing 640 Screaming Scream 641 Punch Punch 642 Heart Beat HeartBet 643 Footsteps Footstep 644 Gunshot Gunshot 645 Machine Gun MachnGun 646 Lasergun Lasergun 647 Explosion Explosio COMBINED VOICE 648 Stereo Piano & Strings Pad Pn&StrPd 649 Stereo Piano & Choir Pn&Choir 650 Stereo Piano & Synth Strings Pn&SyStr	_			
635 Jetplane Jetplane 636 Starship Starship 637 Burst Noise BurtNois 638 Applause Applause 639 Laughing Laughing 640 Screaming Scream 641 Punch Punch 642 Heart Beat HeartBet 643 Footsteps Footstep 644 Gunshot Gunshot 645 Machine Gun MachnGun 646 Lasergun Lasergun 647 Explosion Explosio COMBINED VOICE 648 Stereo Piano & Strings Pad Pn&StrPd 649 Stereo Piano & Choir Pn&Choir 650 Stereo Piano & Synth Strings Pn&SyStr			Siren	
636 Starship Starship 637 Burst Noise BurtNois 638 Applause Applause 639 Laughing Laughing 640 Screaming Scream 641 Punch Punch 642 Heart Beat HeartBet 643 Footsteps Footstep 644 Gunshot Gunshot 645 Machine Gun MachnGun 646 Lasergun Lasergun 647 Explosion Explosio COMBINED VOICE COMBINED VOICE 648 Stereo Piano & Strings Pad Pn&StrPd 649 Stereo Piano & Choir Pn&Choir 650 Stereo Piano & Synth Strings Pn&SyStr	634	Train	Train	
637 Burst Noise BurtNois 638 Applause Applause 639 Laughing Laughing 640 Screaming Scream 641 Punch Punch 642 Heart Beat HeartBet 643 Footsteps Footstep 644 Gunshot Gunshot 645 Machine Gun MachnGun 646 Lasergun Lasergun 647 Explosion Explosio COMBINED VOICE 648 Stereo Piano & Strings Pad Pn&StrPd 649 Stereo Piano & Choir Pn&Choir 650 Stereo Piano & Synth Strings Pn&SyStr	635	Jetplane	Jetplane	
638 Applause 639 Laughing 640 Screaming 641 Punch 642 Heart Beat 643 Footsteps 644 Gunshot 645 Machine Gun 646 Lasergun 647 Explosion COMBINED VOICE 648 Stereo Piano & Strings Pad 649 Stereo Piano & Synth Strings Pn&SyStr Pace Scream Applause App	636	Starship	Starship	
638 Applause 639 Laughing 640 Screaming 641 Punch 642 Heart Beat 643 Footsteps 644 Gunshot 645 Machine Gun 646 Lasergun 647 Explosion COMBINED VOICE 648 Stereo Piano & Strings Pad 649 Stereo Piano & Synth Strings Pn&SyStr Pace Scream Applause App	637	Burst Noise		
639 Laughing Laughing 640 Screaming Scream 641 Punch Punch 642 Heart Beat HeartBet 643 Footsteps Footstep 644 Gunshot Gunshot 645 Machine Gun MachnGun 646 Lasergun Lasergun 647 Explosion Explosio COMBINED VOICE 648 Stereo Piano & Strings Pad Pn&StrPd 649 Stereo Piano & Choir Pn&Choir 650 Stereo Piano & Synth Strings Pn&SyStr	638		Applause	
640 Screaming Scream 641 Punch Punch 642 Heart Beat HeartBet 643 Footsteps Footstep 644 Gunshot Gunshot 645 Machine Gun MachnGun 646 Lasergun Lasergun 647 Explosion Explosio COMBINED VOICE COMBINED VOICE 648 Stereo Piano & Strings Pad Pn&StrPd 649 Stereo Piano & Choir Pn&Choir 650 Stereo Piano & Synth Strings Pn&SyStr	639			
642 Heart Beat HeartBet 643 Footsteps Footstep 644 Gunshot Gunshot 645 Machine Gun MachnGun 646 Lasergun Lasergun 647 Explosion Explosio COMBINED VOICE 648 Stereo Piano & Strings Pad Pn&StrPd 649 Stereo Piano & Choir Pn&Choir 650 Stereo Piano & Synth Strings Pn&SyStr	640	Screaming	Scream	
643 Footsteps Footstep 644 Gunshot Gunshot 645 Machine Gun MachnGun 646 Lasergun Lasergun 647 Explosion Explosio COMBINED VOICE 648 Stereo Piano & Strings Pad Pn&StrPd 649 Stereo Piano & Choir Pn&Choir 650 Stereo Piano & Synth Strings Pn&SyStr	641	Punch	Punch	
644 Gunshot Gunshot 645 Machine Gun MachnGun 646 Lasergun Lasergun 647 Explosion Explosio COMBINED VOICE 648 Stereo Piano & Strings Pad Pn&StrPd 649 Stereo Piano & Choir Pn&Choir 650 Stereo Piano & Synth Strings Pn&SyStr	642	Heart Beat	HeartBet	
645 Machine Gun MachnGun 646 Lasergun Lasergun 647 Explosion Explosio COMBINED VOICE 648 Stereo Piano & Strings Pad Pn&StrPd 649 Stereo Piano & Choir Pn&Choir 650 Stereo Piano & Synth Strings Pn&SyStr	_	·	Footstep	
646 Lasergun Lasergun 647 Explosion Explosio COMBINED VOICE 648 Stereo Piano & Strings Pad Pn&StrPd 649 Stereo Piano & Choir Pn&Choir 650 Stereo Piano & Synth Strings Pn&SyStr	644	Gunshot		
647 Explosion Explosio COMBINED VOICE 648 Stereo Piano & Strings Pad Pn&StrPd 649 Stereo Piano & Choir Pn&Choir 650 Stereo Piano & Synth Strings Pn&SyStr	645	Machine Gun	MachnGun	
COMBINED VOICE 648 Stereo Piano & Strings Pad Pn&StrPd 649 Stereo Piano & Choir Pn&Choir 650 Stereo Piano & Synth Strings Pn&SyStr				
648Stereo Piano & Strings PadPn&StrPd649Stereo Piano & ChoirPn&Choir650Stereo Piano & Synth StringsPn&SyStr			Explosio	
649 Stereo Piano & Choir Pn&Choir 650 Stereo Piano & Synth Strings Pn&SyStr				
650 Stereo Piano & Synth Strings Pn&SyStr	_	<u> </u>		
651 Stereo Piano & Warm Pad Pn&WrmPd				
or coror and arramin as	651	Stereo Piano & Warm Pad	Pn&WrmPd	

652	Stereo Piano & Soft EP	Pn&SfEP
653	FM Electric Piano	FMEP
654	Digital Piano	DigitlPn
655	E.Piano & Strings	EP&Str
656	E.Piano & Acoustic Guitar	EP&Gtr
657	E.Piano & Vibraphone	EP&Vibra
658	E.Piano 2 & Pad	EP2&Pad
659	E.Piano 2 & Strings	EP2&Str
660	Harpsichord & Stereo Strings	Hrps&Str
661	Music Box & Stereo Strings	MBox&Str
662	Vibraphone & Stereo Strings	Vib&Str
663	Vibraphone Octave	VibraOct
664	Vibraphone & Marimba & Kalimba	Vib&M&K
665	Marimba & Kalimba	Mar&Kal
666	Marimba Delay	MarDelay
667	Xylophone Octave	XylopOct
668	Organ & Stereo Strings	Orgn&Str
669	Stereo Organ & Piano	Orgn&Pno
670	Rock Organ & Strings	RkOr&Str
671	Church Organ & Choir	ChOr&Cho
672	Church Organ & Strings	ChOr&Str
673	Acoustic Guitar & Flute	Gtr&Flut
674	Acoustic Guitar & Clavi	Gtr&Clav
675	24 String Guitar	24StrGtr
676	Steel Guitar & Warm Pad	StGt&Pad
677	Stereo Strings & Horn	Str&Horn
678	Orchestra	Orchestr
679	Full Strings 1	FullStr1
680	Full Strings 2	FullStr2
681	Symphonic	Symphon
682	Stereo Choir & Strings	Cho&Str
683	Stereo Choir & Steel Guitar	Cho&Gtr
684	3 Trumpets Loose	3Trumpet
685	Trombone & Stereo Strings	Tomb&Str
686	3 Trombones Loose	3Trmbone
687	3 Muted Trumpets Loose	3MuTrump
688	Club Brass	ClubBras
689	Brass & Woodwinds	Brs&Wood
DRU	MS	
690	Standard Kit	StandKit
691	Room Kit	RoomKit
692	Power Kit	PowerKit
693	Electronic Kit	ElectKit
694	Analog Kit	AnalgKit
695	Jazz Kit	JazzKit
696	Brush Kit	BrushKit
697	Orchestra Kit	OrcheKit
698	SFX Kit	SFXKit
699	Khaligi 1	Khaligi1
700	Khaligi 2	Khaligi2
701	Sharkiyat Kit	Sharkiyt
702	Oriental Kit 2	OrKit2
703	TR-Perc-Kit	TR-Perc1
704	TR-Drum-Kit	TR-Drum
705	Latin Drm Kit	LatinDrm
706	LD Std Kit	LD-Std
	l .	I

Style List

NO 5	P. I. M.	100.11
	glish Name	LCD Name
8BEAT		
	Seat Ballad	8BtBld
	seat Piano	8BtPiano
3 8B	leat 1	8Beat1
-	ıitar Pop 1	GtPop1
5 8B	eat Hip Hop	8BtHiHop
6 8B	seat Blues Rock	8BtBluRk
7 8B	seat Pop	8BtPop
8 Pc	p Funk 1	PopFunk1
9 Rh	ythm&Beat 1	Rhy&Bt1
10 8B	seat Disco 1	8BtDisc1
11 8B	eat Rock	8BtRock
12 Gu	ıitar Pop 2	GtPop2
13 8B	seat 2	8Beat2
14 Sv	veet Beat	SweetBt
15 8B	eat Dance	8BtDance
16 8B	eat Disco 2	8BtDisc2
17 Pc	p Funk 2	PopFunk2
18 8B	eat 3	8Beat3
19 60	's 8Beat	60's8Bt
	nythm&Beat 2	Rhy&Bt2
16BEA	,	
	Beat 1	16Beat1
	Beat Funk 1	16BtFuk1
	Beat Ballad 1	16BtBld1
	Beat R&B	16BtR&B
	p 16Beat 1	Pop16Bt1
	Beat Funk 2	16BtFuk2
	Beat Dance	16BtDanc
	p 16Beat 2	Pop16Bt2
-	Beat 2	16Beat2
$\overline{}$	p 16Beat 3	Pop16Bt3
	Beat Ballad 2	16BtBld2
	Beat 4	16Beat4
	p Shuffle	PopShfl
	BALLAD	1 Oponiii
	p Rock 1	PopRock1
	pp Dance 1	PopDanc1
-	p Fusion	PopFusn
	alog Night 1	'
-	B Pop	AnalgNt1 6/8Pop
\vdash	<u> </u>	· · · · · · · · · · · · · · · · · · ·
-	it. Pop 1	BritPop1
\vdash	it. Pop 2	BritPop2
-	p Hit	PopHit
	sion Shuffle	FusShufl
-	alog Night 2	AnalgNt2
-	uitar Pop 3	GtPop3
-	p Beat	PopBeat
-	oft Beat	SoftBeat
$\overline{}$'s Pop	60'sPop
	ng Latin	StigLatn
	&B Ballad 1	R&BBld1
50 Gu	ıitar Ballad	GtBallad
51 Ba	illad Rock ano Pop	BaldRock

53	Soft Ballad	SoftBald
54	Natural Ballad	NatulBld
55	Love Ballad	LoveBald
56	Easy Ballad	EasyBald
57	Miami Folk	MiamiBld
58	Slow Ballad	SlowBald
59	Folk Ballad	FolkBald
60	Pop Ballad 1	PopBald1
61	Pop Ballad 2	PopBald2
62	EP Ballad	EPBallad
63	New R&B Ballad	NewRBBld
RO	CK	
64	Rock	Rock
65	New Wave	NewWave
66	Ska	Ska
67	Pop Rock 2	PopRock2
68	Slow Rock	SlowRock
69	70's Rock&Roll	70'sRock
70	Folk Rock	FolkRock
71	Soft Rock	SoftRock
72	Old Rock	OldRock
73	Easy Rock	EasyRock
74	New Shuffle	NewShufl
75	Rock Hip Hop	RkHipHop
76	Rock&Roll 1	R'N'R1
77	Rock Shuffle	RockShfl
78	Rock&Roll 2	R'N'R2
BAL	LROOM	
79	Tango 1	Tango1
80	Spain Matador	Matador
81	Slow Waltz 1	SlowWlz1
82	Swing Fox	SwingFox
83	Salsa 1	Salsa1
84	Cha Cha 1	ChaCha1
85	Cha Cha 2	ChaCha2
86	Beguine 1	Beguine1
87	Beguine 2	Beguine2
88	Rumba 1	Rumba1
89	Samba 1	Samba1
90	Samba 2	Samba2
91	Jive	Jive
92	Fox Trot	FoxTrot
DAN		
93	Techno 1	Techno1
94	Hip Hop 1	HipHop1
95	House 1	House1
96	House 2	House2
97	Pop Dance 2	PopDanc2
98	Down Beat	DownBeat
99	Techno 2	Techno2
100	Progressive	Progress
101	Rap 1	Rap1
102	Rap 2	Rap2
103	Disco	Disco
103	Soft Disco	SoftDisc
105	Disco Party	DscParty
05	2.000 r urty	Door dity

106 70's Disco 70'sDisc 107 70's Disco Funk 70'sFunk 108 Club Dance ClubDanc 110 Hip Hop 2 HipHop2 111 Garage Garage SOUL & FUNK Funk1 112 Funk 1 Funk1 113 Classic Funk ClasFunk 114 Jay R&B JayR&B 115 Gospel Swing GopSwing 116 Gospel Swing GopSwing 117 Hip Hop Soul HipHopBt 118 Hip Hop Beat HipHopBt 119 R&B R&B 120 Soul Beat SoulBeat 121 R&B Ballad 2 R&BBld2 122 British Soul Pop BritSoul SWING & JAZZ SWING SWING 122 British Soul Pop BritSoul SWING & JAZZ LatinJ21 LatinJ21 122 Big Band 1 BigBand1 Dixland1 125 Dixiesing			
108	106	70's Disco	70'sDisc
109	107	70's Disco Funk	70'sFunk
Hip Hop 2	108	Club Dance	ClubDanc
SOUL & FUNK	109	Euro Dance	EuroDanc
SOUL & FUNK 112 Funk 1 Funk1 113 Classic Funk ClasFunk 114 Jay R&B JayR&B 115 Gospel Swing Gospel 116 Gospel Gospel 117 Hip Hop Beat HipHopBt 118 Hip Hop Beat HipHopBt 119 R&B R&B 120 Soul Beat SoulBeat 121 R&B Ballad 2 R&BBd2 122 British Soul Pop BritSoul SWING & JAZZ 123 Latin Jazz 1 LatinJz1 124 Big Band 1 BigBand1 125 Dixieland 1 Dixland1 126 Guitar Swing 1 GtSwing1 127 Broadway Big Band BwayBand 128 Swing Swing 129 Latin Jazz 2 LatinJazz 130 Fusion Fusion 131 Acid Jazz AcidJazz 132 Cool Jazz Ballad	110	Hip Hop 2	HipHop2
1112 Funk 1 Funk1 113 Classic Funk ClasFunk 114 Jay R&B JayR&B 115 Gospel Swing GopSwing 116 Gospel Gospel 117 Hip Hop Soul HipHopSI 118 Hip Hop Beat HipHopBt 119 R&B R&B 120 Soul Beat SoulBeat 121 R&B Ballad 2 R&BBld2 122 British Soul Pop BritSoul SWING & JAZZ Jatin Jazz 1 LatinJz1 124 Big Band 1 BigBand1 125 Dixieland 1 Dixiand1 126 Guitar Swing 1 GtSwing1 127 Broadway Big Band BwayBand 128 Swing Swing 129 Latin Jazz 2 LatinJz2 130 Fusion Fusion 131 Acid Jazz AcidJazz 132 Cool Jazz Ballad CoolJzBd 133 Swing Shuffle	111	Garage	Garage
113 Classic Funk ClasFunk 114 Jay R&B JayR&B 115 Gospel Swing GopSwing 116 Gospel Gospel 117 Hip Hop Soul HipHopSI 118 Hip Hop Beat HipHopBt 119 R&B R&B 120 Soul Beat SoulBeat 121 R&B R&B 122 British Soul Pop BritSoul SWING & JAZZ 123 Latin Jazz 1 LatinJz1 124 Big Band 1 BigBand1 125 Dixieland 1 Dixland1 126 Guitar Swing 1 GtSwing1 127 Broadway Big Band BwayBand 128 Swing Swing 129 Latin Jazz 2 LatinJz2 130 Fusion Fusion 131 Acid Jazz AcidJazz 132 Cool Jazz Ballad CoolJzBd 133 Swing Shuffle SwingSfl	SOL	JL & FUNK	
114	112	Funk 1	Funk1
115 Gospel Swing GopSwing 116 Gospel Gospel 117 Hip Hop Soul HipHopSI 118 Hip Hop Beat HipHopBt 119 R&B R&B 120 Soul Beat SoulBeat 121 R&B Ballad 2 R&BBld2 122 Britsh Soul Pop BritSoul SWING & JAZZ 123 Latin Jazz 1 LatinJz1 124 Big Band 1 BigBand1 125 Dixieland 1 Dixland1 126 Guitar Swing 1 GtSwing1 127 Broadway Big Band BwayBand 128 Swing Swing 129 Latin Jazz 2 LatinJazz 130 Fusion Fusion 131 Acid Jazz AcidJazz 132 Cool Jazz Ballad CoolJzBd 133 Swing Shuffle SwingSfl 134 Big Band Medium BandMid 135 Dixilar Swing 2 GtSwing2 </td <td>113</td> <td>Classic Funk</td> <td>ClasFunk</td>	113	Classic Funk	ClasFunk
116	114	Jay R&B	JayR&B
117 Hip Hop Soul HipHopSI 118 Hip Hop Beat HipHopBt 119 R&B R&B 120 Soul Beat SoulBeat 121 R&B Ballad 2 R&BBld2 122 British Soul Pop BritSoul SWING & JAZZ 123 Latin Jazz 1 LatinJz1 124 Big Band 1 BigBand1 125 Dixieland 1 Dixland1 126 Guitar Swing 1 GtSwing1 127 Broadway Big Band BwayBand 128 Swing Swing 129 Latin Jazz 2 LatinJz2 130 Fusion Fusion 131 Acid Jazz AcidJazz 132 Cool Jazz Ballad CoolJzBd 133 Swing Shuffle SwingSfl 134 Big Band Medium BandMid 135 Dixiland 2 Dixland2 136 Acoustic Jazz Acoustyl 137 Guitar Swing 2 GtSwing2	115	Gospel Swing	GopSwing
118 Hip Hop Beat HipHopBt 119 R&B R&B 120 Soul Beat SoulBeat 121 R&B Ballad 2 R&BBld2 122 British Soul Pop BritSoul SWING & JAZZ 123 Latin Jazz 1 LatinJz1 124 Big Band 1 BigBand1 125 Dixieland 1 Dixland1 126 Guitar Swing 1 GtSwing1 127 Broadway Big Band BwayBand 128 Swing Swing 129 Latin Jazz 2 LatinJz2 130 Fusion Fusion 131 Acid Jazz AcidJazz 132 Cool Jazz Ballad CoolJzBd 133 Swing Shuffle SwingSfl 134 Big Band Medium BandMid 135 Dixiland 2 Dixland2 136 Acoustic Jazz Acoustjz 137 Guitar Swing 2 GtSwing2 138 Ragtime Ragtime </td <td>116</td> <td>Gospel</td> <td>Gospel</td>	116	Gospel	Gospel
119	117	Hip Hop Soul	HipHopSI
120 Soul Beat SoulBeat 121 R&B Ballad 2 R&BBld2 R&BBld2 122 British Soul Pop BritSoul SWING & JAZZ 123 Latin Jazz 1 LatinJz1 124 Big Band 1 BigBand1 Dixland1 125 Dixieland 1 Dixland1 126 Guitar Swing 1 GtSwing1 127 Broadway Big Band BwayBand BwayBand 128 Swing Swing Swing Swing 129 Latin Jazz 2 LatinJz2 LatinJz2 130 Fusion Fusion Fusion 131 Acid Jazz AcidJazz AcidJazz AcidJazz AcidJazz AcidJazz AcidJazz 132 Cool Jazz Ballad CoolJzBd 133 Swing Shuffle SwingSfl 134 Big Band Medium BandMid 135 Dixieland 2 Dixland2 Dixland2 136 Acoustic Jazz AcoustJz 137 Guitar Swing 2 GtSwing2 138 Ragtime Ragtime Ragtime 139 Modern Jazz Ballad MdJzBald MdJzBald 140 Swing Ballad SwingBal 141 Orchestra Swing OrhSwing COUNTRY 142 Country Pop 1 CntyPop1 Ala Bluegrass 1 Blugras1 Blugras1 Blugras2 Blugras2 Blugras2 Blugras2 Blugras2 Blugras2 2/4 Country Ala Bluegrass 2 Blugras2 Blugras2 Blugras2 148 2/4 Country Dix CntyPopl CntyPopl CntyPopl CntyPopl Country Olk CntyPopl CntyPopl CntyPopl Country Olk CntyPopl CntyPopl CntyPopl Sing Country Suffle CnyShufl Country Sumba3 Samba3	118	Hip Hop Beat	HipHopBt
121 R&B Ballad 2 R&BBId2 122 British Soul Pop BritSoul SWING & JAZZ 123 Latin Jazz 1 LatinJz1 124 Big Band 1 BigBand1 125 Dixieland 1 Dixland1 126 Guitar Swing 1 GtSwing1 127 Broadway Big Band BwayBand 128 Swing Swing 129 Latin Jazz 2 LatinJz2 130 Fusion Fusion 131 Acid Jazz AcidJazz 132 Cool Jazz Ballad CoolJzBd 133 Swing Shuffle SwingSfl 134 Big Band Medium BandMid 135 Dixieland 2 Dixland2 136 Acoustic Jazz AcoustJz 137 Guitar Swing 2 GtSwing2 138 Ragtime Ragtime 139 Modern Jazz Ballad MdJzBald 140 Swing Ballad SwingBal 141 Orchestra Swing OrhSw	119	R&B	R&B
British Soul Pop BritSoul	120	Soul Beat	SoulBeat
SWING & JAZZ 123 Latin Jazz 1 LatinJz1 124 Big Band 1 BigBand1 125 Dixieland 1 Dixland1 126 Guitar Swing 1 GtSwing1 127 Broadway Big Band BwayBand 128 Swing Swing 129 Latin Jazz 2 LatinJz2 130 Fusion Fusion 131 Acid Jazz AcidJazz 132 Cool Jazz Ballad CoolJzBd 133 Swing Shuffle SwingSfl 134 Big Band Medium BandMid 135 Dixieland 2 Dixland2 136 Acoustic Jazz AcoustJz 137 Guitar Swing 2 GtSwing2 138 Ragtime Ragtime 139 Modern Jazz Ballad MdJzBald 140 Swing Ballad SwingBal 141 Orchestra Swing OrhSwing COUNTRY TotyPop1 Latin 143 Bluegrass 1 Blugras1 <td>121</td> <td>R&B Ballad 2</td> <td>R&BBld2</td>	121	R&B Ballad 2	R&BBld2
SWING & JAZZ 123 Latin Jazz 1 LatinJz1 124 Big Band 1 BigBand1 125 Dixieland 1 Dixland1 126 Guitar Swing 1 GtSwing1 127 Broadway Big Band BwayBand 128 Swing Swing 129 Latin Jazz 2 LatinJz2 130 Fusion Fusion 131 Acid Jazz AcidJazz 132 Cool Jazz Ballad CoolJzBd 133 Swing Shuffle SwingSfl 134 Big Band Medium BandMid 135 Dixieland 2 Dixland2 136 Acoustic Jazz AcoustJz 137 Guitar Swing 2 GtSwing2 138 Ragtime Ragtime 139 Modern Jazz Ballad MdJzBald 140 Swing Ballad SwingBal 141 Orchestra Swing OrhSwing COUNTRY TotyPop1 Latin 143 Bluegrass 1 Blugras1 <td>122</td> <td>British Soul Pop</td> <td>BritSoul</td>	122	British Soul Pop	BritSoul
123 Latin Jazz 1 LatinJz1 124 Big Band 1 BigBand1 125 Dixieland 1 Dixland1 126 Guitar Swing 1 GtSwing 1 127 Broadway Big Band BwayBand 128 Swing Swing 129 Latin Jazz 2 LatinJz2 130 Fusion Fusion 131 Acid Jazz AcidJazz 132 Cool Jazz Ballad CoolJzBd 133 Swing Shuffle SwingSfl 134 Big Band Medium BandMid 135 Dixieland 2 Dixland2 136 Acoustic Jazz AcoustJz 137 Guitar Swing 2 GtSwing2 138 Ragtime Ragtime 139 Modern Jazz Ballad MdJzBald 140 Swing Ballad SwingBal 141 Orchestra Swing OrhSwing COUNTRY T CntyPop1 143 Bluegrass 1 Blugras1 144 <t< td=""><td>SWI</td><td>•</td><td></td></t<>	SWI	•	
125 Dixieland 1 Dixland1 126 Guitar Swing 1 GtSwing1 127 Broadway Big Band BwayBand 128 Swing Swing 129 Latin Jazz 2 LatinJz2 130 Fusion Fusion 131 Acid Jazz AcidJazz 132 Cool Jazz Ballad CoolJzBd 133 Swing Shuffle SwingSfl 134 Big Band Medium BandMid 135 Dixieland 2 Dixland2 136 Acoustic Jazz AcoustJz 137 Guitar Swing 2 GtSwing2 138 Ragtime Ragtime 139 Modern Jazz Ballad SwingBal 140 Swing Ballad SwingBal 141 Orchestra Swing OrhSwing COUNTRY 142 Country Pop 1 CntyPop1 143 Bluegrass 1 Blugras1 144 8Beat Country BBtCnty 145 Modern Country ModrCnty 146 Country Pop 2 CntyPop2 147 Bluegrass 2 Blugras2 148 2/4 Country Urches Country Steps 150 Country Folk CntyFolk 151 Country Shuffle CnyShufl LATIN & LATIN DANCE 152 Samba 3 Samba3 153 Bossa Nova BosaNova 154 Latin Latin 155 New Reggae NewRegga 156 Reggae Dance DanRegga		1	LatinJz1
125 Dixieland 1 Dixiand1 126 Guitar Swing 1 GtSwing1 127 Broadway Big Band BwayBand 128 Swing Swing 129 Latin Jazz 2 LatinJz2 130 Fusion Fusion 131 Acid Jazz AcidJazz 132 Cool Jazz Ballad CoolJzBd 133 Swing Shuffle SwingSfl 134 Big Band Medium BandMid 135 Dixieland 2 Dixland2 136 Acoustic Jazz AcoustJz 137 Guitar Swing 2 GtSwing2 138 Ragtime Ragtime 139 Modern Jazz Ballad SwingBal 140 Swing Ballad SwingBal 141 Orchestra Swing OrhSwing COUNTRY 142 Country Pop 1 CntyPop1 143 Bluegrass 1 Blugras1 144 8Beat Country BetCnty 145 Modern Country ModrCnty 146 Country Pop 2 CntyPop2 147 Bluegrass 2 Blugras2 148 2/4 Country Quick Steps QuickStp 150 Country Shuffle CnyShufl LATIN & LATIN DANCE 152 Samba 3 Samba3 153 Bossa Nova BosaNova 154 Latin Latin 155 New Reggae NewRegga 156 Reggae Dance DanRegga			BigBand1
127 Broadway Big Band BwayBand 128 Swing Swing 129 Latin Jazz 2 LatinJz2 130 Fusion Fusion 131 Acid Jazz AcidJazz 132 Cool Jazz Ballad CoolJzBd 133 Swing Shuffle SwingSfl 134 Big Band Medium BandMid 135 Dixieland 2 Dixland2 136 Acoustic Jazz AcoustJz 137 Guitar Swing 2 GtSwing2 138 Ragtime Ragtime 139 Modern Jazz Ballad MdJzBald 140 Swing Ballad SwingBal 141 Orchestra Swing OrhSwing COUNTRY 142 Country Pop 1 CntyPop1 143 Bluegrass 1 Blugras1 144 8Beat Country BetCnty 145 Modern Country ModrCnty 146 Country Pop 2 CntyPop2 147 Bluegrass 2 Blugras2 148 2/4 Country 149 Country Guick Steps QuickStp 150 Country Shuffle CnyShufl LATIN & LATIN DANCE 152 Samba 3 Samba3 153 Bossa Nova BosaNova 154 Latin Latin 155 New Reggae NewRegga 156 Reggae Dance DanRegga	125		
127 Broadway Big Band BwayBand 128 Swing Swing 129 Latin Jazz 2 LatinJz2 130 Fusion Fusion 131 Acid Jazz AcidJazz 132 Cool Jazz Ballad CoolJzBd 133 Swing Shuffle SwingSfl 134 Big Band Medium BandMid 135 Dixieland 2 Dixland2 136 Acoustic Jazz AcoustJz 137 Guitar Swing 2 GtSwing2 138 Ragtime Ragtime 139 Modern Jazz Ballad MdJzBald 140 Swing Ballad SwingBal 141 Orchestra Swing OrhSwing COUNTRY 142 Country Pop 1 CntyPop1 143 Bluegrass 1 Blugras1 144 8Beat Country BetCnty 145 Modern Country ModrCnty 146 Country Pop 2 CntyPop2 147 Bluegrass 2 Blugras2 148 2/4 Country 149 Country Guick Steps QuickStp 150 Country Shuffle CnyShufl LATIN & LATIN DANCE 152 Samba 3 Samba3 153 Bossa Nova BosaNova 154 Latin Latin 155 New Reggae NewRegga 156 Reggae Dance DanRegga			GtSwing1
128 Swing 129 Latin Jazz 2 130 Fusion 131 Acid Jazz 132 Cool Jazz Ballad 133 Swing Shuffle 134 Big Band Medium 135 Dixieland 2 136 Acoustic Jazz 137 Guitar Swing 2 138 Ragtime 139 Modern Jazz Ballad 140 Swing Ballad 141 Orchestra Swing 142 Country Pop 1 143 Bluegrass 1 144 8Beat Country 145 Modern Country 146 Country Pop 2 147 Bluegrass 2 148 2/4 Country 149 Country Folk 150 Country Folk 151 Country Shuffle 152 Samba 3 153 Bossa Nova 154 Latin 155 New Reggae 100 COUNTReg 130 Cool Jazz 130 Cool Jazz 131 Coultand 2 132 Cool Jazz 133 Cool Jazz 134 Cool Jazz 135 Cool Jazz 136 Acoustic Jazz 137 Guitar Swing 2 138 Ragtime 139 Modern Jazz Ballad 140 SwingBallad 140 SwingBallad 141 Orchestra Swing 141 Orchestra Swing 142 Country Pop 1 143 Bluegrass 1 144 Beat Country 145 Modern Country 146 Country Pop 2 147 Bluegrass 2 148 2/4 Country 149 Country Quick Steps 150 Country Folk 151 Country Shuffle 152 Samba 3 153 Bossa Nova 154 Latin 155 New Reggae 156 Reggae Dance DanRegga	-	-	
129 Latin Jazz 2 130 Fusion Fu			
130 Fusion Fusion 131 Acid Jazz AcidJazz 132 Cool Jazz Ballad CoolJzBd 133 Swing Shuffle SwingSfl 134 Big Band Medium BandMid 135 Dixieland 2 Dixland2 136 Acoustic Jazz AcoustJz 137 Guitar Swing 2 GtSwing2 138 Ragtime Ragtime 139 Modern Jazz Ballad MdJzBald 140 Swing Ballad SwingBal 141 Orchestra Swing OrhSwing COUNTRY 142 Country Pop 1 CntyPop1 143 Bluegrass 1 Blugras1 144 8Beat Country 8BtCnty 145 Modern Country ModrCnty 146 Country Pop 2 CntyPop2 147 Bluegrass 2 Blugras2 148 2/4 Country Quick Steps QuickStp 150 Country Folk CntyFolk 151 Country Shuffle CnyShufl LATIN & LATIN DANCE 152 Samba 3 Samba3 153 Bossa Nova BosaNova 154 Latin Latin 155 New Reggae NewRegga 156 Reggae Dance DanRegga			
131 Acid Jazz 132 Cool Jazz Ballad 133 Swing Shuffle 134 Big Band Medium 135 Dixieland 2 136 Acoustic Jazz 137 Guitar Swing 2 138 Ragtime 139 Modern Jazz Ballad 140 Swing Ballad 141 Orchestra Swing 142 Country Pop 1 143 Bluegrass 1 144 8Beat Country 145 Modern Country 146 Country Pop 2 147 Bluegrass 2 148 2/4 Country Polk 150 Country Folk 151 Country Shuffle 152 Samba 3 153 Bossa Nova 154 Latin 155 New Reggae 138 Radime 149 Dixland2 150 AcoustJz 150 Dixland2 150 AcoustJz 150 AcoustJz 150 AcoustJz 150 AcoustJz 150 AcoustJz 150 Coulty Pop 1 150 Country Pop 1 150 Country Country 150 Country Shuffle 151 Country Shuffle 152 Samba 3 153 Bossa Nova 154 Latin 155 New Reggae 156 Reggae Dance 150 Dixland2 154 Latin 155 New Reggae 156 Reggae Dance 152 Dixland2 154 Latin 155 New Reggae 156 Reggae Dance 152 Dixland2 154 Country Coolly C			
132 Cool Jazz Ballad CoolJzBd 133 Swing Shuffle SwingSfl 134 Big Band Medium BandMid 135 Dixieland 2 Dixland2 136 Acoustic Jazz AcoustJz 137 Guitar Swing 2 GtSwing2 138 Ragtime Ragtime 139 Modern Jazz Ballad MdJzBald 140 Swing Ballad SwingBal 141 Orchestra Swing OrhSwing COUNTRY 142 Country Pop 1 CntyPop1 143 Bluegrass 1 Blugras1 144 8Beat Country 8BtCnty 145 Modern Country ModrCnty 146 Country Pop 2 CntyPop2 147 Bluegrass 2 Blugras2 148 2/4 Country Quick Steps QuickStp 150 Country Folk CntyFolk 151 Country Shuffle CnyShufl LATIN & LATIN DANCE 152 Samba 3 Samba3 153 Bossa Nova BosaNova 154 Latin Latin 155 New Reggae NewRegga 156 Reggae Dance DanRegga			
133 Swing Shuffle SwingSfl 134 Big Band Medium BandMid 135 Dixieland 2 Dixland2 136 Acoustic Jazz AcoustJz 137 Guitar Swing 2 GtSwing2 138 Ragtime Ragtime 139 Modern Jazz Ballad MdJzBald 140 Swing Ballad SwingBal 141 Orchestra Swing OrhSwing COUNTRY 142 Country Pop 1 CntyPop1 143 Bluegrass 1 Blugras1 144 8Beat Country ModrCnty 145 Modern Country ModrCnty 146 Country Pop 2 CntyPop2 147 Bluegrass 2 Blugras2 148 2/4 Country Quick Steps QuickStp 150 Country Folk CntyFolk 151 Country Shuffle CnyShufl LATIN & LATIN DANCE 152 Samba 3 Samba3 153 Bossa Nova BosaNova 154 Latin Latin 155 New Reggae NewRegga 156 Reggae Dance DanRegga			
134 Big Band Medium 135 Dixieland 2 136 Acoustic Jazz AcoustJz 137 Guitar Swing 2 138 Ragtime 139 Modern Jazz Ballad MdJzBald 140 Swing Ballad SwingBal 141 Orchestra Swing OrhSwing COUNTRY 142 Country Pop 1 CntyPop1 143 Bluegrass 1 Blugras1 144 8Beat Country 8BtCnty 145 Modern Country ModrCnty 146 Country Pop 2 CntyPop2 147 Bluegrass 2 Blugras2 148 2/4 Country Quick Steps QuickStp 150 Country Shuffle CnyShufl LATIN & LATIN DANCE 152 Samba 3 Samba3 153 Bossa Nova BosaNova 154 Latin Latin 155 New Reggae NewRegga 156 Reggae Dance DanRegga			
136 Acoustic Jazz AcoustJz 137 Guitar Swing 2 GtSwing2 138 Ragtime Ragtime 139 Modern Jazz Ballad MdJzBald 140 Swing Ballad SwingBal 141 Orchestra Swing OrhSwing COUNTRY 142 Country Pop 1 CntyPop1 143 Bluegrass 1 Blugras1 144 8Beat Country 8BtCnty 145 Modern Country ModrCnty 146 Country Pop 2 CntyPop2 147 Bluegrass 2 Blugras2 148 2/4 Country Quick Steps QuickStp 150 Country Folk CntyFolk 151 Country Shuffle CnyShufl LATIN & LATIN DANCE 152 Samba 3 Samba3 153 Bossa Nova BosaNova 154 Latin Latin 155 New Reggae NewRegga 156 Reggae Dance DanRegga			
136 Acoustic Jazz AcoustJz 137 Guitar Swing 2 GtSwing2 138 Ragtime Ragtime 139 Modern Jazz Ballad MdJzBald 140 Swing Ballad SwingBal 141 Orchestra Swing OrhSwing COUNTRY 142 Country Pop 1 CntyPop1 143 Bluegrass 1 Blugras1 144 8Beat Country 8BtCnty 145 Modern Country ModrCnty 146 Country Pop 2 CntyPop2 147 Bluegrass 2 Blugras2 148 2/4 Country Quick Steps QuickStp 150 Country Folk CntyFolk 151 Country Shuffle CnyShufl LATIN & LATIN DANCE 152 Samba 3 Samba3 153 Bossa Nova BosaNova 154 Latin Latin 155 New Reggae NewRegga 156 Reggae Dance DanRegga		-	
137 Guitar Swing 2 GtSwing2 138 Ragtime Ragtime 139 Modern Jazz Ballad MdJzBald 140 Swing Ballad SwingBal 141 Orchestra Swing OrhSwing COUNTRY 142 Country Pop 1 CntyPop1 143 Bluegrass 1 Blugras1 144 8Beat Country 8BtCnty 145 Modern Country ModrCnty 146 Country Pop 2 CntyPop2 147 Bluegrass 2 Blugras2 148 2/4 Country 2/4Cntry 149 Country Quick Steps QuickStp 150 Country Folk CntyFolk 151 Country Shuffle CnyShufl LATIN & LATIN DANCE 152 Samba 3 Samba3 153 Bossa Nova BosaNova 154 Latin Latin 155 New Reggae NewRegga 156 Reggae Dance DanRegga			
138 Ragtime Ragtime 139 Modern Jazz Ballad MdJzBald 140 Swing Ballad SwingBal 141 Orchestra Swing OrhSwing COUNTRY 142 Country Pop 1 CntyPop1 143 Bluegrass 1 Blugras1 144 8Beat Country 8BtCnty 145 Modern Country ModrCnty 146 Country Pop 2 CntyPop2 147 Bluegrass 2 Blugras2 148 2/4 Country 2/4Cntry 149 Country Quick Steps QuickStp 150 Country Folk CntyFolk 151 Country Shuffle CnyShufl LATIN & LATIN DANCE 152 Samba 3 Samba3 153 Bossa Nova BosaNova 154 Latin Latin 155 New Reggae NewRegga 156 Reggae Dance DanRegga			
139 Modern Jazz Ballad MdJzBald 140 Swing Ballad SwingBal 141 Orchestra Swing OrhSwing COUNTRY 142 Country Pop 1 CntyPop1 143 Bluegrass 1 Blugras1 144 8Beat Country ModrCnty 145 Modern Country ModrCnty 146 Country Pop 2 CntyPop2 147 Bluegrass 2 Blugras2 148 2/4 Country 2/4Cntry 149 Country Quick Steps QuickStp 150 Country Folk CntyFolk 151 Country Shuffle CnyShufl LATIN & LATIN DANCE 152 Samba 3 Samba3 153 Bossa Nova BosaNova 154 Latin Latin 155 New Reggae NewRegga 156 Reggae Dance DanRegga		_	
140 Swing Ballad SwingBal 141 Orchestra Swing OrhSwing COUNTRY 142 Country Pop 1 CntyPop1 143 Bluegrass 1 Blugras1 144 8Beat Country 8BtCnty 145 Modern Country ModrCnty 146 Country Pop 2 CntyPop2 147 Bluegrass 2 Blugras2 148 2/4 Country 2/4Cntry 149 Country Quick Steps QuickStp 150 Country Folk CntyFolk 151 Country Shuffle CnyShufl LATIN & LATIN DANCE 152 Samba 3 Samba3 153 Bossa Nova BosaNova 154 Latin Latin 155 New Reggae NewRegga 156 Reggae Dance DanRegga		0	
141Orchestra SwingOrhSwingCOUNTRY142Country Pop 1CntyPop1143Bluegrass 1Blugras11448Beat Country8BtCnty145Modern CountryModrCnty146Country Pop 2CntyPop2147Bluegrass 2Blugras21482/4 Country2/4Cntry149Country Quick StepsQuickStp150Country FolkCntyFolk151Country ShuffleCnyShuflLATIN & LATIN DANCE152Samba 3153Bossa NovaBosaNova154LatinLatin155New ReggaeNewRegga156Reggae DanceDanRegga			
COUNTRY 142 Country Pop 1 CntyPop1 143 Bluegrass 1 Blugras1 144 8Beat Country 8BtCnty 145 Modern Country ModrCnty 146 Country Pop 2 CntyPop2 147 Bluegrass 2 Blugras2 148 2/4 Country 2/4Cntry 149 Country Quick Steps QuickStp 150 Country Folk CntyFolk 151 Country Shuffle CnyShufl LATIN & LATIN DANCE 152 Samba 3 Samba3 153 Bossa Nova BosaNova 154 Latin Latin 155 New Reggae NewRegga 156 Reggae Dance DanRegga			
142Country Pop 1CntyPop1143Bluegrass 1Blugras11448Beat Country8BtCnty145Modern CountryModrCnty146Country Pop 2CntyPop2147Bluegrass 2Blugras21482/4 Country2/4Cntry149Country Quick StepsQuickStp150Country FolkCntyFolk151Country ShuffleCnyShuflLATIN & LATIN DANCELATIN & LATIN DANCE152Samba 3Samba3153Bossa NovaBosaNova154LatinLatin155New ReggaeNewRegga156Reggae DanceDanRegga			Omswing
143 Bluegrass 1 Blugras1 144 8Beat Country 8BtCnty 145 Modern Country ModrCnty 146 Country Pop 2 CntyPop2 147 Bluegrass 2 Blugras2 148 2/4 Country 2/4Cntry 149 Country Quick Steps QuickStp 150 Country Folk CntyFolk 151 Country Shuffle CnyShufl LATIN & LATIN DANCE 152 Samba 3 Samba3 153 Bossa Nova BosaNova 154 Latin Latin 155 New Reggae NewRegga 156 Reggae Dance DanRegga			CntyDon1
144 8Beat Country 8BtCnty 145 Modern Country ModrCnty 146 Country Pop 2 CntyPop2 147 Bluegrass 2 Blugras2 148 2/4 Country 2/4Cntry 149 Country Quick Steps QuickStp 150 Country Folk CntyFolk 151 Country Shuffle CnyShufl LATIN & LATIN DANCE 152 Samba 3 Samba3 153 Bossa Nova BosaNova 154 Latin Latin 155 New Reggae NewRegga 156 Reggae Dance DanRegga			
145Modern CountryModrCnty146Country Pop 2CntyPop2147Bluegrass 2Blugras21482/4 Country2/4Cntry149Country Quick StepsQuickStp150Country FolkCntyFolk151Country ShuffleCnyShuflLATIN & LATIN DANCE152Samba 3153Bossa NovaBosaNova154LatinLatin155New ReggaeNewRegga156Reggae DanceDanRegga		•	
146Country Pop 2CntyPop2147Bluegrass 2Blugras21482/4 Country2/4Cntry149Country Quick StepsQuickStp150Country FolkCntyFolk151Country ShuffleCnyShuflLATIN & LATIN DANCE152Samba 3153Bossa NovaBosaNova154LatinLatin155New ReggaeNewRegga156Reggae DanceDanRegga		-	
147 Bluegrass 2 Blugras2 148 2/4 Country 2/4Cntry 149 Country Quick Steps QuickStp 150 Country Folk CntyFolk 151 Country Shuffle CnyShufl LATIN & LATIN DANCE 152 Samba 3 Samba3 153 Bossa Nova BosaNova 154 Latin Latin 155 New Reggae NewRegga 156 Reggae Dance DanRegga		-	-
1482/4 Country2/4Cntry149Country Quick StepsQuickStp150Country FolkCntyFolk151Country ShuffleCnyShuflLATIN & LATIN DANCE152Samba 3Samba 3153Bossa NovaBosaNova154LatinLatin155New ReggaeNewRegga156Reggae DanceDanRegga	-		* '
149Country Quick StepsQuickStp150Country FolkCntyFolk151Country ShuffleCnyShuflLATIN & LATIN DANCE152Samba 3Samba 3153Bossa NovaBosaNova154LatinLatin155New ReggaeNewRegga156Reggae DanceDanRegga		-	
150 Country Folk CntyFolk 151 Country Shuffle CnyShufl LATIN & LATIN DANCE 152 Samba 3 Samba3 153 Bossa Nova BosaNova 154 Latin Latin 155 New Reggae NewRegga 156 Reggae Dance DanRegga		,	
151 Country Shuffle CnyShufl LATIN & LATIN DANCE 152 Samba 3 Samba3 153 Bossa Nova BosaNova 154 Latin Latin 155 New Reggae NewRegga 156 Reggae Dance DanRegga			· ·
LATIN & LATIN DANCE 152 Samba 3 Samba3 153 Bossa Nova BosaNova 154 Latin Latin 155 New Reggae NewRegga 156 Reggae Dance DanRegga		·	
152Samba 3Samba3153Bossa NovaBosaNova154LatinLatin155New ReggaeNewRegga156Reggae DanceDanRegga			CnyShufl
153 Bossa Nova BosaNova 154 Latin Latin 155 New Reggae NewRegga 156 Reggae Dance DanRegga			
154 Latin Latin 155 New Reggae NewRegga 156 Reggae Dance DanRegga			
155New ReggaeNewRegga156Reggae DanceDanRegga			
156 Reggae Dance DanRegga			
33			
157 Paso Doble Pasodobl			
	157	Paso Doble	Pasodobl

159	158	Lite Bossa	LteBossa
160 Beguine 3 Beguine 3 161 Slow Bolero SlBolero 162 Disco Samba DscSamba 163 Mambo Mambo 164 Meneito Meneito 165 Rumba 2 Rumba2 166 Rumba 3 Rumba3 167 Tikitikita Tikitikta 168 Lambada Lambada 169 Pop Cha Cha 1 PChaCha1 170 Pop Cha Cha 2 PChaCha2 171 Salsa 2 Salsa2 WALTZ ** TRADITIONAL 172 Waltz Old Waltz 173 Old Waltz EngWaltz 174 English Waltz EngWaltz 175 German Waltz GemWaltz 176 Italian Mazurka Italamazuk 177 Mexico Waltz MexWaltz 178 Vienna Waltz Werwaltz 179 Italian Mazurka Italamazuk 170 Mexico Waltz SiwWitz2			
161 Slow Bolero SIBolero 162 Disco Samba DscSamba 163 Mambo Mambo Meneito Meneito Meneito 164 Meneito Meneito 165 Rumba 2 Rumba2 166 Rumba 3 Rumba3 167 Tikitikita Tikitikta 168 Lambada Lambada 169 Pop Cha Cha 1 PChaCha1 170 Pop Cha Cha 2 PChaCha2 171 Salsa 2 Salsa2 WALTZ & TRADITIONAL 172 Waltz Old Waltz 173 Old Waltz Old Waltz 174 English Waltz Engwaltz 175 German Waltz GemWaltz 176 Italian Mazurka Italwazuk 177 Mexico Waltz MexWaltz 178 Vienna Waltz WewWaltz 179 Slow Waltz 2 SiwWitz2 180 Jazz Waltz Jazz Witz			
162 Disco Samba DscSamba 163 Mambo Mambo 164 Meneito Meneito 165 Rumba 2 Rumba2 166 Rumba 3 Rumba3 167 Tikitkita Tikitkita 168 Lambada Lambada 169 Pop Cha Cha 1 PChaCha1 170 Pop Cha Cha 2 PChaCha2 171 Salsa 2 Salsa2 WALTZ & TRADITIONAL 172 Waltz Old Waltz 173 Old Waltz Old Waltz 174 English Waltz EngWaltz 175 German Waltz GemWaltz 176 Italian Mazurka Italamazuk 177 Mexico Waltz Mexwaltz 178 Vienna Waltz VinaWitz 179 Slow Waltz 2 SiwWitz2 180 Jazz Waltz JazzWitz 181 Polka GeMarch 182 6/8 March 6/8March <t< td=""><td></td><td>-</td><td>-</td></t<>		-	-
163 Mambo Mambo 164 Meneito Meneito 165 Rumba 2 Rumba2 166 Rumba 3 Rumba3 167 Tikitikita Tikitikta 168 Lambada Lambada 169 Pop Cha Cha 1 PChaCha1 170 Pop Cha Cha 2 PChaCha2 171 Salsa 2 Salsa2 WALTZ & TRADITIONAL 172 Waltz OldWaltz 173 Old Waltz OldWaltz 174 English Waltz EngWaltz 175 German Waltz GemWaltz 176 Italian Mazurka ItalMazuk Mexico Waltz MexWaltz 178 Vienna Waltz WinaWitz 179 Slow Waltz 2 SlwWitz2 180 Jazz Waltz JazzWitz 181 Polka Polka 182 6/8 March 6/8March 183 German Polka GemPolka 184 P			
164 Meneito Meneito 165 Rumba 2 Rumba2 166 Rumba 3 Rumba3 167 Tikitikita Tikitkta 168 Lambada Lambada 169 Pop Cha Cha 1 PChaCha1 170 Pop Cha Cha 2 PChaCha2 171 Salsa 2 Salsa2 WALTZ & TRADITIONAL 172 Waltz Waltz 173 Old Waltz OldWaltz 174 English Waltz EngWaltz 175 German Waltz GemWaltz 176 Italian Mazurka Italiazuk 177 Mexico Waltz MexWaltz 178 Vienna Waltz VinaWitz 179 Slow Waltz SlowVitz2 180 Jazz Waltz JazzWitz 181 Polka MexWaltz 182 6/8 March 6/8March 183 German Polka GemPolka 184 Party Polka PtyPolka			
165 Rumba 2 Rumba3 166 Rumba 3 Rumba3 167 Tikitikita Tikitkta 168 Lambada Lambada 169 Pop Cha Cha 1 PChaCha2 170 Pop Cha Cha 2 PChaCha2 171 Salsa 2 Salsa2 WALTZ & TRADITIONAL 172 Waltz Waltz 173 Old Waltz OldWaltz 174 English Waltz EngWaltz 175 German Waltz GemWaltz 176 Italian Mazurka Italamazuk 177 Mexico Waltz MexWaltz 178 Vienna Waltz VinaWitz 179 Slow Waltz SlowVitz2 180 Jazz Waltz JazzWitz 181 Polka Polka 26 /8 March 6/8March 6/8March 183 German Polka GemPolka 184 Party Polka PtyPolka 185 Army March ArmMarch <t< td=""><td></td><td></td><td></td></t<>			
166 Rumba 3 Rumba3 167 Tikitikita Tikitkta 168 Lambada Lambada 169 Pop Cha Cha 1 PChaCha1 170 Pop Cha Cha 2 PChaCha2 171 Salsa 2 Salsa2 WALTZ & TRADITIONAL 172 Waltz Waltz 173 Old Waltz OldWaltz 174 English Waltz EngWaltz 175 German Waltz GemWaltz 176 Italian Mazurka ItaMazuk 177 Mexico Waltz MexWaltz 178 Vienna Waltz VinaWitz 179 Slow Waltz 2 SilwWitz2 180 Jazz Waltz JazzWitz 181 Polka Polka 182 6/8 March 6/8March 183 German Polka GemPolka 184 Party Polka PtyPolka 185 Army March March 186 March March <t< td=""><td></td><td></td><td></td></t<>			
167 Tikitikita Tikitkta 168 Lambada Lambada 169 Pop Cha Cha 1 PChaCha1 170 Pop Cha Cha 2 PChaCha2 171 Salsa 2 Salsa2 WALTZ & TRADITIONAL 172 Waltz Waltz 173 Old Waltz DidWaltz 174 English Waltz EngWaltz 175 German Waltz GemWaltz 176 Italian Mazurka ItaMazuk 177 Mexico Waltz MexWaltz 178 Vienna Waltz VinaWitz 179 Slow Waltz SiwWitz 180 Jazz Waltz JazzWitz 181 Polka Polka 182 6/8 March 6/8March 183 German Polka GemPolka 184 Party Polka PtyPolka 185 Army March ArmMarch 186 March March 187 US March US March			
168 Lambada Lambada 169 Pop Cha Cha 1 PChaCha1 170 Pop Cha Cha 2 PChaCha2 171 Salsa 2 Salsa2 WALTZ & TRADITIONAL 172 Waltz Waltz 173 Old Waltz OldWaltz 174 English Waltz EngWaltz 175 German Waltz GemWaltz 176 Italian Mazurka ItaMazuk 177 Mexico Waltz MexWaltz 178 Vienna Waltz VinaWitz 179 Slow Waltz SlowVitz2 180 Jazz Waltz JazzWitz 181 Polka Polka 182 6/8 March 6/8March 183 German Polka GemPolka 184 Party Polka PtyPolka 185 Army March ArmMarch 186 March Mazurka 187 US March USMarch 188 Musette Musette <			
169 Pop Cha Cha 1 PChaCha1 170 Pop Cha Cha 2 PChaCha2 171 Salsa 2 Salsa2 WALTZ & TRADITIONAL 172 Waltz Waltz 173 Old Waltz CldWaltz 174 English Waltz EngWaltz 175 German Waltz GemWaltz 176 Italian Mazurka ItaMazuk 177 Mexico Waltz MexWaltz 178 Vienna Waltz VinaWitz 179 Slow Waltz SlwWitz2 180 Jazz Waltz JazzWitz 181 Polka Polka 182 6/8 March 6/8March 183 German Polka GemPolka 184 Party Polka PtyPolka 185 Army March ArmMarch 186 March March 187 US March USMarch 188 Musette Musette 189 French Musette FMusette			
170 Pop Cha Cha 2 PChaCha2 171 Salsa 2 Salsa2 WALTZ & TRADITIONAL Waltz 172 Waltz Udwaltz 173 Old Waltz EngWaltz 174 English Waltz EngWaltz 175 German Waltz GemWaltz 176 Italian Mazurka ItaMazuk 177 Mexico Waltz MexWaltz 178 Vienna Waltz VinaWltz 179 Slow Waltz 2 SiwWitz2 180 Jazz Waltz JazzWitz 181 Polka Polka 182 6/8 March 6/8March 183 German Polka GemPolka 184 Party Polka PtyPolka 185 Army March ArmMarch 186 March March 187 US March USMarch 188 Musette Musette 189 French Musette FMusette 180 Mazurka Mazurka <			
171		•	
WALTZ & TRADITIONAL 172 Waltz Waltz 173 Old Waltz OldWaltz 174 English Waltz EngWaltz 175 German Waltz GemWaltz 176 Italian Mazurka ItaMazuk 177 Mexico Waltz MexWaltz 178 Vienna Waltz VinaWitz 179 Slow Waltz SlwWitz2 180 Jazz Waltz JazzWitz 181 Polka 6/8March 182 6/8 March 6/8March 183 German Polka GemPolka 184 Party Polka PtyPolka 185 Army March ArmMarch 186 March March 187 US March USMarch 188 Musette Musette 189 French Musette FMusette 189 French Musette FMusette 190 Mazurka Mozurka WORLD 191 Enka Ball		<u>'</u>	
172 Waltz Waltz 173 Old Waltz OldWaltz 174 English Waltz EngWaltz 175 German Waltz GemWaltz 176 Italian Mazurka ItaMazuk 177 Mexico Waltz MexWaltz 178 Vienna Waltz VinaWitz 179 Slow Waltz SlwWitz2 180 Jazz Waltz JazzWitz 181 Polka Polka 182 6/8 March 6/8March 183 German Polka GemPolka 184 Party Polka PtyPolka 185 Army March ArmMarch 186 March March 187 US March USMarch 188 Musette Musette 189 French Musette FMusette 190 Mazurka Mazurka WORLD World EnkaBald 192 Laendler Laendler 193 Hawaiian Hawaiian			54.542
173 Old Waltz OldWaltz 174 English Waltz EngWaltz 175 German Waltz GemWaltz 176 Italian Mazurka ItaMazuk 177 Mexico Waltz MexWaltz 178 Vienna Waltz VinaWltz 179 Slow Waltz 2 SlwWltz2 180 Jazz Waltz JazzWltz 181 Polka Polka 182 6/8 March 6/8March 183 German Polka GemPolka 184 Party Polka PtyPolka 185 Army March ArmMarch 186 March March 187 US March USMarch 188 Musette Musette 189 French Musette FMusette 189 French Musette FMusette 190 Mazurka Mazurka WORLD Work Laendler 191 Enka Ballad EnkaBald 192 Laendler Laendle			Waltz
174 English Waltz EngWaltz 175 German Waltz GemWaltz 176 Italian Mazurka ItaMazuk 177 Mexico Waltz MexWaltz 178 Vienna Waltz VinaWltz 179 Slow Waltz 2 SlwWltz2 180 Jazz Waltz JazzWltz 181 Polka Polka 182 6/8 March 6/8March 183 German Polka GemPolka 184 Party Polka PtyPolka 185 Army March ArmMarch 186 March March 187 US March USMarch 188 Musette Musette 189 French Musette FMusette 189 French Musette FMusette 190 Mazurka WORLD 191 Enka Ballad EnkaBald 192 Laendler Laendler 193 Hawaiian Hawaiian 194 Sirtake Sirtake </td <td></td> <td></td> <td></td>			
175 German Waltz GemWaltz 176 Italian Mazurka ItaMazuk 177 Mexico Waltz MexWaltz 178 Vienna Waltz VinaWitz 179 Slow Waltz 2 SlwWltz2 180 Jazz Waltz JazzWltz 181 Polka Polka 182 6/8 March 6/8March 183 German Polka GemPolka 184 Party Polka PtyPolka 185 Army March ArmMarch 186 March March 187 US March USMarch 188 Musette Musette 189 French Musette FMusette 190 Mazurka Mazurka WORLD WORLD 191 Enka Ballad EnkaBald 192 Laendler Laendler 193 Hawaiian Hawaiian 194 Sirtake Sirtake 195 Dangdut Dangdut 196			
176 Italian Mazurka ItaMazuk 177 Mexico Waltz MexWaltz 178 Vienna Waltz VinaWitz 179 Slow Waltz 2 SlwWitz2 180 Jazz Waltz JazzWitz 181 Polka Polka 182 6/8 March 6/8March 183 German Polka GemPolka 184 Party Polka PtyPolka 185 Army March ArmMarch 186 March USMarch 187 US March USMarch 188 Musette Musette 189 French Musette FMusette 190 Mazurka Mazurka WORLD Work Mazurka 191 Enka Ballad EnkaBald 192 Laendler Laendler 193 Hawaiian Hawaiian 194 Sirtake Sirtake 195 Dangdut Dangdut 196 6/8 Flipper 6/8 Flipp <td></td> <td></td> <td></td>			
177 Mexico Waltz MexWaltz 178 Vienna Waltz VinaWltz 179 Slow Waltz 2 SlwWltz2 180 Jazz Waltz JazzWltz 181 Polka Polka 182 6/8 March 6/8March 183 German Polka GemPolka 184 Party Polka ArmMarch 185 Army March ArmMarch 186 March March 187 US March USMarch 188 Musette Musette 189 French Musette FMusette 189 French Musette FMusette 190 Mazurka Mazurka WORLD World Britale 191 Enka Ballad EnkaBald 192 Laendler Laendler 193 Hawaiian Hawaiian 194 Sirtake Sirtake 195 Dangdut Dangdut 196 6/8 Flipper 6/8Flipp			
178 Vienna Waltz VinaWltz 179 Slow Waltz 2 SlwWltz2 180 Jazz Waltz JazzWltz 181 Polka Polka 182 6/8 March 6/8March 183 German Polka GemPolka 184 Party Polka PtyPolka 185 Army March ArmMarch 186 March March 187 US March USMarch 188 Musette Musette 189 French Musette FMusette 189 French Musette FMusette 190 Mazurka Mazurka WORLD World Laendle 191 Enka Ballad EnkaBald 192 Laendler Laendler 193 Hawaiian Hawaiian 194 Sirtake Sirtake 195 Dangdut Dangdut 196 6/8 Flipper 6/8Flipp 197 New Age NewAge			
179 Slow Waltz 2 SlwWltz2 180 Jazz Waltz JazzWltz 181 Polka 6/8 March 182 6/8 March 6/8 March 183 German Polka GemPolka 184 Party Polka PtyPolka 185 Army March ArmMarch 186 March USMarch 187 US March USMarch 188 Musette Musette 189 French Musette FMusette 190 Mazurka Mazurka WORLD World Laendler 191 Enka Ballad EnkaBald 192 Laendler Laendler 193 Hawaiian Hawaiian 194 Sirtake Sirtake 195 Dangdut Dangdut 196 6/8 Flipper 6/8Flipp 197 New Age NewAge 198 Tarantella Tarantell 199 Scottish Scottish <tr< td=""><td></td><td></td><td>VinaWltz</td></tr<>			VinaWltz
180 Jazz Waltz JazzWltz 181 Polka Polka 182 6/8 March 6/8March 183 German Polka GemPolka 184 Party Polka PtyPolka 185 Army March ArmMarch 186 March March 187 US March USMarch 188 Musette Musette 189 French Musette FMusette 190 Mazurka Mazurka WORLD 191 Enka Ballad EnkaBald 192 Laendler Laendler 193 Hawaiian Hawaiian 194 Sirtake Sirtake 195 Dangdut Dangdut 196 6/8 Flipper 6/8 Flipp 197 New Age NewAge 198 Tarantella Tarantell 199 Scottish Scottish 200 Norteno Norteno INDIA Dep/Rupk <td></td> <td></td> <td></td>			
182 6/8 March 6/8March 183 German Polka GemPolka 184 Party Polka PtyPolka 185 Army March ArmMarch 186 March USMarch 187 US March USMarch 188 Musette Musette 189 French Musette FMusette 190 Mazurka Mazurka WORLD 191 Enka Ballad EnkaBald 192 Laendler Laendler 193 Hawaiian Hawaiian 194 Sirtake Sirtake 195 Dangdut Dangdut 196 6/8 Flipper 6/8Flipp 197 New Age NewAge 198 Tarantella Tarantel 199 Scottish Scottish 200 Norteno Norteno INDIA Dep/Rupk Dep/Rupk 202 Dadra Dadra 203 Bangla			
Remain Polka GemPolka Remain Polka PtyPolka Remain Re			
184Party PolkaPtyPolka185Army MarchArmMarch186MarchMarch187US MarchUSMarch188MusetteMusette189French MusetteFMusette190MazurkaMazurkaWORLD191Enka BalladEnkaBald192LaendlerLaendler193HawaiianHawaiian194SirtakeSirtake195DangdutDangdut1966/8 Flipper6/8 Flipp197New AgeNewAge198TarantellaTarantel199ScottishScottish200NortenoNortenoINDIA201Dep/RupakDep/Rupk202DadraDadra203BanglaBangla204BhajanBhajan205Keherwa 1Keherwa 2207DholkiDholki208GhazalGhazal209AasameeAasamee	182	6/8 March	6/8March
184Party PolkaPtyPolka185Army MarchArmMarch186MarchMarch187US MarchUSMarch188MusetteMusette189French MusetteFMusette190MazurkaMazurkaWORLD191Enka BalladEnkaBald192LaendlerLaendler193HawaiianHawaiian194SirtakeSirtake195DangdutDangdut1966/8 Flipper6/8 Flipp197New AgeNewAge198TarantellaTarantel199ScottishScottish200NortenoNortenoINDIA201Dep/RupakDep/Rupk202DadraDadra203BanglaBangla204BhajanBhajan205Keherwa 1Keherwa 2207DholkiDholki208GhazalGhazal209AasameeAasamee	183	German Polka	GemPolka
185 Army March ArmMarch 186 March March 187 US March USMarch 188 Musette Musette 189 French Musette FMusette 190 Mazurka Mazurka WORLD 191 Enka Ballad EnkaBald 192 Laendler Laendler 193 Hawaiian Hawaiian 194 Sirtake Sirtake 195 Dangdut Dangdut 196 6/8 Flipper 6/8 Flipp 197 New Age NewAge 198 Tarantella Tarantel 199 Scottish Scottish 200 Norteno Norteno INDIA 201 Dep/Rupak Dep/Rupk 202 Dadra Dadra 203 Bangla Bangla 204 Bhajan Bhajan 205 Keherwa 1 Keherwa 2 207 Dholki Dholki 208 Ghazal 209 Aasamee		Party Polka	PtvPolka
186MarchMarch187US MarchUSMarch188MusetteMusette189French MusetteFMusette190MazurkaMazurkaWORLD191Enka BalladEnkaBald192LaendlerLaendler193HawaiianHawaiian194SirtakeSirtake195DangdutDangdut1966/8 Flipper6/8 Flipp197New AgeNewAge198TarantellaTarantel199ScottishScottish200NortenoNortenoINDIADep/Rupk201Dep/RupakDep/Rupk202DadraDadra203BanglaBangla204BhajanBhajan205Keherwa 1Keherwa 1206Keherwa 2Keherwa 2207DholkiDholki208GhazalGhazal209AasameeAasamee		-	,
188MusetteMusette189French MusetteFMusette190MazurkaMazurkaWORLD191Enka BalladEnkaBald192LaendlerLaendler193HawaiianHawaiian194SirtakeSirtake195DangdutDangdut1966/8 Flipper6/8 Flipp197New AgeNewAge198TarantellaTarantel199ScottishScottish200NortenoNortenoINDIA201Dep/RupakDep/Rupk202DadraDadra203BanglaBangla204BhajanBhajan205Keherwa 1Keherwa 1206Keherwa 2Keherwa 2207DholkiDholki208GhazalGhazal209AasameeAasamee	186	-	March
189French MusetteFMusette190MazurkaMazurkaWORLD191Enka BalladEnkaBald192LaendlerLaendler193HawaiianHawaiian194SirtakeSirtake195DangdutDangdut1966/8 Flipper6/8 Flipp197New AgeNewAge198TarantellaTarantel199ScottishScottish200NortenoNortenoINDIADep/Rupk201Dep/RupakDep/Rupk202DadraDadra203BanglaBangla204BhajanBhajan205Keherwa 1Keherwa 1206Keherwa 2Keherwa 2207DholkiDholki208GhazalGhazal209AasameeAasamee	187	US March	USMarch
190MazurkaMazurkaWORLD191Enka BalladEnkaBald192LaendlerLaendler193HawaiianHawaiian194SirtakeSirtake195DangdutDangdut1966/8 Flipper6/8 Flipp197New AgeNewAge198TarantellaTarantel199ScottishScottish200NortenoNortenoINDIA201Dep/RupakDep/Rupk202DadraDadra203BanglaBangla204BhajanBhajan205Keherwa 1Keherwa 1206Keherwa 2Keherwa 2207DholkiDholki208GhazalGhazal209AasameeAasamee	188	Musette	Musette
WORLD 191 Enka Ballad EnkaBald 192 Laendler Laendler 193 Hawaiian Hawaiian 194 Sirtake Sirtake 195 Dangdut Dangdut 196 6/8 Flipper 6/8Flipp 197 New Age NewAge 198 Tarantella Tarantel 199 Scottish Scottish 200 Norteno Norteno INDIA 201 Dep/Rupak Dep/Rupk 202 Dadra Dadra 203 Bangla Bangla 204 Bhajan Bhajan 205 Keherwa 1 Keherwa 1 206 Ghazal 207 Dholki Dholki 208 Ghazal 209 Aasamee Aasamee	189	French Musette	FMusette
191 Enka Ballad EnkaBald 192 Laendler Laendler 193 Hawaiian Hawaiian 194 Sirtake Sirtake 195 Dangdut Dangdut 196 6/8 Flipper 6/8Flipp 197 New Age NewAge 198 Tarantella Tarantel 199 Scottish Scottish 200 Norteno Norteno INDIA 201 Dep/Rupak Dep/Rupk 202 Dadra Dadra 203 Bangla Bangla 204 Bhajan Bhajan 205 Keherwa 1 Keherwa1 206 Ghazal 207 Dholki Dholki 208 Ghazal 209 Aasamee Assamee	190	Mazurka	Mazurka
192 Laendler Laendler 193 Hawaiian Hawaiian 194 Sirtake Sirtake 195 Dangdut Dangdut 196 6/8 Flipper 6/8 Flipp 197 New Age NewAge 198 Tarantella Tarantel 199 Scottish Scottish 200 Norteno Norteno INDIA 201 Dep/Rupak Dep/Rupk 202 Dadra Dadra 203 Bangla Bangla 204 Bhajan Bhajan 205 Keherwa 1 Keherwa 1 206 Keherwa 2 207 Dholki Dholki 208 Ghazal 209 Aasamee Assamee	WO	RLD	
193 Hawaiian Hawaiian 194 Sirtake Sirtake 195 Dangdut Dangdut 196 6/8 Flipper 6/8 Flipp 197 New Age NewAge 198 Tarantella Tarantel 199 Scottish Scottish 200 Norteno Norteno INDIA 201 Dep/Rupak Dep/Rupk 202 Dadra Dadra 203 Bangla Bangla 204 Bhajan Bhajan 205 Keherwa 1 Keherwa 1 206 Keherwa 2 207 Dholki Dholki 208 Ghazal 209 Aasamee Aasamee	191	Enka Ballad	EnkaBald
194 Sirtake Sirtake 195 Dangdut Dangdut 196 6/8 Flipper 6/8 Flipp 197 New Age NewAge 198 Tarantella Tarantel 199 Scottish Scottish 200 Norteno Norteno INDIA 201 Dep/Rupak Dep/Rupk 202 Dadra Dadra 203 Bangla Bangla 204 Bhajan Bhajan 205 Keherwa 1 Keherwa 1 206 Keherwa 2 Keherwa 2 207 Dholki Dadra Ghazal 208 Ghazal 209 Aasamee Assamee	192	Laendler	Laendler
195 Dangdut Dangdut 196 6/8 Flipper 6/8Flipp 197 New Age NewAge 198 Tarantella Tarantel 199 Scottish Scottish 200 Norteno Norteno INDIA 201 Dep/Rupak Dep/Rupk 202 Dadra Dadra 203 Bangla Bangla 204 Bhajan Bhajan 205 Keherwa 1 Keherwa 1 206 Keherwa 2 Keherwa 2 207 Dholki Dholki 208 Ghazal 209 Aasamee Asamee	193	Hawaiian	Hawaiian
196 6/8 Flipper 6/8Flipp 197 New Age NewAge 198 Tarantella Tarantel 199 Scottish Scottish 200 Norteno Norteno INDIA 201 Dep/Rupak Dep/Rupk 202 Dadra Dadra 203 Bangla Bangla 204 Bhajan Bhajan 205 Keherwa 1 Keherwa1 206 Keherwa 2 Keherwa2 207 Dholki Dholki 208 Ghazal Ghazal 209 Aasamee Aasamee	194	Sirtake	Sirtake
197 New Age NewAge 198 Tarantella Tarantel 199 Scottish Scottish 200 Norteno Norteno INDIA 201 Dep/Rupak Dep/Rupk 202 Dadra Dadra 203 Bangla Bangla 204 Bhajan Bhajan 205 Keherwa 1 Keherwa1 206 Keherwa 2 Keherwa2 207 Dholki Dholki 208 Ghazal Ghazal 209 Aasamee Aasamee	195	Dangdut	Dangdut
198 Tarantella Tarantel 199 Scottish Scottish 200 Norteno Norteno INDIA 201 Dep/Rupak Dep/Rupk 202 Dadra Dadra 203 Bangla Bangla 204 Bhajan Bhajan 205 Keherwa 1 Keherwa1 206 Keherwa 2 Keherwa2 207 Dholki Dholki 208 Ghazal Ghazal 209 Aasamee Aasamee	196	6/8 Flipper	6/8Flipp
199 Scottish Scottish 200 Norteno Norteno INDIA 201 Dep/Rupak Dep/Rupk 202 Dadra Dadra 203 Bangla Bangla 204 Bhajan Bhajan 205 Keherwa 1 Keherwa1 206 Keherwa 2 Keherwa2 207 Dholki Dholki 208 Ghazal 209 Aasamee Aasamee	197	New Age	NewAge
200NortenoNortenoINDIA201Dep/RupakDep/Rupk202DadraDadra203BanglaBangla204BhajanBhajan205Keherwa 1Keherwa1206Keherwa 2Keherwa2207DholkiDholki208GhazalGhazal209AasameeAasamee	198	Tarantella	Tarantel
INDIA 201 Dep/Rupak Dep/Rupk 202 Dadra Dadra 203 Bangla Bangla 204 Bhajan Bhajan 205 Keherwa 1 Keherwa 1 206 Keherwa 2 Keherwa 2 207 Dholki Dholki 208 Ghazal 209 Aasamee Aasamee	199	Scottish	Scottish
201 Dep/Rupak Dep/Rupk 202 Dadra Dadra 203 Bangla Bangla 204 Bhajan Bhajan 205 Keherwa 1 Keherwa1 206 Keherwa 2 Keherwa2 207 Dholki Dholki 208 Ghazal Ghazal 209 Aasamee Aasamee	200	Norteno	Norteno
201 Dep/Rupak Dep/Rupk 202 Dadra Dadra 203 Bangla Bangla 204 Bhajan Bhajan 205 Keherwa 1 Keherwa1 206 Keherwa 2 Keherwa2 207 Dholki Dholki 208 Ghazal Ghazal 209 Aasamee Aasamee	INDI	A	
203BanglaBangla204BhajanBhajan205Keherwa 1Keherwa 1206Keherwa 2Keherwa 2207DholkiDholki208GhazalGhazal209AasameeAasamee			Dep/Rupk
204BhajanBhajan205Keherwa 1Keherwa 1206Keherwa 2Keherwa 2207DholkiDholki208GhazalGhazal209AasameeAasamee	202	Dadra	Dadra
205 Keherwa 1 Keherwa 1 206 Keherwa 2 Keherwa 2 207 Dholki Dholki 208 Ghazal Ghazal 209 Aasamee Aasamee	203	Bangla	Bangla
206 Keherwa 2 Keherwa2 207 Dholki Dholki 208 Ghazal Ghazal 209 Aasamee Aasamee	204	Bhajan	Bhajan
207DholkiDholki208GhazalGhazal209AasameeAasamee	205	Keherwa 1	Keherwa1
208GhazalGhazal209AasameeAasamee	206	Keherwa 2	Keherwa2
209 Aasamee Aasamee	207	Dholki	Dholki
	208	Ghazal	Ghazal
210 Koli Pattern KoliPtn	209	Aasamee	Aasamee
	210	Koli Pattern	KoliPtn

		1
211	Lavani	Lavani
212	South Pattern 1	SouthPt1
213	South Pattern 2	SouthPt2
214	Pramad NM	PramadNM
215	Keral	Keral
216	Dhamaal	Dhamaal
217	DesiRock	DesiRock
218	Sufi	Sufi
219	Filmy Masti 1	FilmyMs1
220	Filmy Masti 2	FilmyMs2
221	In Masti 1	InMasti1
222	In Masti 2	InMasti2
223	Punjabi	Punjabi
224	Bhangra 1	Bhangra1
225	Bhangra 2	Bhangra2
226	Garba 1	Garba1
227	Garba 2	Garba2
228	Qawaali	Qawaali
229	Raja Bha	RajaBha
230	Sun Belia	SunBelia
231	Rajasthan	Raisthan
232	Goa Masti	GoaMasti
233	Congo	Congo
	ONESIA	Congo
	Dangdut Std	DnadtStd
235	•	DngdtStd
	Dangdut Koplo	DngdtKpl
236	Langgam Jawa	LngmJawa
237	Keroncongan	Kerncngn
238	Melayu	Melayu
239	Batak	Batak
240	Karo Batak	KaroBatk
241	Minang	Minang
242	Sunda	Sunda
	NAM	I=
	Bolero 1	Bolero 1
	Bolero 3	Bolero 3
	Boston	Boston
246	Cha Asia	Cha Asia
247	Cha Danca	ChaDanca
248	Cha LKhuc	ChaLKhuc
249	Dance Remix	DanceRmx
250	Disco Band	DiscoBnd
251	DJ 2	DJ 2
252	Rumba Sen	RumbaSen
253	Slow Rock 2	SlowRk 2
254	Slow Surf 2	SlowSrf2
255	Slow Surf 3	SlowSrf3
256	Tango Rumba	TangoRmb
ORII	ENTAL	
257	Baladi Live	BaladiLv
258	T-Raye2	T-Raye2
259	Maksoum Sarei	MaksmSar
260	T-ReMix All	T-RmxAll
261	4444	4444
262	Baladi Modern	BldModrn
263	Fox Mix	Fox Mix
	1	1

264	Gypsy Laff	GypsyLaf
265	Katakofti	Katakoft
266	Konga Mix	KongaMix
	<u> </u>	-
267	T-Sha3by	T-Sha3by
268	Saidi Live Mix	SaidLvMx
269	T-Slow Rock	T-SlwRck
270	Super Waltz	SuperWlz
271	T-Ayoub Dance	T-AybDnc
272	Wahda Modern	WahdMdrn
273	Zaffa Mix	ZaffaMix
274	T-Dance	T-Dance
275	Baladi	Baladi
276	Romba 1	Romba 1
277	Adani	Adani
278	Khubety 2	Khubety2
279	Dosary	Dosary
280	Bandiry	Bandiry
281	Harby	Harby
282	Ayala	Ayala
283	Basta	Basta
284	Khubety 1	Khubety1
285	Sharh 2	Sharh 2
286	Adany 2	Adany 2
287	Adany 3	Adany 3
288	Liwa	Liwa
289	Mallaya 1	Mallaya1
290	Rumba 1	Rumba 1
291	Rumba 2	Rumba 2
292	Sout 2	Sout 2
293	Zaffa Khaligi	ZafKhalg
	KEY	
294	2-4-Dugun	2-4Dugun
295	4-4-OR-1	4-4-OR-1
296	6-8-TSM	6-8-TSM
297	7-8-KRDNZ	7-8KRDNZ
298	9-8-1	9-8-1
299	9-8-TSM	9-8-TSM
300	9-0-1 3101	
300	10.9 TCM	
201	10-8-TSM	10-8-TSM
301	10-THM-1	10-8-TSM 10-THM-1
302	10-THM-1 10-THM-2	10-8-TSM 10-THM-1 10-THM-2
302 303	10-THM-1 10-THM-2 ACS-2-4	10-8-TSM 10-THM-1 10-THM-2 ACS-2-4
302 303 304	10-THM-1 10-THM-2 ACS-2-4 Ciftetelli-1	10-8-TSM 10-THM-1 10-THM-2 ACS-2-4 Ciftetl1
302 303 304 305	10-THM-1 10-THM-2 ACS-2-4 Ciftetelli-1 Duble-Vahde	10-8-TSM 10-THM-1 10-THM-2 ACS-2-4 Ciftetl1 DblVahde
302 303 304 305 306	10-THM-1 10-THM-2 ACS-2-4 Ciftetelli-1 Duble-Vahde Harmandali	10-8-TSM 10-THM-1 10-THM-2 ACS-2-4 Ciftetl1 DblVahde Harmandl
302 303 304 305 306 307	10-THM-1 10-THM-2 ACS-2-4 Ciftetelli-1 Duble-Vahde Harmandali Misket	10-8-TSM 10-THM-1 10-THM-2 ACS-2-4 Ciftetl1 DblVahde Harmandl Misket
302 303 304 305 306 307 308	10-THM-1 10-THM-2 ACS-2-4 Ciftetelli-1 Duble-Vahde Harmandali Misket Moulfo	10-8-TSM 10-THM-1 10-THM-2 ACS-2-4 Ciftetl1 DblVahde Harmandl Misket Moulfo
302 303 304 305 306 307 308 309	10-THM-1 10-THM-2 ACS-2-4 Ciftetelli-1 Duble-Vahde Harmandali Misket Moulfo Pop Halay	10-8-TSM 10-THM-1 10-THM-2 ACS-2-4 Ciftetl1 DblVahde Harmandl Misket Moulfo PopHalay
302 303 304 305 306 307 308 309 310	10-THM-1 10-THM-2 ACS-2-4 Ciftetelli-1 Duble-Vahde Harmandali Misket Moulfo Pop Halay Top Pop	10-8-TSM 10-THM-1 10-THM-2 ACS-2-4 Ciftetl1 DblVahde Harmandl Misket Moulfo PopHalay Top Pop
302 303 304 305 306 307 308 309 310 311	10-THM-1 10-THM-2 ACS-2-4 Ciftetelli-1 Duble-Vahde Harmandali Misket Moulfo Pop Halay Top Pop Turk-Pop-1	10-8-TSM 10-THM-1 10-THM-2 ACS-2-4 Ciftetl1 DblVahde Harmandl Misket Moulfo PopHalay
302 303 304 305 306 307 308 309 310	10-THM-1 10-THM-2 ACS-2-4 Ciftetelli-1 Duble-Vahde Harmandali Misket Moulfo Pop Halay Top Pop	10-8-TSM 10-THM-1 10-THM-2 ACS-2-4 Ciftetl1 DblVahde Harmandl Misket Moulfo PopHalay Top Pop
302 303 304 305 306 307 308 309 310 311	10-THM-1 10-THM-2 ACS-2-4 Ciftetelli-1 Duble-Vahde Harmandali Misket Moulfo Pop Halay Top Pop Turk-Pop-1	10-8-TSM 10-THM-1 10-THM-2 ACS-2-4 Ciftetl1 DblVahde Harmandl Misket Moulfo PopHalay Top Pop TurkPop1
302 303 304 305 306 307 308 309 310 311 312 313	10-THM-1 10-THM-2 ACS-2-4 Ciftetelli-1 Duble-Vahde Harmandali Misket Moulfo Pop Halay Top Pop Turk-Pop-1 Turku Pop Vahde-R&B Zeybek	10-8-TSM 10-THM-1 10-THM-2 ACS-2-4 Ciftetl1 DblVahde Harmandl Misket Moulfo PopHalay Top Pop TurkPop1 TurkuPop
302 303 304 305 306 307 308 309 310 311 312 313	10-THM-1 10-THM-2 ACS-2-4 Ciftetelli-1 Duble-Vahde Harmandali Misket Moulfo Pop Halay Top Pop Turk-Pop-1 Turku Pop Vahde-R&B Zeybek	10-8-TSM 10-THM-1 10-THM-2 ACS-2-4 Ciftetl1 DblVahde Harmandl Misket Moulfo PopHalay Top Pop TurkPop1 TurkuPop VahdeR&B
302 303 304 305 306 307 308 309 310 311 312 313	10-THM-1 10-THM-2 ACS-2-4 Ciftetelli-1 Duble-Vahde Harmandali Misket Moulfo Pop Halay Top Pop Turk-Pop-1 Turku Pop Vahde-R&B Zeybek	10-8-TSM 10-THM-1 10-THM-2 ACS-2-4 Ciftetl1 DblVahde Harmandl Misket Moulfo PopHalay Top Pop TurkPop1 TurkuPop VahdeR&B
302 303 304 305 306 307 308 309 310 311 312 313 314 BRA	10-THM-1 10-THM-2 ACS-2-4 Ciftetelli-1 Duble-Vahde Harmandali Misket Moulfo Pop Halay Top Pop Turk-Pop-1 Turku Pop Vahde-R&B Zeybek ZIL	10-8-TSM 10-THM-1 10-THM-2 ACS-2-4 Ciftetl1 DblVahde Harmandl Misket Moulfo PopHalay Top Pop TurkPop1 TurkuPop VahdeR&B Zeybek
302 303 304 305 306 307 308 309 310 311 312 313 314 BRA 315	10-THM-1 10-THM-2 ACS-2-4 Ciftetelli-1 Duble-Vahde Harmandali Misket Moulfo Pop Halay Top Pop Turk-Pop-1 Turku Pop Vahde-R&B Zeybek ZIL Arrastape	10-8-TSM 10-THM-1 10-THM-2 ACS-2-4 Ciftetl1 DblVahde Harmandl Misket Moulfo PopHalay Top Pop TurkPop1 TurkuPop VahdeR&B Zeybek Arrastap

Style List

318	Chamame	Chamame
319	Forro 1	Forro 1
320	Forro 2	Forro 2
321	Guarania	Guarania
322	Marchinha	Marchinh
323	Samba	Samba
324	Samba de Rua	SmbDeRua
325	Sertanejo 2	Sertanj2
326	Vanerao	Vanerao
327	Xote	Xote
PIAI	NIST	
328	Pianist 1	Pianist1
329	Pianist 2	Pianist2
330	Pianist 3	Pianist3
331	Jazz 1	Jazz1
332	Jazz 2	Jazz2
333	Jazz Pub	JazzPub
334	Piano Rock	PianoRk
335	Pop Bossa	PopBossa
336	March 1	March1
337	March 2	March2
338	Piano Beat	PianoBt
339	Piano Bar	PianoBar
340	Blues	Blues
341	Pop Waltz	PopWaltz
342	Slow Waltz	SlowWltz
343	Ballad 1	Ballad1
344	Ballad 2	Ballad2
345	6/8 Ballad	6/8Bald
346	Pop 1	Pop1
347	Pop 2	Pop2

Song List

No. English Name LCD N	
	lame
FOLK & COUNTRY	
1 Red River Valley RedRi	
2 Troika Troika	
3 Oh! Susanna! Susan	
4 Wave Of The Danube Danub	
5 Long Long Ago LongA	
6 Old Folks at Home OldFo	***
7 Jambalaya Jamba	
8 Ding! Dong! Merrily On High DingD	ong
9 Battle Hymn Of The Republic Battle	
10 The Old Gray Mare GrayN	
11 American Patrol USPat	
12 Christmas Is Coming IsCom	
13 Sippin' Cider Through A Straw SCTS	traw
14 Christmas Sound Sound	l
15 On London Bridge LdBrid	lge
GOLDEN & POP	
16 House Of The Rising Sun House	Sun
17 The Blue Bells Of Scotland BlueB	ell
18 Beautiful Dreamer Dream	ner
19 It's Been A Long, Long Time LongT	īme
20 O Sole Mio OSole	Mio
21 Der Deitcher's Dog DerDE	Oog
22 Joy To The World JoyWo	orld
23 Silent Night SltNig	ht
24 Ave Maria AveMa	aria
25 Five Hundred Miles FHMile	es
26 Happy New Year Happy	/NY
27 It's Beginning To Look A Lot Like Christmas LikeXr	mas
28 Jeanie With The Light Brown Hair LighHa	air
29 Music Box Dancer Dance	er
30 Go Tell It On The Mountain GoTell	llt
31 Entertainer Entert	ai
32 Annie Laurie Anniel	Lau
33 Rumba Romance Roma	nce
34 The Last Rose Of Summer LastRo	ose
35 The Old King Cole OldKir	ngC
JAZZ & FUSION	
36 Samba In June JunSa	ımba
37 Funk Funk	
38 Can Can.	
39 Sea Shore SeaSh	nore
40 Guitar&Saxphone Gt&Sa	ax
41 The Hip Hop's Night HipHo	pNt
42 Blue Lunch BluLui	
43 Cobweb Cobwe	eb
44 Wine Wine	
45 Jazz Old Man JzOldl	
46 Dark Eyes DarkE	yes
47 Carlos Carlos	3
48 Sad Sad	
PIANO	
PIANO Rondo 49 Lyrical Rondo Rondo 50 Rialto Ripples (Rag) Ripple	

51	Neapolitan Song	NaplSong
52	Waltzes	Waltzes
53	Turkish March	Turkish
54	Schos Doll's Dance No. 2	DanceNo2
55	Minuet In D Major	Minuet
56	Inquietude	Inquiet
57	Italian Polka	ITPolka
58	Moment Musical	Musical
59	Prelude In C-Sharp Major	PreludeC
60	The Happy Farmer	Farmer
61	The Rag-Time Dance	RagTime
62	Piano Sonata In C Major, K.330. III	SonataC
63	Mazurka	Mazurka
64	Prelude In E Major	PreludeE
65	Piano Sonata In A Major, K.331. I	SonataA
66	Waltz For Piano In G-Sharp Minor	WaltzG
67	Gavotte	Gavotte
68	L' Arabesque	Arab
69	Austria Variation	Austria
70	Schos Doll's Dance No. 7	DanceNo7
71	To A Wild Rose	WildRose
72	Gavotte I	Gavotte1
73	Waltz	Waltz
74	Minuet In G Major (BWV Anh. 116)	MinuetG
75	Innocence	Innocent
76	Tchaikovsky Waltz	Tchikvsk
77	Salut d' Amour	Amour
78	Barcarolle	Bacarole
79	Robot Doll	Robot
80	Consolation	Consola
81	2-Part Invention #13 In A Minor.B.W. Iii	InvtionA
82	Minuet In G Major (BWV Anh. 114)	BWV114
83	Barcarolle	Bacarole
84	Norwegian Dance No.2	Norway
85	Moseta Dance	Moseta
86	The Small Gathering	Gatherin
87	The Return	Return
88	The Wagtail	Wagtail
89	Bulie Dance	Bulie
90	Tender Blossom	Blossom
91	Grace	Grace
92	Cherish The Memories	Memories
93	Chopsticks	Chopstik
94	Four Little Swans	FLSwans
95	Progress	Progress
96	Eclogue	Eclogue
97	The Limpid Stream	Stream
98	Brave Cavalier	Cavalier
99	The Chatterbox	Cavallel
100	Tarantella	Taratela
100	Frankness	Frakness
101		
102	Tender Grieving The Farewell	Grieving Farewell
103	The Chase	_
		Chase
105	Habanera	Habanera

Song List

106	Prelude In C Major	Prelude
107	Piano Sonata In C Major, K.545.	K545
108	Piano Sonata op.49-2	Sonata
109	Serenade	Serenade
110	Prelude D-Dur/D major BWV936	BWV936
111	Prelude C-Dur/C major BWV924	BWV924
112	Toys Ragtime	ToysRag
113	Maple leaves Ragtime	Maple
114	Chicken pecking Ragtime	ChickRag
115	Pretty girl Ragtime	PretGirl
116	Menuett G dur 3	MenuettG
117	Perpetuum mobile	Perpetua
118	The Nightingale was singing	Nightgal
119	Gipsy Rondo	Gipsy
120	Fountain	Fountain
121	Fur Elise	FurElise
122	Prelude F-Dur/F major BWV927	BWV927
123	Prelude d-Moll/D minor BWV935	BWV935
124	Prelude e-Moll/E minor BWV938	BWV938
125	Prelude G-Dur/G major BWV936	BWV936
126	Dove	Dove
127	Knight	Knight
128	Ave Maria	AveMaria
129	Prelude G-Dur/G major BWV902a	BWV902
130	Menuett G dur 4	MenuettG
131	The two part inventions 1	Invtion1
132	The two part inventions 2	Invtion2
133	Gavotte	Gavotte

134	The angels singing	Angels
135	Minuet	Minuet
136	The entertainer	Entertai
137	Swallow	Swallow
138	Minute Waltz	MintWalt
139	Carl Czerny 599 NO79	599NO79
140	Carl Czerny 599 NO80	599NO80
141	Carl Czerny 599 NO81	599NO81
142	Carl Czerny 599 NO82	599NO82
143	Carl Czerny 599 NO83	599NO83
144	Carl Czerny 599 NO84	599NO84
145	Carl Czerny 599 NO85	599NO85
146	Carl Czerny 599 NO86	599NO86
147	Carl Czerny 599 NO87	599NO87
148	Carl Czerny 599 NO88	599NO88
149	Carl Czerny 599 NO89	599NO89
150	Carl Czerny 599 NO90	599NO90
151	Carl Czerny 599 NO91	599NO91
152	Carl Czerny 599 NO92	599NO92
153	Carl Czerny 599 NO93	599NO93
154	Carl Czerny 599 NO94	599NO94
155	Carl Czerny 599 NO95	599NO95
156	Carl Czerny 599 NO96	599NO96
157	Carl Czerny 599 NO97	599NO97
158	Carl Czerny 599 NO98	599NO98
159	Carl Czerny 599 NO99	599NO99
160	Carl Czerny 599 NO100	599NO100

Demo List

No.	English Name	LCD Name
1	Demo 1	Demo 1
2	Demo 2	Demo 2
3	Demo 3	Demo 3
4	Demo 4	Demo 4
5	Demo 5	Demo 5
6	Demo 6	Demo 6
7	Demo 7	Demo 7
8	Demo 8	Demo 8

MIDI Implementation Chart

Function		Transmitted	Recognized	Remarks
Basic	Default	1	1–16	
Channel	Changed	1–16	1–16	
	Default	×	3	
Mode	Messages	×	×	
	Altered	******	×	
Note	Note	0–127	0–127	
Number	:True voice	******	0-127	
Velocity	Note on	○ 9nH,V=1–127	○ 9nH,V=1–127	
Volocity	Note off	× (9nH,V=0)	○(9nH,V=0; 8nH,V=0−127)	
After	key's	× ×	× ×	
Touch	Ch's	×	×	
Pitch Bend		×	0	
Control	0, 32	<u> </u>	0	Bank Select
Change	1	0	0	Modulation
Change	5	×	0	Portamento Time
	6, 38	, o		Data Entry
	7		0	Volume
	10	° ×	0	
	11		0	Pan
	64	×	0	Expression
	65	0	0	Sustain Pedal
	66	×	0	Portamento ON/OFF
	67	0	0	Sostenuto Pedal
		0	0	Soft Pedal
	80	×	0	Reverb Program
	81	×	0	Chorus Program
	91	0	0	Reverb Level
	93	0	0	Chorus Level
	120	0	0	All Sound Off
	121	×	×	Reset All Controllers
	123	0	0	All Notes Off
Program		0	0	
Change	: True Number	*******	0–127	
System Exclusive		×	0	
System	:SongPosition	×	×	
Common	:Song Select	×	×	
	:Tune	×	×	
System	:Clock	0	×	
Real Time	:Commands	× *1	×	
Aux	:LOCAL ON/OFF	×	×	
Messages	:Active sense	×	0	
	:System Reset	×	×	
			-	

Notes: *1

When the accompaniment is started, an FAH message is transmitted. When the accompaniment is stopped, an FCH message is transmitted.

• Mode 1: OMNI ON, POLY

• Mode 2: OMNI ON MONO

• Mode 3: OMNI OFF, POLY

×: NO

• Mode 4: OMNI OFF, MONO

o: YES