## ASSEMBLY INSTRUCTIONS MODEL: MH 52088


## IMPORTANT NOTE:

- \* PLACE ALL WOODEN PARTS ON A CLEAN AND SMOOTH SURFACE SUCH AS A RUG OR CARPET TO AVOID THE
- PARTS FROM BEING SCRATCHED.

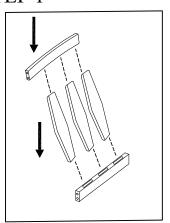
  \* BEFORE YOU BEGIN, KINDLY FOLLOW THE ASSEMBLY INSTRUCTIONS STEP BY STEP.

  \* DO NOT TIGHTEN ALL SCREWS UNTIL THE PRODUCT IS FULLY SET-UP.

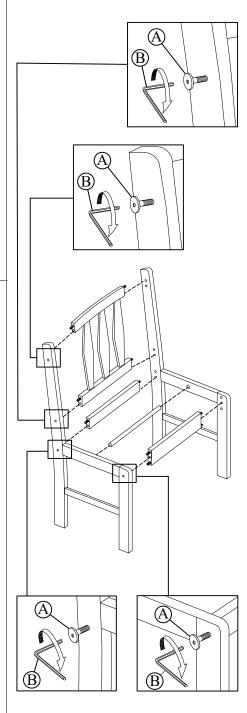
HARDWARE LIST			
NO	DESCRIPTION		QTY
Α	<i></i> €	JCBC BOLT M6 X 50mm	8
В		ALLEN KEY M4	1
С		WOOD DOWEL M8 X 30mm	10
D	Ð	CSK SCREW M4 X 32mm	4
Е		BARREL NUT M6 X 13mm	8



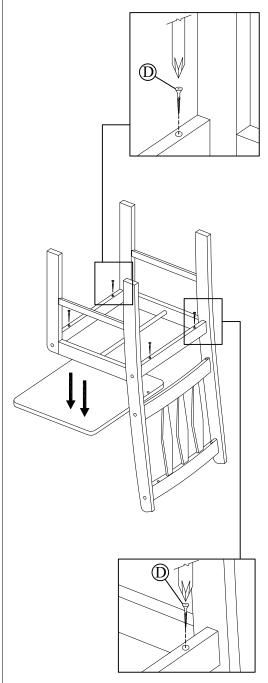
## STEP 1











## STEP 2

