

## ARS-WHT-39951

#### SPECIFICATION DATA SHEET

#### PRODUCT DETAILS

PRODUCT DETAILS							
Manufacturer :	Jaquar	Type: Wall hung WC (water closet)					
Range	Aria	Flush valves	Regular, Dual & I Flush advantages				
Colour:	White	Material:	Ceramic - Vitreous China				
Outlet	Vertical	BOM doc.NO.	JSW/01/2018/0041				

Technical Details: Internal diameter of inlet hole Ø 58 +2 -1 mm

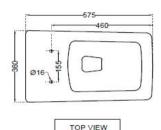
External diameter of outlet hole Ø 100 +5 -2 mm

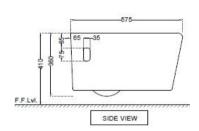
#### ARTICLE NAME: WALL HUNG WC

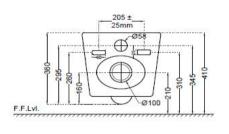




# TECHNICAL DIMENSIONS







BACK VIEW

ALL DIMENSIONS ARE IN MM. (TOLERANCE ± 5 MM)

PRODUCT DIMENSIONS				USP			
Length (mm)	Width (mm)	Height (mm)	Net weight (kg)	Box Rim design with deep sump for efficient flushing, Slim seat cover, Anti germ			
360	575	360	30.50	glaze. Best suitable for bigger Bathrooms			
ACCESSORIES PROVIDED							
UF Soft Close Slim Seat cover				ARS-WHT-39101UF			
Inlet & Outlet gasket				ZPS-WHT-GK01			
Side cap				ZPS-WHT-SC01			
ACCESSORIES RECOMMENDED							
Rag bolt				ZPS-SNS-RB01 & ZPS-MST-RB02			
Concealed cistern model no				JCS-WHT-2400S,2400FS,2400WS			





## CARE AND CLEANING GUIDELINES

- \* Vitreous china sanitary ware products are fragile in nature and need to be handled with care (to avoid personal injury) at all times during its storage, handling, installation and use thereafter.
- ★ The product is heavy and it is recommended that two persons hold it while it is being fixed.
- $\bigstar$  Carefully inspect the new product for damage before installation.
- $\bigstar$  Risk of product damage. Over tightening may cause breakage or chipping of vitreous china.
- $\bigstar$  Risk of external leakage. Do not lift or rock the bowl after placement.
- $\bigstar$  Always test your cleaning solution on an inconspicuous area on the product before applying it to the entire surface.
- ★ Do not allow cleaners to sit or soak on the product.
- ★ Use a soft, dampened sponge or cloth to clean. Never use abrasive material like a bristle brush or scouring pad.
- $\bigstar$  Wipe surfaces clean and rinse completely with water immediately after applying cleaners.
- ★ Clean Chrome, stainless steel surfaces once a week. Do not use cleaners containing chloride on chrome, stainless steel. If used, rinse the surface immediately to prevent corrosion.
- ★ Wherever chrome plating is used on the products, use only warm water to clean and then dry with a soft cloth.

## CERTIFICATION

Compliance : IS 2556.2:2004, IS 2556.1:1994 , EN 997 :2012+A1

All technical dimensions are in accordance to British standards, Bureau of Indian Standards

PACKAGING DETAIL				LODING PALLET DETAIL					
Length (mm)	Width (mm)	Height (mm)	Gross Weight(kg)	Length (mm)	Width (mm)	Height (mm)	Height (mm) No of pieces on pallet		
433	398	580	35.50	1140	1140	2285	16		
	J.	1							
Prepared By		Controlled By		Verified By		Approved By			
Designer		Quality control		Product Manager		Sanitaryware Head			
Date									
Revision/Version 1				Plotter Updated on	Month	09-Jul	Year	2018	