

Application Guide

_







QSC'S E SERIES ENTERTAINMENT SYSTEMS ARE DESIGNED FOR SOUND REINFORCEMENT IN LIVE PERFORMANCE, DANCE MUSIC AND KARAOKE APPLICATIONS. A TOTAL SYSTEM CONSISTS OF HIGH-PERFORMANCE, COST-EFFECTIVE LOUDSPEAKERS AS WELL AS POWER AMPLIFIERS AND DIGITAL MIXERS WITH OPTIMIZED SIGNAL PROCESSING PRESETS FOR THE LOUDSPEAKERS. WHILE E SERIES LOUDSPEAKERS DELIVER EXCELLENT PERFORMANCE WITH ANY HIGH-QUALITY PROFESSIONAL POWER AMPLIFIER, THE REAL MAGIC HAPPENS WHEN THEY ARE PAIRED WITH THE FINELY TUNED DIGITAL SIGNAL PROCESSING (DSP) FOUND IN QSC'S PLD AND GXD SERIES AMPLIFIER AND IN TOUCHMIX** DIGITAL MIXERS. THE SETTINGS QSC HAS DEVELOPED FOR THESE THREE PLATFORMS ALLOW FOR PERFORMANCE THAT RIVALS TODAY'S POWERED LOUDSPEAKERS. THESE SETTINGS SUPPORT A VARIETY OF APPLICATIONS INCLUDING LIVE SOUND REINFORCEMENT (WITH AND WITHOUT SUBWOOFERS), STAGE MONITORING, DANCE MUSIC AND KARAOKE.

THIS IS THE ESERIES ENTERTAINMENT SYSTEM.

SYSTEM ELEMENTS

E SERIES LOUDSPEAKERS

E10

The E10 is a compact 8 Ω two-way loudspeaker with a 10-inch, die cast frame woofer with a 2.5-inch voice coil housed in a multi-purpose enclosure that's at home in stage monitor or main PA deployment. It incorporates QSC's DMTTM (Directivity Matched Transition) design with a wide 85° coverage. When used as a stage monitor, the E10 angles up at a 55° angle, allowing it to be placed near the performer when used on a crowded stage.

- High output, professional quality sound with 300-watt continuous power rating
- E Series Entertainment System Advanced digital signal processing tunings and options using QSC GXD or PLD Series amplifiers or TouchMix™ digital mixers
- Rugged tour-grade textured paint
- Foam-lined perforated steel grill
- Suitable as both a main PA and a stage monitor
- U-style yoke and M8 rigging kit available for permanent installation
- Dual-angle pole socket



Horizontal for monitor wedge use or vertical for mains





E12

The E12 is a trapezoidal 8 Ω two-way loudspeaker using a 12-inch die cast aluminum woofer with a 3-inch voice coil. The 15 mm, 11-ply enclosure provides enough volume to deliver solid low-frequency extension down to 65 Hz, making it an excellent choice for applications in which space or budget preclude the use of a subwoofer. The DMTTM coverage angle of 85° is ideal for most medium and medium-long throw applications.

- High output, professional quality sound with a 400-watt continuous power rating
- E Series Entertainment System Advanced digital signal processing tunings and options using QSC GXD or PLD Series amplifiers or TouchMix[™] digital mixers
- Rugged tour-grade textured paint
- Foam-lined perforated steel grill
- U-style yoke and M8 rigging kit available for permanent installation
- Dual-angle pole socket

E15

The E15 is a trapezoidal 8 Ω two-way loudspeaker using a 15-inch, 500-watt, die cast aluminum frame woofer with a 3.5-inch voice coil. It is intended for use when high power and authoritative low end are needed from a full-range loudspeaker. A 2.8" compression driver attached to the 75° DMT[™] waveguide assures that even distant listeners will be well covered.

- High output, professional quality sound with 400-watt continuous power rating
- E Series Entertainment System Advanced digital signal processing tunings and options using QSC GXD or PLD Series amplifiers or TouchMix™ digital mixers
- Rugged tour-grade textured paint
- Foam-lined perforated steel grill
- U-style yoke and M8 rigging kit available for permanent installation
- Dual-angle pole socket





E18sw

The E18sw is a 4 Ω high-performance direct radiating subwoofer with a single 800-watt 18-inch aluminum frame woofer. It's designed to produce crushing low end for live performance with kick drum and bass in the PA or for high-level, high-energy dance music. A threaded M20 pole socket is provided for sub/satellite use with any of the E Series two-way models. For portable applications, it includes attachment points for four optional casters. The subwoofer's 4-ohm impedance means that a single subwoofer may be optimally powered by a less expensive amplifier.

- High output, professional quality sound with 800-watt continuous power rating
- E Series Entertainment System—Advanced digital signal processing tunings and options using QSC GXD or PLD amplifiers or TouchMix™ digital mixers
- Rugged tour-grade textured paint
- Foam-lined perforated steel grill
- Dual parallel NL4 connectors
- Includes threaded speaker pole

COMPLEMENTARY PRODUCTS

AMPLIFIERS/MIXERS



GXD Series Amplifiers

The GXD Series features two 2-channel models with built-in E Series processing settings available. Older GXD amplifiers will be able to be made current by updating their firmware through the USB port on the rear panel. The GXD Series amplifiers are ideal for applications that use only a stereo pair of loudspeakers with no subs.

PLD Series Amplifiers

With a range of 4-channel models, the PLD Series are the go-to amplifiers for systems that include subwoofers or multiple channels of loudspeakers and stage monitors.



TouchMix[™] Compact Digital Mixers

Processing presets for optimizing E Series performance are also available in QSC TouchMix™ digital mixers. Older TouchMix™ mixers can be made current by updating their firmware.



Choosing an Amplifier

At QSC, choosing an amplifier capable of delivering 2× the loudspeaker's continuous power rating is generally recommended. However, for applications in which the system is used at more moderate levels, an amplifier with less power can be perfectly acceptable. And for systems where lots of dynamic headroom is desired an amplifier with more power may be used but caution must be taken not to overpower the drivers.

Amplifier	8 Ω Power	4 Ω Power	E10 E10 300 W / 8 Ω	E12 E12 400 W / 8 Ω	E15 E15 500 W / 8 Ω	E18sw E18sw 800 W / 4 Ω
GXD4	400 W	800 W	*	*	*	*
GXD8	800 W	1200 W	**	**	**	**
PLD 4.2 (4 channels)	500 W	700 W	**	*	*	*
PLD 4.3 (4 channels)	900 W	1400 W	***	**	**	**
PLD 4.5 (4 channels)	1200 W	2000 W			***	***

- * An adequate, economical choice for moderate level uses.
- ** Good balance of cost and performance.
- *** Best for wide dynamic range and high levels, but may be slightly more power than needed.
 - Not recommended.

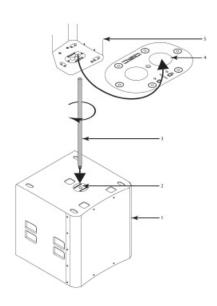
SYSTEM ACCESSORIES

KITS / MOUNTS / COVERS



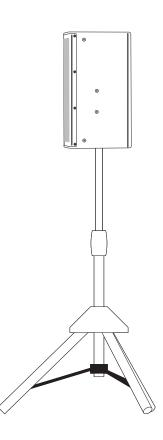
Dual-Angle Pole Socket

A loudspeaker on a stand is a common application for portable and temporary sound systems. All too often though, the loudspeaker axis points over the heads of the audience and puts acoustic energy on the back wall — something that can compromise sound quality. To solve this problem, the E10, E12 and E15 have dual pole sockets that allow the loudspeaker cabinet to sit upright on a stand or tilt downward at a 10-degree angle to better cover an audience.



Threaded Pole

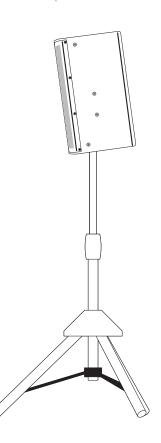
The 24-inch (610 mm) 35 mm diameter pole provided with the E18sw subwoofer threads into the M20 insert on the top of the subwoofer. The pole can support a single E10, E12, or E15 loudspeaker in either the straight or tilt-down position.



Dual-angle pole socket:

0° top; 10° bottom.

The E10, E12 and E15 all have dual-angle pole socket.



M8 Eyebolt Kit

The E Series loudspeakers have M8 threaded attachment points for suspending or flying. QSC offers a kit of six M8 \times 1.50 \times 35–38 mm forged steel shoulder eye bolts. Shackles, cables etc. are not included. Consult a licensed rigger or structural engineer for designing flown loudspeaker systems.











Yoke Mount

QSC offers a yoke mount for each model except the subwoofer, which enables the loudspeaker to be attached to a ceiling, wall or other structural surface.

The model numbers are:

- E10 Yoke
- E12 Yoke
- E15 Yoke

Subwoofer Caster Kit

For easier transport of the E18sw subwoofer, a kit of four 3-inch casters is available. The casters mount to the t-nuts that are factory installed on the rear of the subwoofer.

Accessory Covers

Custom-fit padded covers protect your investment and keep your E Series loudspeakers looking new.

The model numbers are:

- E10 Cover
- E12 Cover
- E15 Cover
- E18 Cover

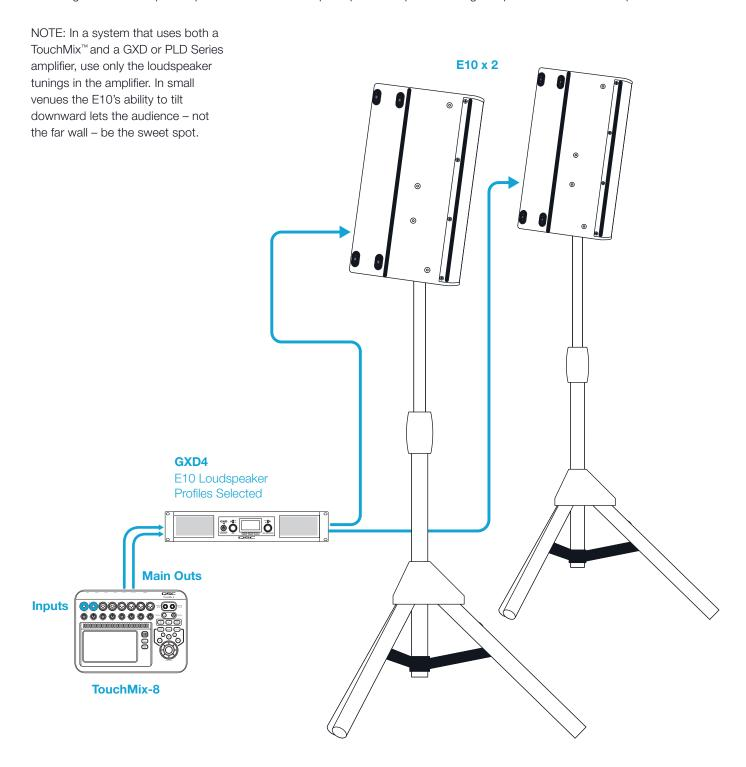
Please note that the E18 Cover is designed for use with E18sw subwoofers that have the optional Subwoofer Caster Kit installed.

APPLICATION EXAMPLES

REAL-WORLD APPLICATIONS FOR PROS

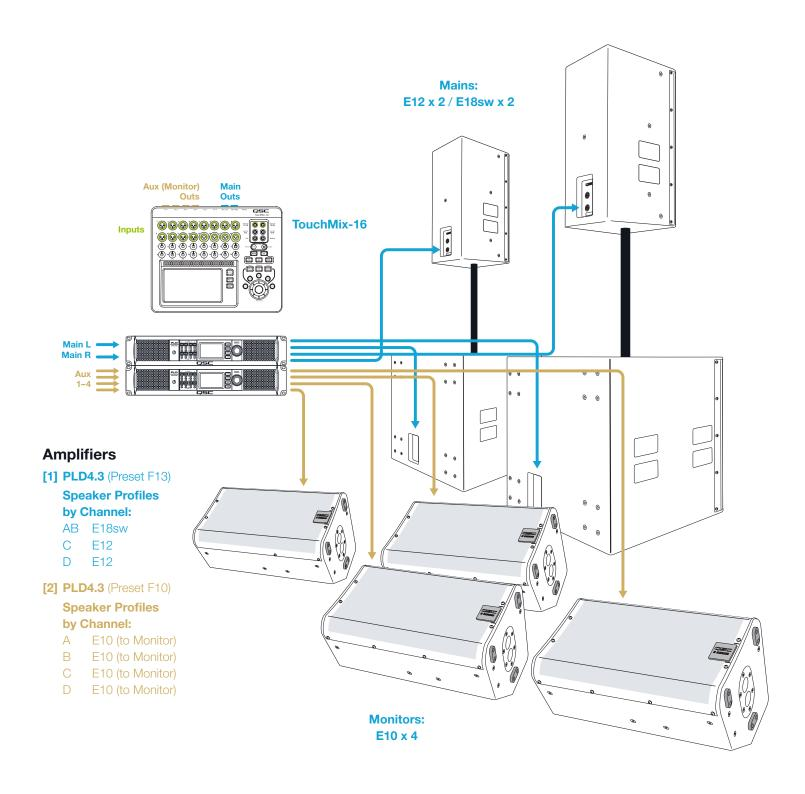
Small System for Live Performance

This small two-loudspeaker system is suitable for supporting a solo performer or a duo, or even a combo that is small enough to not require monitors, in a small club, coffeehouse, or similar-sized venue. It consists of two E10 loudspeakers on stands with power provided by a QSC GXD4 amplifier. A QSC TouchMix-8 digital mixer handles mixing and effects processing. Selecting the E10 loudspeaker profiles in the GXD4 amplifier provides optimal voicing and protection for the loudspeakers.



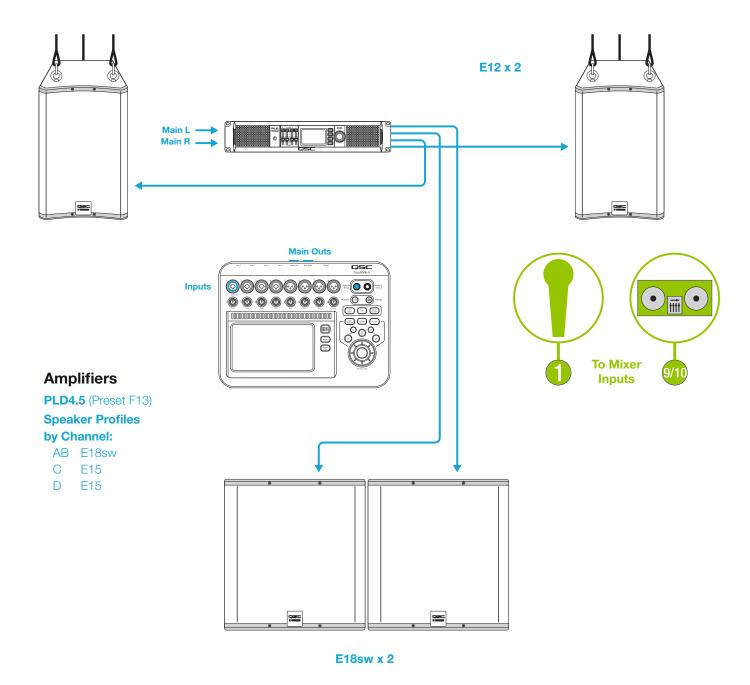
Live System for Full Band

This system employs two E18sw subs with two E12 loudspeakers on top to be the mains. Four E10 boxes serve as wedge monitors. The monitors and the mains are powered by QSC PLD4.3 power amps. One of the amps handles the four individual monitor mixes, and the other drives the two subwoofers on paralleled channels A and B and the left and right main program on channels C and D, respectively.



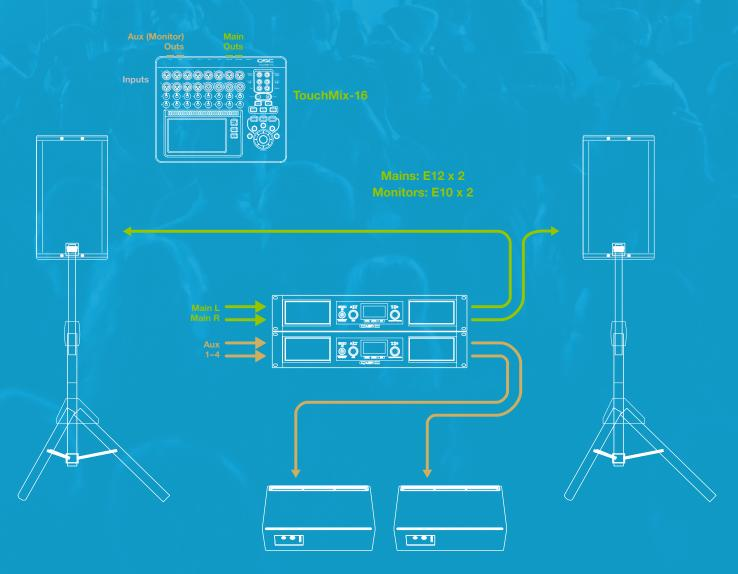
Dance Club Rig

The system covers the dance floor with two flown E15 loudspeakers and two E18sw subwoofers on the floor. A PLD4.5 amplifier using the F13 preset and the E15 and E18sw profiles selected power the system. The DJ's mixer and mic feed a QSC TouchMix-8 digital mixer which provides the Main Right and Main Left signals to the power amplifier.



Medium-Sized Live Performance System

Small band/combo gigs are a snap with two E12 boxes on stands and two E10's used as wedges. They're powered by a GXD8 amplifier on the mains and a GXD4 on the monitors, with the respective E12 and E10 profiles dialed in.



Amplifiers

[11 GXD8

Speaker Profiles

by Channels

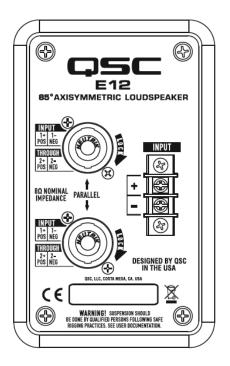
- A E12
- B E12
- [2] GXD4 (Preset F10)

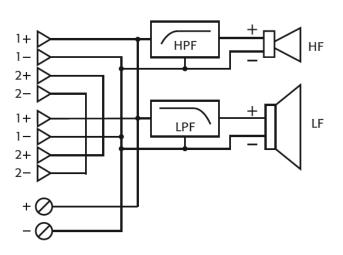
Speaker Profiles

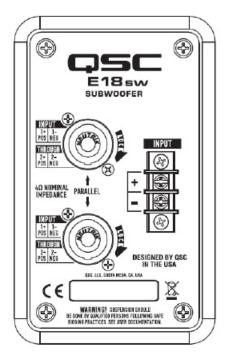
- A E10 (to Monitor
- B E10 (to Monitor

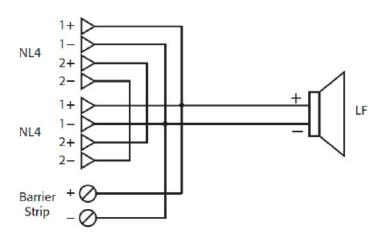
CONNECTION DIAGRAMS

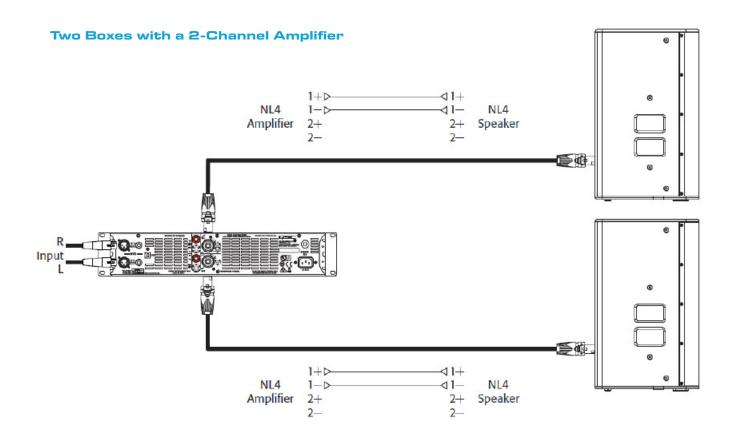
E10, E12 AND E15 INPUT PANEL

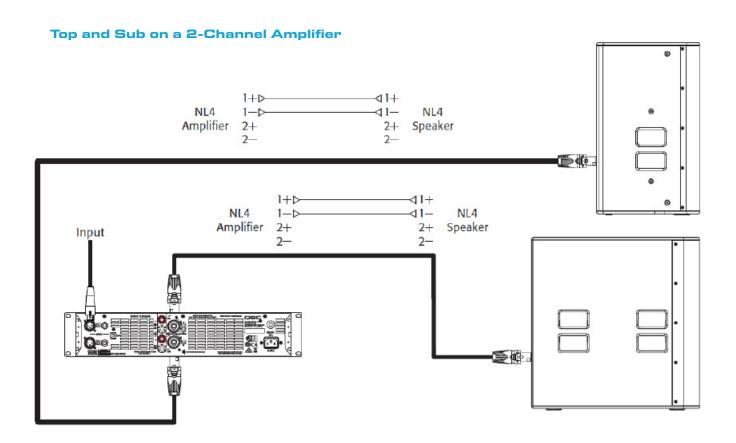


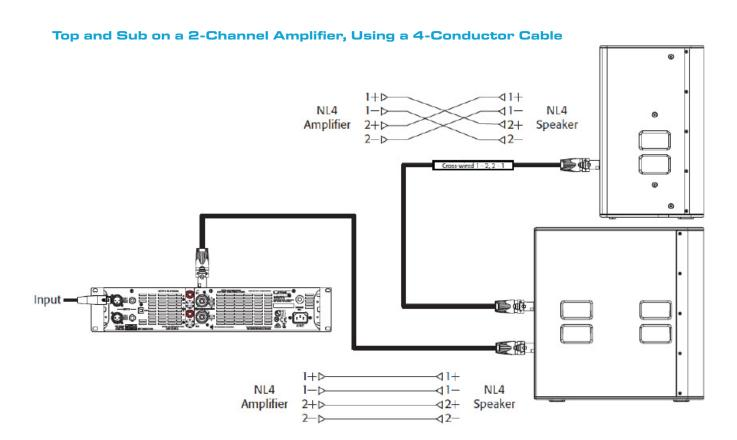




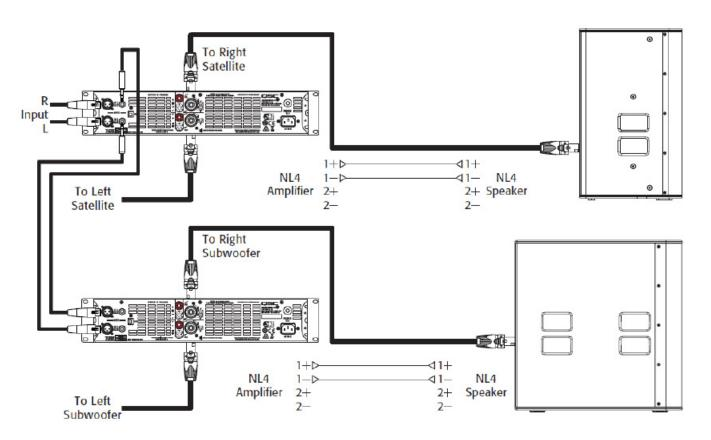




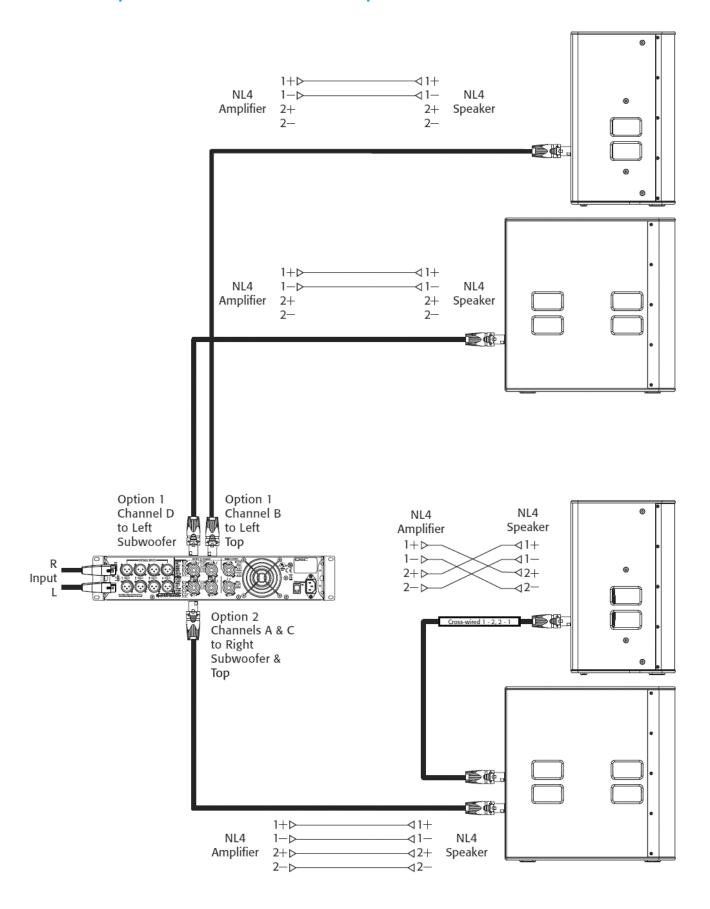




Stereo Tops and Subs on two 2-Channel Amplifiers



Stereo Tops and Subs on a 4-Channel Amplifier



SERIES SPECIFICATIONS

	E10	E12	E15
Frequency response (+0 / -6 dB)	68 Hz-20 kHz	64 Hz–20 kHz	55 Hz-20 kHz
Frequency response with QSC Intrinsic Correction™ (+0 / -6 dB)	60 Hz–20 kHz	52 Hz–20 kHz	47 Hz–20 kHz
Low frequency response (-10 dB)	50 Hz	50 Hz	43 Hz
Low frequency response with QSC Intrinsic Correction™ (-10 dB)	54 Hz	46 Hz	42 Hz
Rated noise power/voltage	300 W / 49 V rms	400 W / 57 V rms	500 W / 63 V rms
Impedance	Impedance 8 \Omega		8 Ω
Crossover	Passive 1.8 kHz	Passive 1.8 kHz	Passive 1.55 kHz
Sensitivity @ 1 m	95 dB (2.83 V rms)	96 dB (2.83 V rms)	97 dB (2.83 V rms)
Coverage	85° conical, DMT	85° conical, DMT	75° conical, DMT
Peak SPL @ 1 m	126 dB	128 dB	130 dB
LF Driver	254 mm (10 in) with 65 mm (2.5 in) voice coil	305 mm (12 in) with 76 mm (3 in) voice coil	381 mm (15 in) with 89 mm (3.5 in) voice coil
HF driver	Compression driver with 1 in exit, 45 mm (1.75 in) voice coil	Compression driver with 1 in exit, 45 mm (1.75 in) voice coil	Compression driver with 1.5 in exit, 76 mm (2.8 in) voice coil
Input connectors	Barrier strip, two NL4	Barrier strip, two NL4	Barrier strip, two NL4
Enclosure	Multi-angle plywood with black texture paint finish. One top mount handle. Perforated powder coated steel grille with foam lining.	Trapezoidal plywood with black texture paint finish. Two side mount handles. Perforated powder coated steel grille with foam lining.	Trapezoidal plywood with black texture paint finish. Two side mount handles. Perforated powder coated steel grille with foam lining.
Mounting/suspension	Six M8 suspension points. Dual-angle 35 mm pole socket.	Six M8 suspension points. Dual-angle 35 mm pole socket.	Six M8 suspension points. Dual-angle 35 mm pole socket.
Net weight	44 lb / 20 kg	51 lb / 23 kg	68 lb / 31 kg
Shipping weight	50 lb / 23 kg	57.5 lb / 26 kg	75 lb / 34 kg
Dimensions (W × H × D)	$13 \times 22 \times 13$ in $329 \times 560 \times 330$ mm	$14.2 \times 24.2 \times 14.6$ in $360 \times 616 \times 371$ mm	16.5 × 28.2 × 17.5 in 420 × 716 × 445 mm

	E18sw
Frequency response (+0 / -6 dB)	37–230 Hz
Frequency response with QSC	38–130 Hz
Intrinsic Correction™ (+0 / -6 dB)	
Low frequency response (-10 dB)	32 Hz
Rated noise power/voltage	800 W / 57 V rms
Impedance	4 Ω
Crossover	Recommend 80–120 Hz low-pass
Sensitivity @ 1 m	98 dB (2 V rms)
Peak SPL @ 1 m	133 dB
LF Driver	457 mm (18 in) with 102 mm (4 in) voice coil
Input connectors	Barrier strip, two NL4
Enclosure	Rectangular plywood with black texture paint finish.
	Four side mount handles.
	Rear panel attachment points for optional casters.
	Perforated powder coated steel grille with foam lining.
Mounting/suspension	M20 threaded pole mount socket
	24-inch (610 mm) pole included
Net weight	95 lb / 43 kg
Shipping weight	106 lb / 48 kg
Dimensions (W × H × D)	23.2 × 24.2 × 23.8 in
	$590 \times 616 \times 605 \text{ mm}$



